

Employees Attendance Analysis

Apr 22

May 22

Jun 22

91.83%

Presence %

10.00%

WFH %

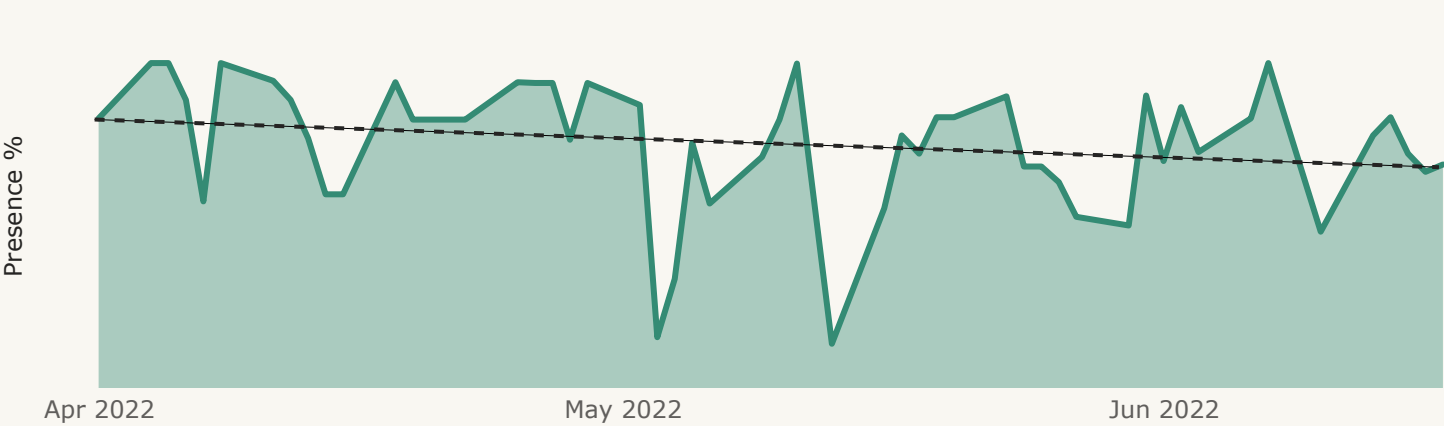
1.10%

SL %

Name	Presence %	WFH %	SL %
Zaiden Wheeler	80.00%	100.00%	0.00%
Xiomara Ruiz	92.86%	1.92%	3.57%
Will Mahoney	94.64%	3.77%	0.00%
Weston Horton	91.07%	1.96%	0.00%
Tucker Austin	94.64%	1.89%	3.57%
Trystan Ortega	72.22%	0.00%	1.85%
Tori Shannon	98.21%	0.00%	0.00%
Titus Andersen	96.43%	0.00%	2.68%
Thanos Thakur	100.00%	0.00%	0.00%
Sofia Solis	91.07%	0.00%	0.00%
Total	91.83%	10.00%	1.10%

Name	01-Apr-22	04-Apr-22	05-Apr-22
Zaiden Wheeler			
Xiomara Ruiz	P	P	P
Will Mahoney	P	P	P
Weston Horton	P	P	P
Tucker Austin	P	P	P
Trystan Ortega	P	P	P
Tori Shannon	P	P	P
Titus Andersen	P	P	P
Thanos Thakur	P	P	P
Sofia Solis	P	P	P
Total	HML	HPL	HPL

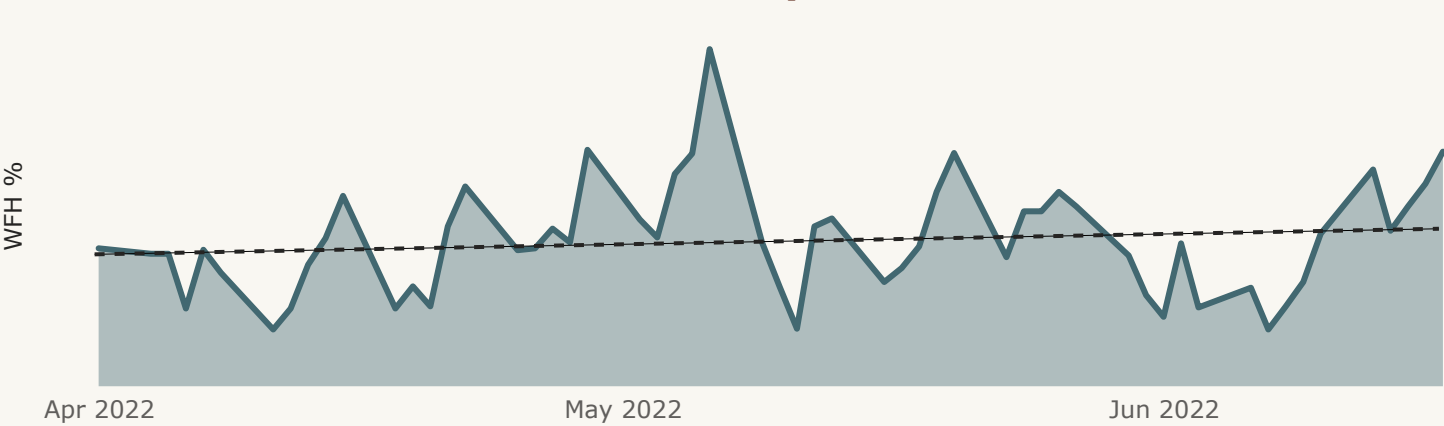
Presence % by Date



Day of Week Presence %

Day of Week	Presence %
Mon	93.21%
Tue	93.03%
Wed	92.11%
Thu	90.72%
Fri	90.19%
Total	91.83%

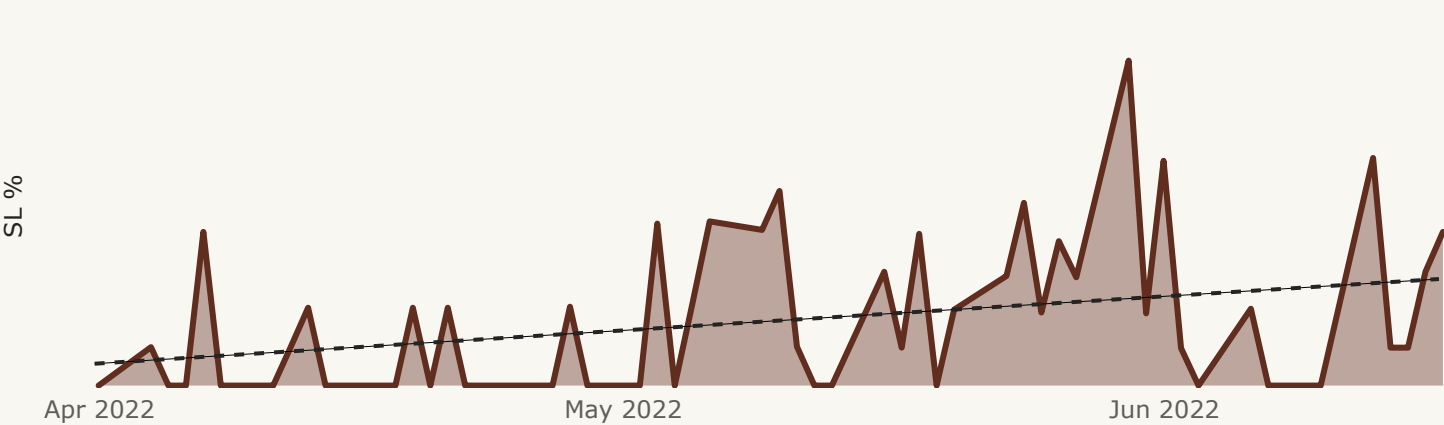
WFH % by Date



Day of Week WFH %

Day of Week	WFH %
Fri	13.01%
Thu	11.51%
Mon	8.77%
Wed	8.43%
Tue	8.11%
Total	10.00%

SL % by Date



Day of Week SL %

Day of Week	SL %
Fri	0.70%
Wed	0.93%
Thu	1.05%
Tue	1.22%
Mon	1.62%
Total	1.10%