



PT SOLUSI EKSPLORASI
REMBULAN UTAMA

This is the sample dashboard
designed for tracking
performance metrics

Year

All

State

All

Performance Tracker

5.94K

Total Transactions

441

Avg Purchase Value

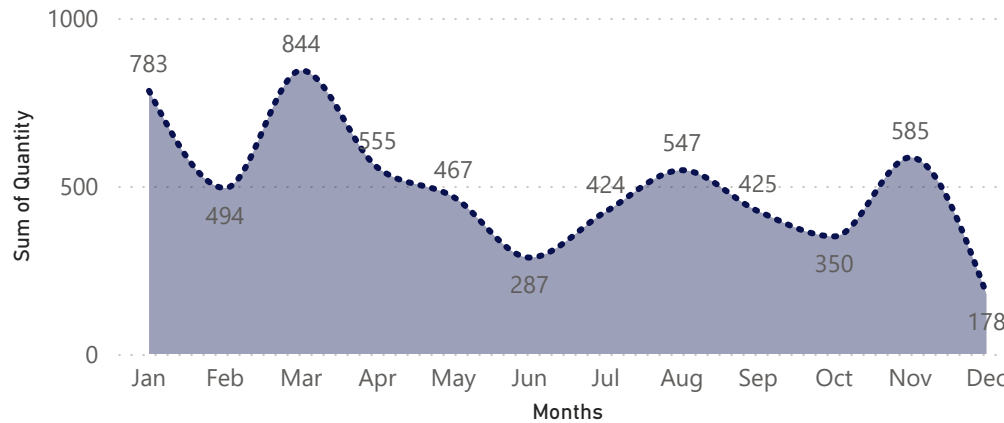
438K

Sum of Amount

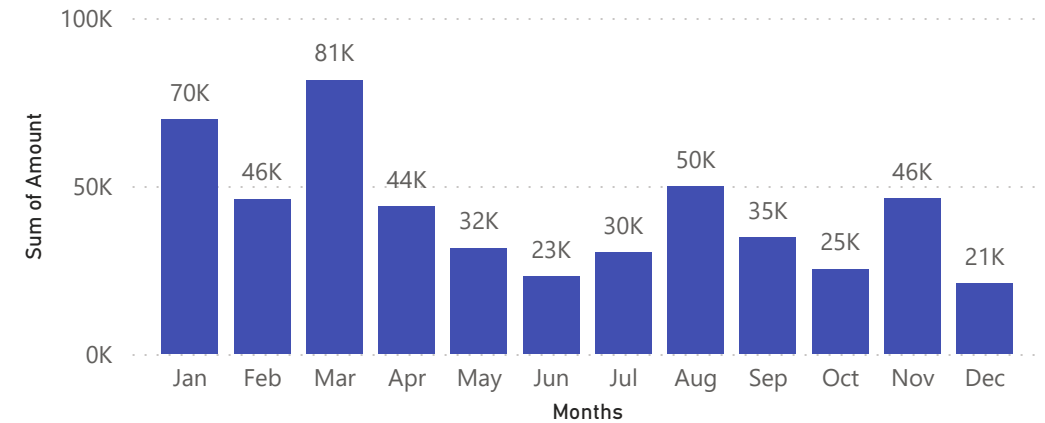
45.9%

Growth Profit 2023

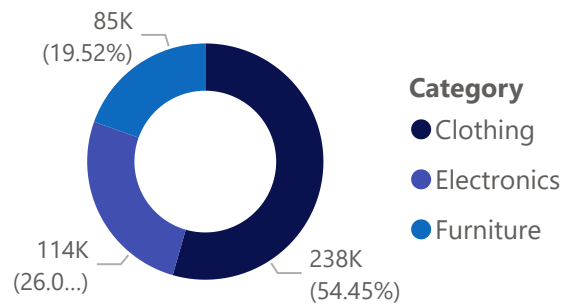
Order by Month



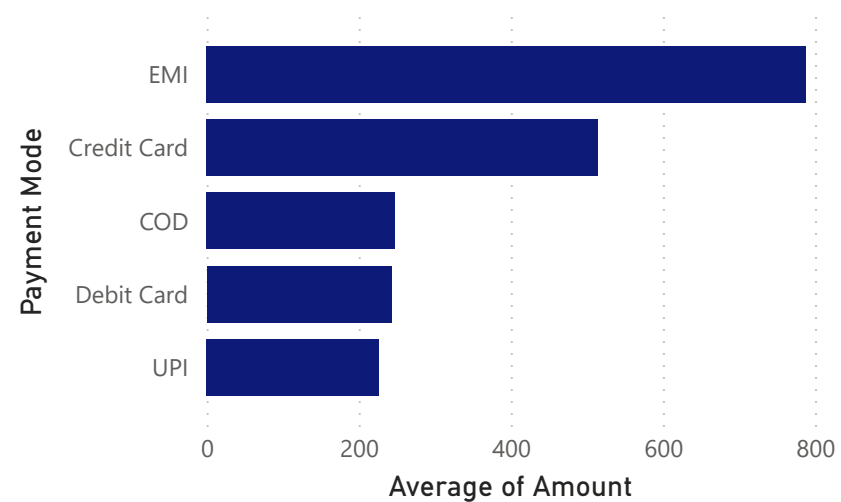
Sales by Segment



Total Amount by Category



Avg Amount by Payment Mode



Most Profitable State

State	Profit	Profit_Ratio
Madhya Pradesh	11379	0.25
Maharashtra	7426	0.16
Gujarat	6897	0.15
Punjab	4389	0.10
Tamil Nadu	3126	0.07
Bihar	2253	0.05
Uttar Pradesh	2237	0.05
Sikkim	2052	0.04
West Bengal	1608	0.04