

Overall Response Time Summary

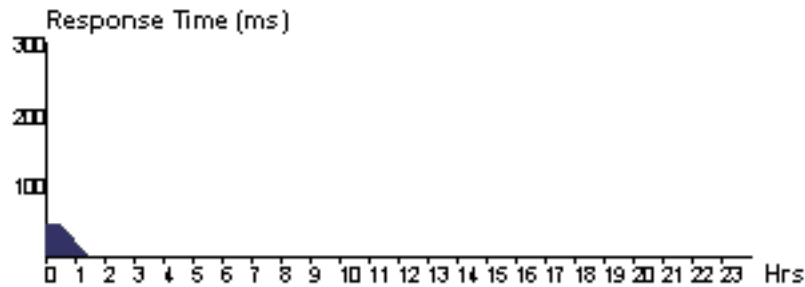
	Avg (ms)	Min (ms)	Max (ms)
Overall response time:	182.35	40.87	490.05
Data Center processing time:	0.31	0.00	0.88

Response Time by Region

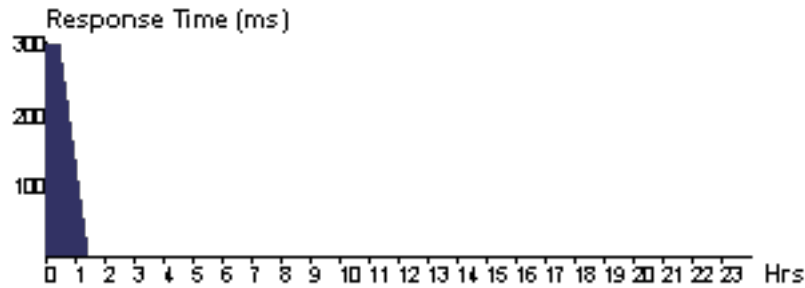
Userbase	Avg (ms)	Min (ms)	Max (ms)
UB1	49.89	40.87	58.13
UB2	302.68	241.64	490.05
UB3	200.75	169.11	244.11

User Base Hourly Response Times

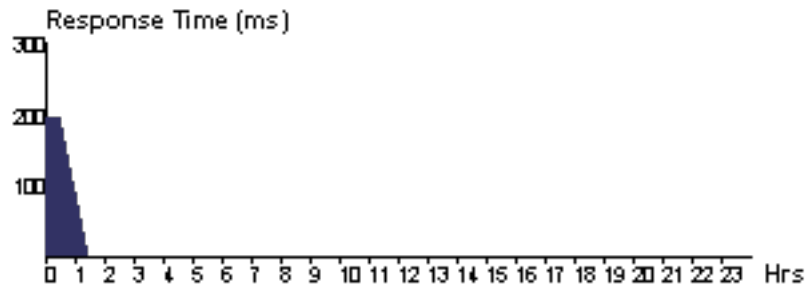
UB1



UB2



UB3



Data Center Request Servicing Times

Data Center	Avg (ms)	Min (ms)	Max (ms)
DC1	0.10	0.02	0.55
DC2	0.40	0.03	0.88
DC3	0.00	0.00	0.00

Data Center Hourly Average Processing Times

DC1

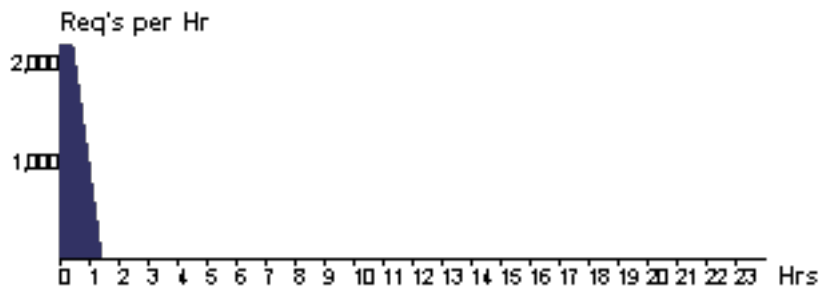
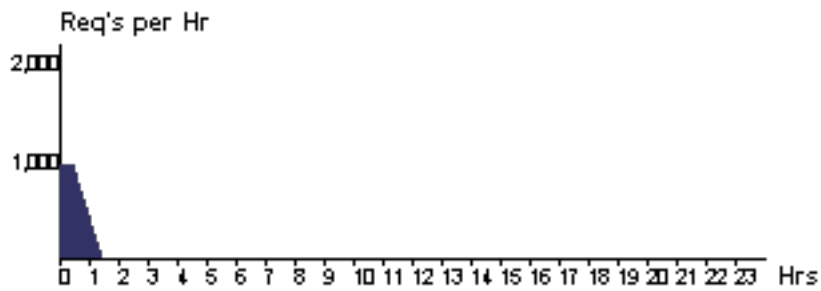
DC2

DC3

Data Center Hourly Loading

DC1

DC2



DC3

Cost

Total Virtual Machine Cost (\$):	0.23
Total Data Transfer Cost (\$):	0.03
Grand Total: (\$)	0.27

Data Center	VM Cost \$	Data Transfer Cost \$	Total \$
DC2	0.08	0.02	0.11
DC1	0.08	0.01	0.09
DC3	0.07	0.00	0.07