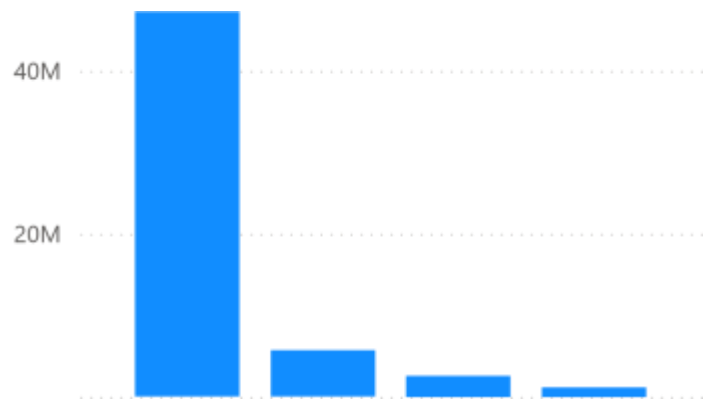


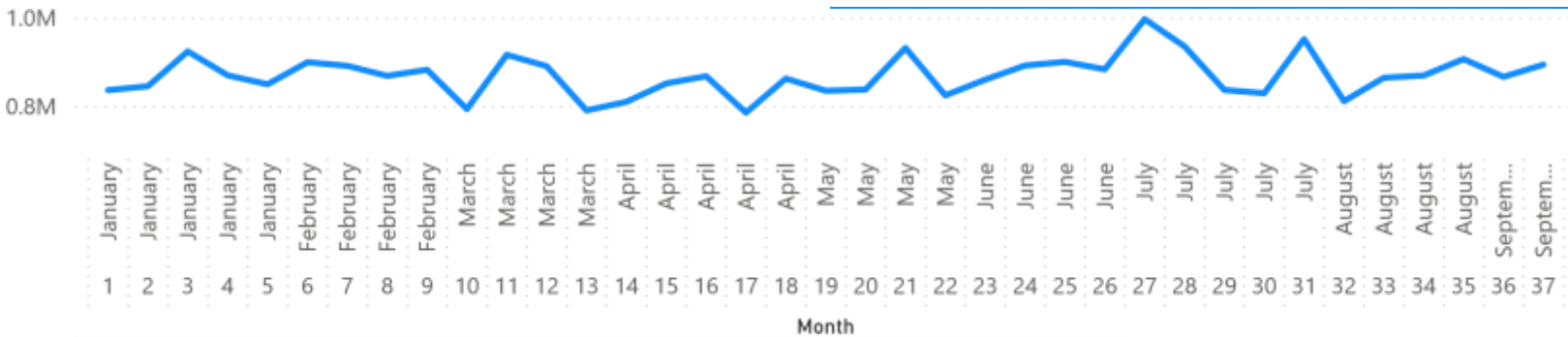
Sum of Revenue



0M
Blue
Silver
Gold
Platinum

week_num	week_num2	Previous_week_revenue	Current_week_revenue	wow_revenue
Week-53	53	9,33,134.43	12,01,600.58	29%
Week-52	52	10,70,439.10	9,33,134.43	-13%
Week-51	51	10,26,549.11	10,70,439.10	4%
Week-50	50	9,80,152.37	10,26,549.11	5%
Week-49	49	10,08,776.60	9,80,152.37	-3%
Week-48	48	10,47,120.33	10,08,776.60	-4%
Week-47	47	10,78,915.24	10,47,120.33	-3%
Week-46	46	10,94,926.59	10,78,915.24	-1%
Week-45	45	10,63,063.37	10,94,926.59	3%
Week-44	44	9,34,631.07	10,63,063.37	14%
Week-43	43	10,80,205.07	9,34,631.07	-13%
Week-42	42	9,82,974.09	10,80,205.07	10%
Week-41	41	9,94,113.68	9,82,974.09	-1%
Week-40	40	9,94,184.42	9,94,113.68	-0%
Week-39	39	11,17,637.54	9,94,184.42	-11%
Week-38	38	10,97,403.01	11,17,637.54	2%
Week-37	37	10,78,572.94	10,97,403.01	2%

Sumoftotal_tran...



Credit Card Transaction Report

Total Revenue
56.52M

Total Transaction
46M

Total Interest
8M

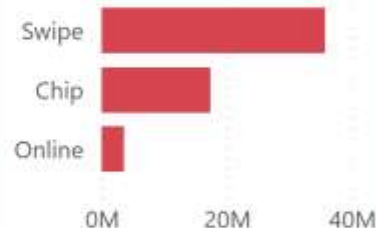
card_category	Sum of Revenue	Sum of total_trans_amt	Sum of interest_earned
Blue	4,71,88,611.62	37840749	6614173
Gold	25,33,682.16	2091362	384759
Platinum	11,35,608.05	953314	161629
Silver	56,59,108.98	4647596	821923
Total	5,65,17,010.81	45533021	7982480

Gold Silver Blue Platinum

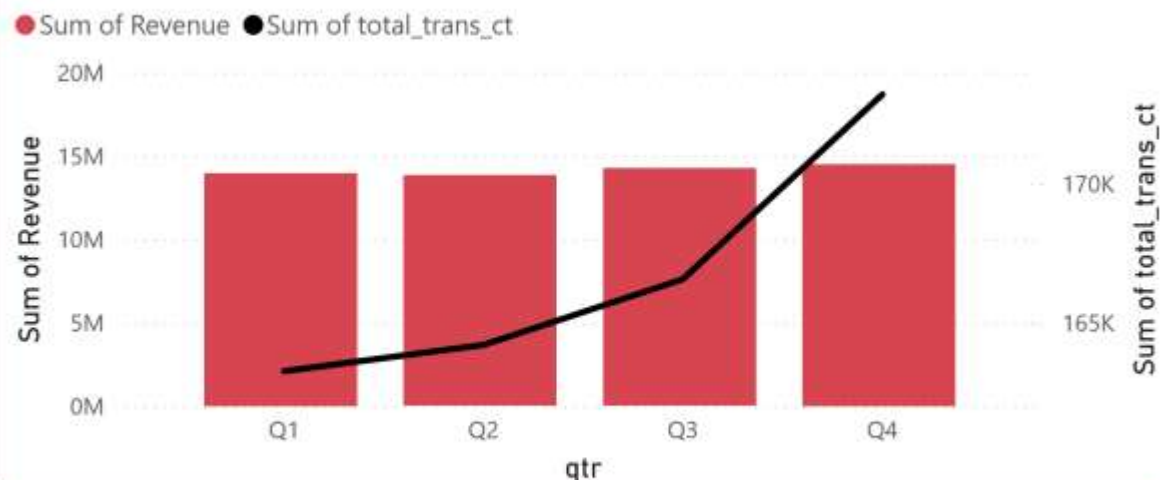
Q4 Q3 Q2 Q1

F M

Revenue by Use Of Chip



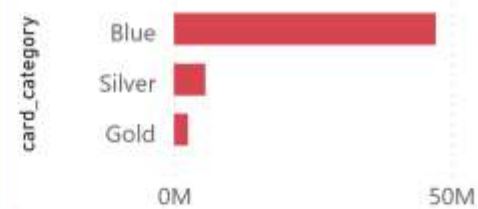
Revenue and Total Transaction Count by Quarter



Revenue by Education Level



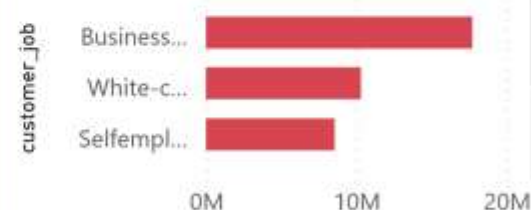
Revenue by Card Category



Revenue by Expenditure Type



Revenue by Customer Job



Credit Card Customer Report

Total Revenue
56.52M

Income
588M

Total Interest
8M

customer_job	Sum of Revenue	Sum of income	Sum of interest_earned
Blue-collar	70,40,606.42	73516911	967751
Businessman	1,76,97,472.01	190350431	2584604
Govt	83,35,533.84	90834727	1182231
Retirees	46,17,448.22	49619308	641692
Total	5,65,17,010.81	587599783	7982480

Q4	Q3	Q2	Q1
806.45M	734.04M	715.38M	710.63M

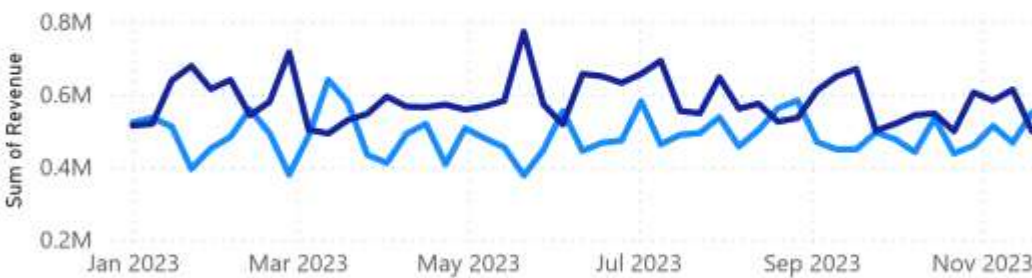
High	Med	Low
29.84M	16.12M	10.56M

M	F
20.92M	25.59M

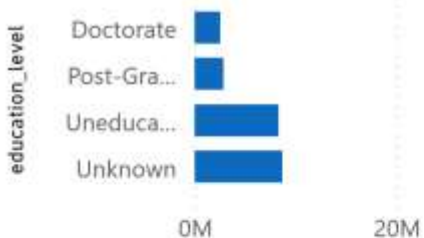
Revenue by State Code

state_cd	Revenue
TX	18.5M
NY	18.5M
CA	18.5M
FL	10.5M

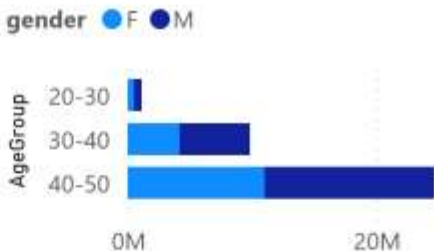
Revenue By Week



Revenue by Education Level



Revenue by Age Group and Gender



Revenue by Marital Status



Revenue by Income Group

