

Ecommerce Sales Dashboard

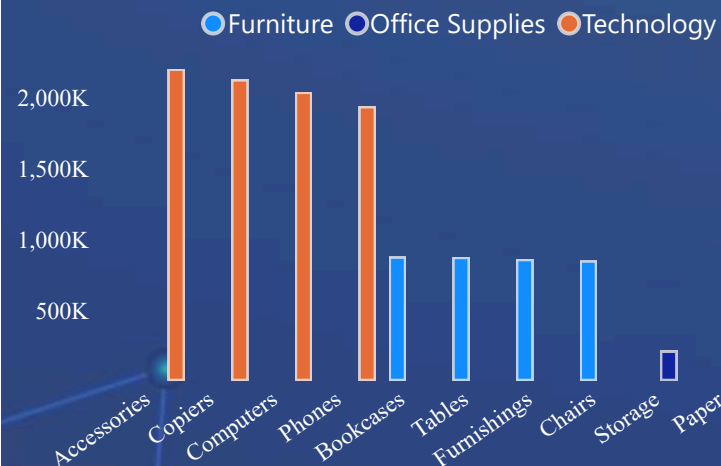
Total Sales
12,576K

Total Quantity
53K

Total Profit
1,284K

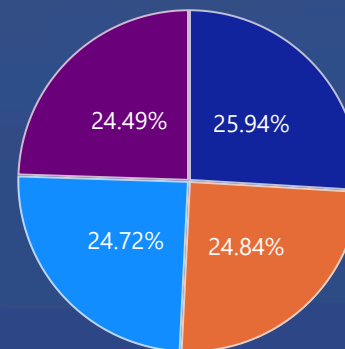
Profit Margin
10%

Sales By Category



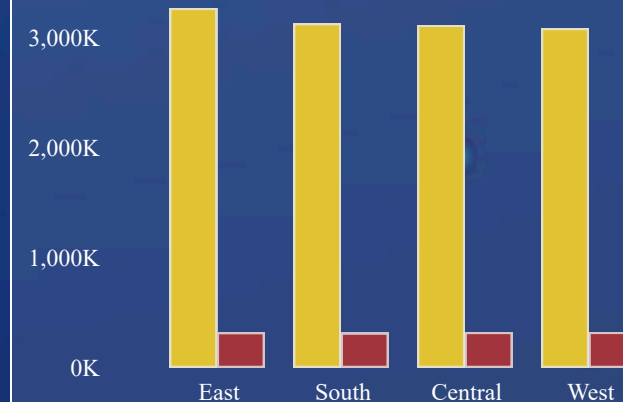
Sales by Region

Legend: East (Blue), South (Orange), Central (Red), West (Purple)

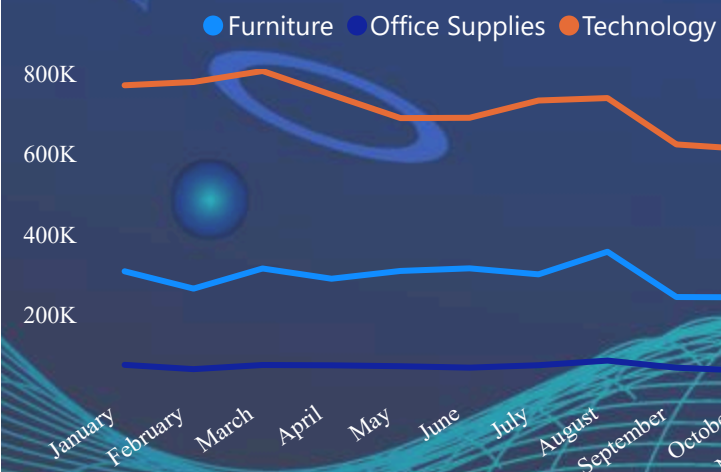


Sales & Profit by Region


Legend: Sum of Amount (Yellow), Sum of Profit (Red)



Monthly sales by Category



Sum of Amount By Payment Mode



Qtr 1

Qtr 2

Qtr 3

Qtr 4

2020

2021

2022

2023

2024

2025

Central

East

South

West