

HR ANALYTICS DASHBOARD



Total Employee
2000

Attrition
381

Attrition Rate
19.1%

Avg Age
41

Avg Salary
20.2K

Years at Company
4

States
10

State

Delhi

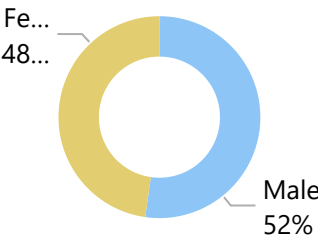
Gujarat

Haryana

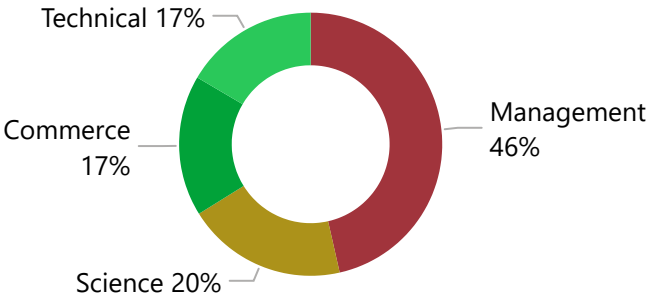
Salary_Slab

- ☐ 10001-20k
- ☐ 20001-30k
- ☐ 30001-40k
- ☐ 40001-50k
- ☐ 7k-10k

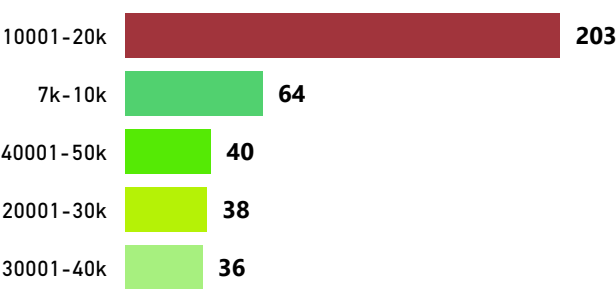
Employee By Gender




Attrition By Education



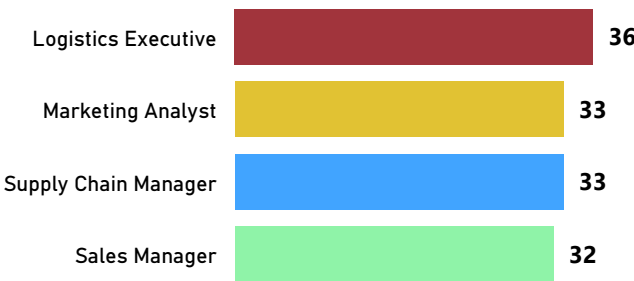
Attrition By Salary Slab



Attrition By Age

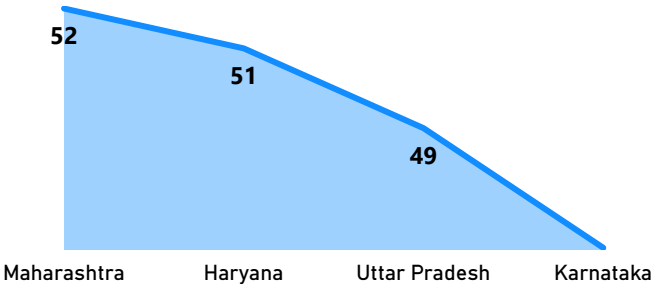


Attrition By Job Role



| Job_Role | 1 | 2 | 3 | 4 | Total |
|----------------------|-----|-----|----|----|-------|
| Accountant | 7 | 1 | 2 | 3 | 13 |
| Finance Analyst | 8 | 4 | 7 | 4 | 23 |
| HR Executive | 4 | 7 | 11 | 7 | 29 |
| HR Manager | 5 | 7 | 9 | 2 | 23 |
| Logistics Executive | 12 | 7 | 11 | 6 | 36 |
| Marketing Analyst | 12 | 8 | 8 | 5 | 33 |
| Marketing Manager | 11 | 8 | 4 | 6 | 29 |
| Plant Manager | 5 | 11 | 6 | 9 | 31 |
| Production Worker | 5 | 11 | 3 | 3 | 22 |
| Research Associate | 9 | 10 | 4 | 7 | 30 |
| Research Scientist | 5 | 8 | 4 | 6 | 23 |
| Sales Executive | 4 | 6 | 8 | 6 | 24 |
| Sales Manager | 11 | 6 | 6 | 9 | 32 |
| Supply Chain Manager | 12 | 9 | 9 | 3 | 33 |
| Total | 110 | 103 | 92 | 76 | 381 |

Attrition By States



Attrition By Years At Company

