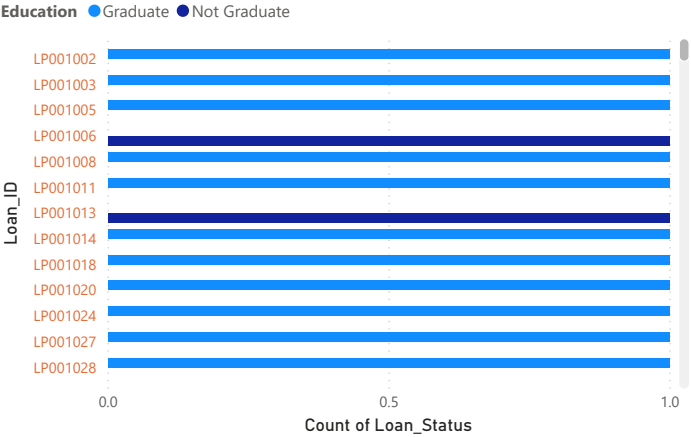
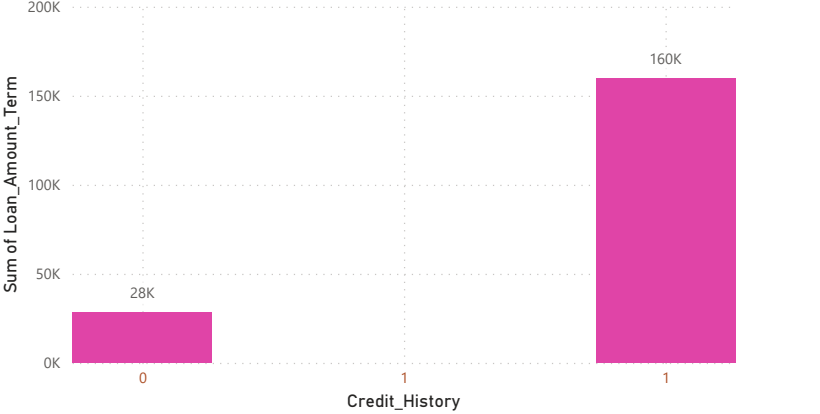


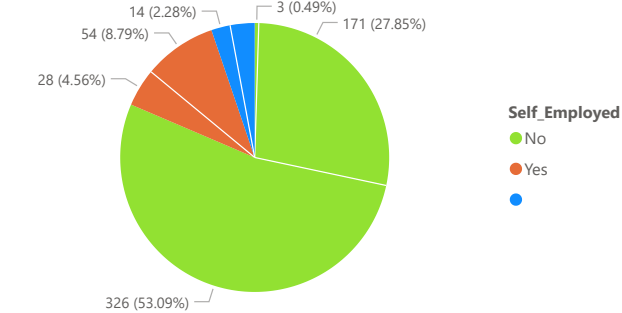
Count of Loan\_Status by Loan\_ID and Education



Sum of Loan\_Amount\_Term by Credit\_History



Count of Education by Self\_Employed and Married



Sum of ApplicantIncome	Sum of CoapplicantIncome	Sum of Credit_History	Sum of Dependents	Education	Gender
23803	0.00	1	3	Graduate	
51763	0.00	1	3	Graduate	
674	5,296.00	1	0	Graduate	
2473	1,843.00	1	0	Graduate	
9833	1,833.00	1	1	Graduate	
16692	0.00	1	0	Graduate	
3583	0.00	1	0	Graduate	
4750	0.00	1	0	Graduate	
9357	0.00	1	3	Graduate	
3750	2,083.00	1	2	Graduate	Female
3667	1,459.00	1	0	Graduate	Female
3410	0.00	1	0	Graduate	Female
4000	2,275.00	1	0	Graduate	Female
3317724	9,95,444.92	475	457		