

Fintech Banking Application

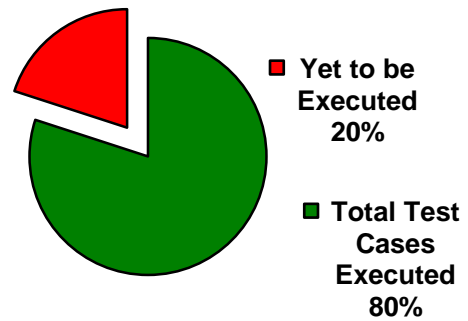
Testing Report

1 TESTING STATISTICS

Test Case Execution

Total Test Cases	10
Total Test Cases Executed	2

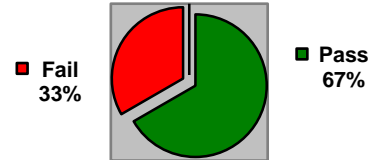
Test Case Execution



Test Case Execution

Total Test Cases Executed	10
Pass	6
Fail	3

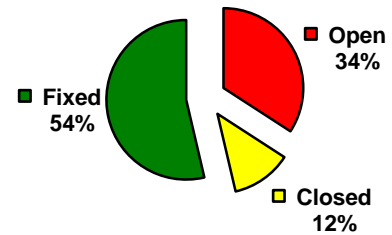
Test Cases Results



Fault Summary

Report Summary		
	Total	%
Open	2	20.00%
Closed	5	50.00%
Fixed	3	30.00%
Total	10	100.00%

Fault Status



Matrix for Open Faults Severity and Type

	Open							
	Business		Functional		Look & Feel		Grand Total	
	Total	%	Total	%	Total	%	Total	%
Fatal	8	80.00%	1	10.00%	0	0.00%	9	90.00%
Major	2	20.00%	9	90.00%	0	0.00%	0	0.00%
Minor	0	0.00%	0	0.00%	1	100.00%	1	10.00%
Total	10	100.00%	10	100.00%	1	100.00%	10	100.00%

Testing Analysis

Summary

Strengths

Improvement Opportunities

Best Practices