

# Credit Card Transaction Report

55M

Total\_Revenue

45M

Total\_Transaction

8M

Total\_intrest

656K

Transaction\_cou...

Q4

Q3

Q2

Q1

Silver

Blue

Gold

Platinum

Week

All

F

M

Med

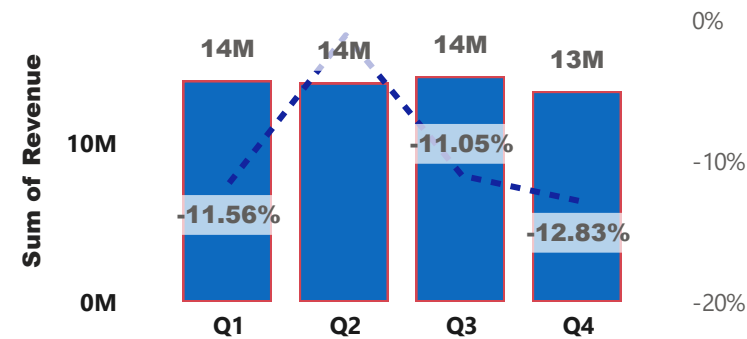
Low

High

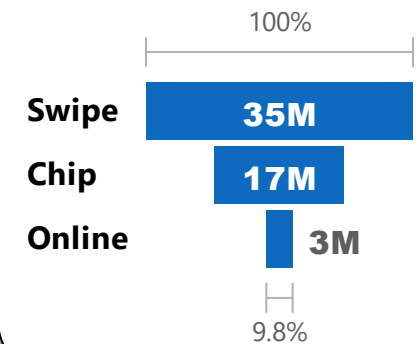
Card_Category	Sum of Revenue	Sum of Total_Trans_Amt	Sum of Interest_Earned
Blue	46139398	36957875	6495888
Gold	2454072	2024078	373784
Platinum	1135608	953314	161629
Silver	5586332	4586746	812081
Total	55315410	44522013	7843382

## QTR Revenue and Total\_Trans\_

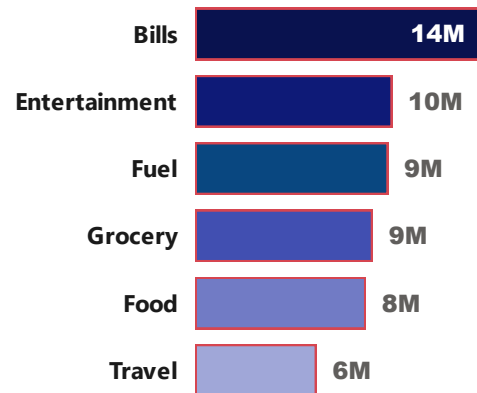
Sum of Revenue WOW\_Revenue



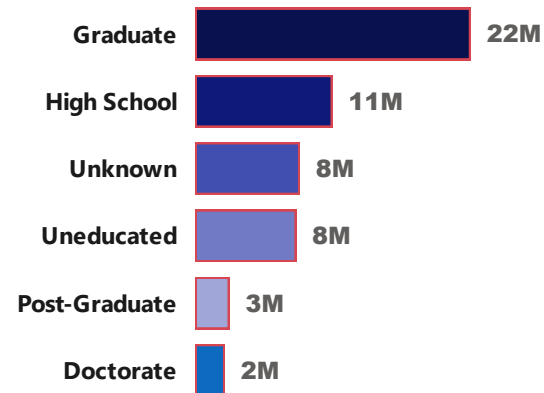
## Revenue by Card




## Revenue by Exp Type



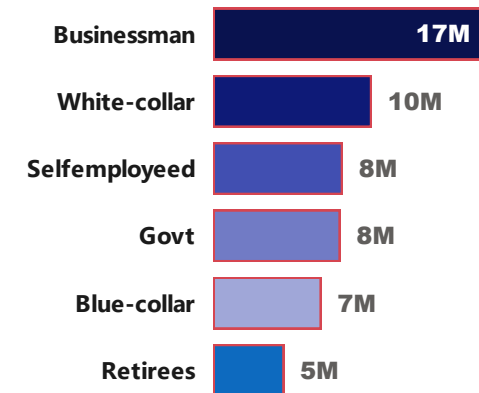
## Revenue by Education



## Revenue by Card Type



## Revenue by Customer\_Job



# Credit Card Customer Report

55M

Total\_Revenue

45M

Total\_Transaction

576M

Total\_Income

3.19

C\_S\_S\_Score

Q4

Q3

Q2

Q1

Silver

Blue

Gold

Platinum

Week

All

Swipe

Online

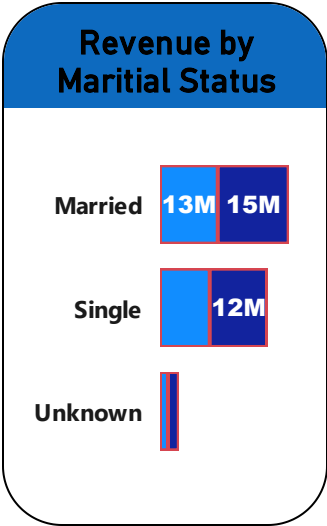
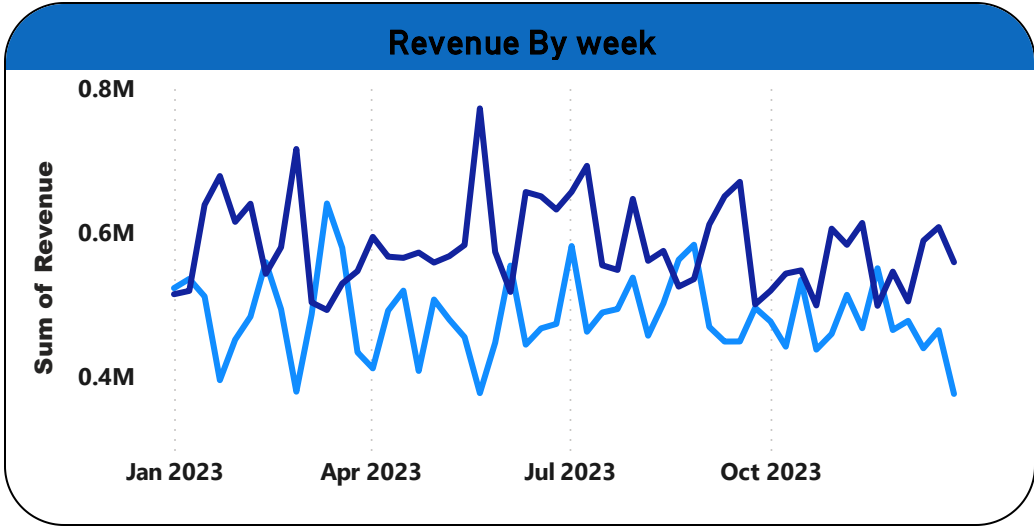
Chip

M

30M

F

25M



Customer_Job	Sum of Revenue	Sum of Interest_Earned	Sum of Income
Blue-collar	6904279	952801	72262158
Businessman	17387832	2539390	186959919
Govt	8111701	1160016	88773989
Retirees	4535184	630359	48675030
Total	55315410	7843382	575914439

