

HR ANALYTICS DASHBORAD

Human Resources

Research &
Development

Sales

Count of Employee

1413

Attrition

229

Attrition Rate

16%

Avg. Age

37

Avg. Salary

6.5K

Avg. Year

7

Attrition by Gender

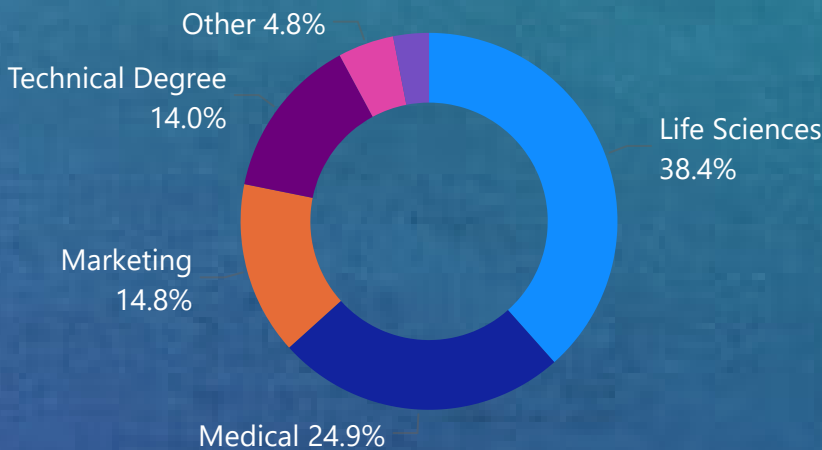
Male

136

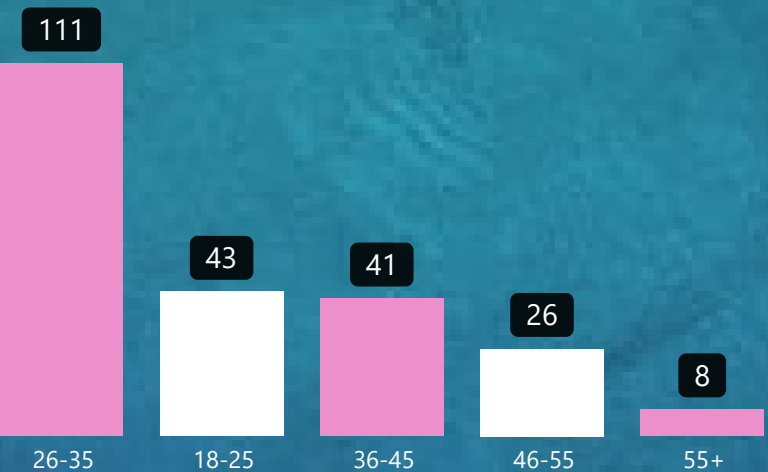
Female

76

Attrition by Education



Attrition by Age

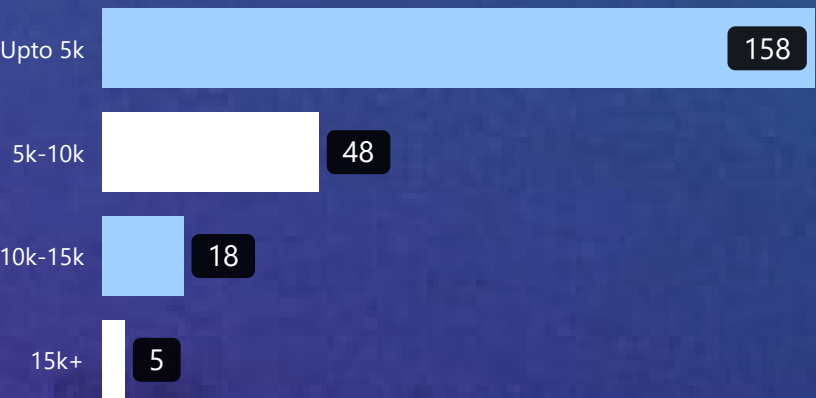


JobRole

Healthcare Representative
Human Resources
Laboratory Technician
Manager
Manufacturing Director
Research Director
Research Scientist
Sales Executive
Sales Representative
Total

	1	2	3	4	Total
Healthcare Representative	2	2	1	4	9
Human Resources	5	2	3	2	12
Laboratory Technician	18	8	21	13	60
Manager	1	2	1	1	5
Manufacturing Director	2	2	3	2	9
Research Director	0	1	1	0	2
Research Scientist	11	10	14	9	44
Sales Executive	16	9	18	12	55
Sales Representative	7	10	9	7	33
Total	62	46	71	50	229

Attrition by Salary Slab



Attrition by Year's at Company



Attrition by Job Role

