

# Superstore Profit Report

## State

- ☒ Select all
- ☒ (Blank)
- ☒ Alabama
- ☒ Arizona
- ☒ Arkansas
- ☒ California
- ☒ Colorado
- ☒ Connecticut
- ☒ Delaware
- ☒ District of Columbia
- ☒ Florida
- ☒ Georgia
- ☒ Idaho
- ☒ Illinois
- ☒ Indiana
- ☒ Iowa
- ☒ Kansas
- ☒ Kentucky
- ☒ Louisiana
- ☒ Maine
- ☒ Maryland
- ☒ Massachusetts
- ☒ Michigan

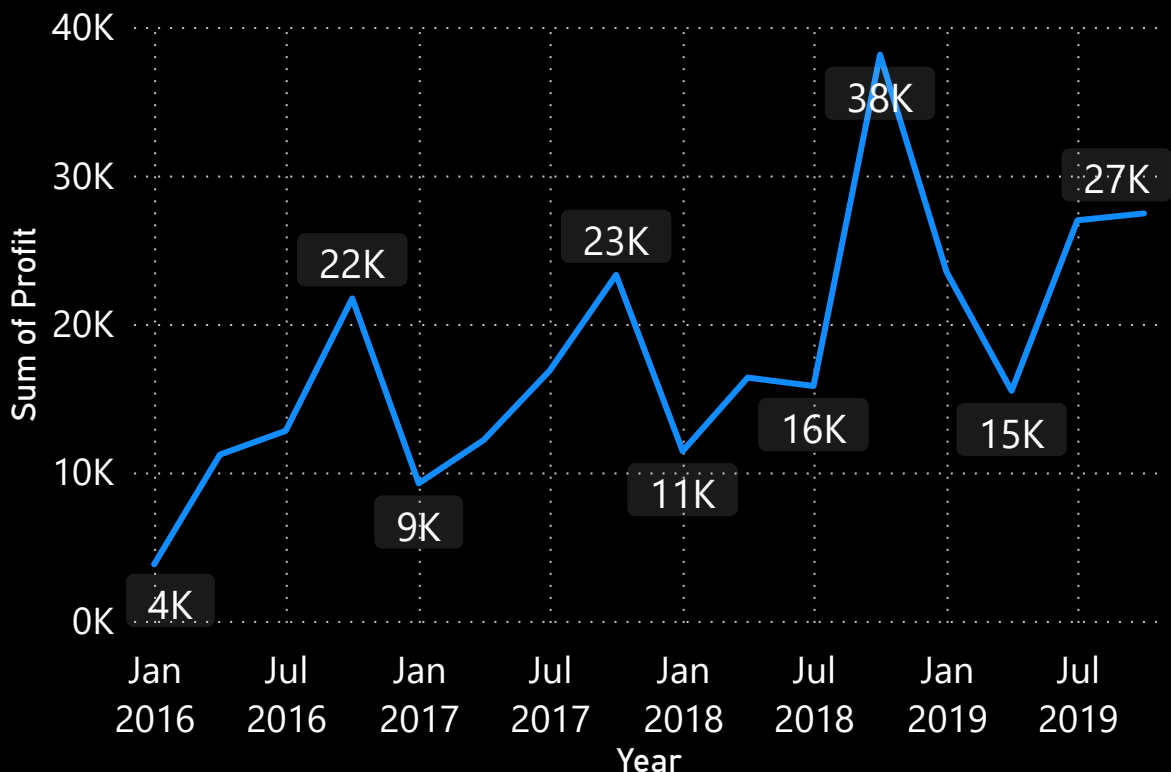
2.30M  
Sum of Sales

38K  
Sum of Quantity

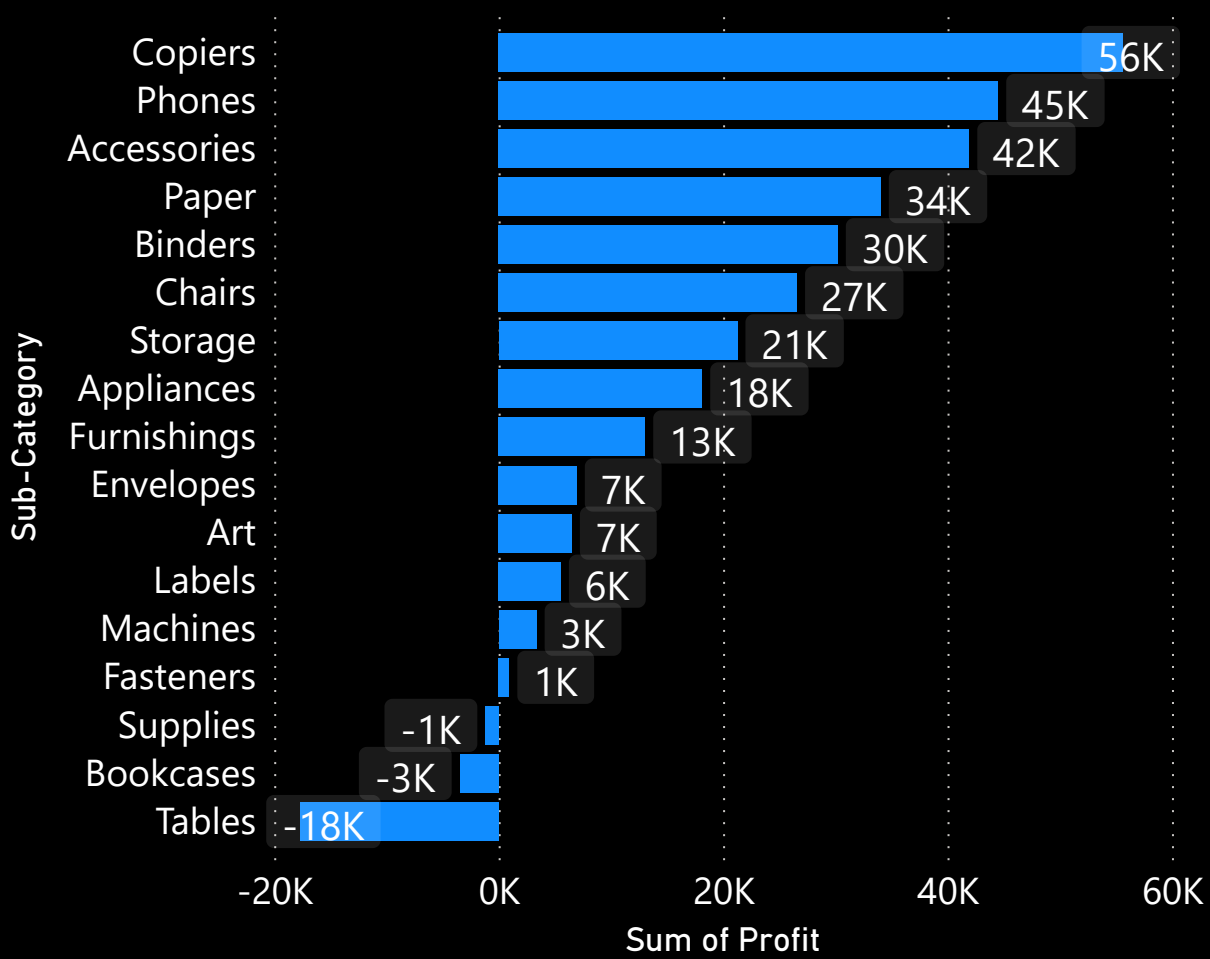
286.40K  
Sum of Profit

| Sub-Category | Central   | East      | NorthEAST | South     | SouthWEST | West       | Total      |
|--------------|-----------|-----------|-----------|-----------|-----------|------------|------------|
| Accessories  | 7,251.63  | 11,195.86 |           | 7,004.54  |           | 16,484.60  | 41,936.64  |
| Appliances   | -2,514.76 | 8,391.41  |           | 4,123.94  | -123.86   | 8,261.27   | 18,138.01  |
| Art          | 1,195.16  | 1,899.94  |           | 1,058.59  | 2.48      | 2,371.61   | 6,527.79   |
| Binders      | -1,039.82 | 11,267.93 |           | 3,900.66  | 128.78    | 15,964.21  | 30,221.76  |
| Bookcases    | -1,997.90 | -1,167.63 | 41.91     | 1,297.58  |           | -1,646.51  | -3,472.56  |
| Chairs       | 6,592.72  | 9,357.77  | 219.58    | 6,392.51  |           | 4,027.58   | 26,590.17  |
| Copiers      | 15,608.84 | 17,022.84 |           | 3,658.91  |           | 19,327.24  | 55,617.82  |
| Envelopes    | 1,777.53  | 1,812.41  |           | 1,465.48  |           | 1,908.76   | 6,964.18   |
| Fasteners    | 236.62    | 263.99    |           | 173.72    |           | 275.19     | 949.52     |
| Furnishings  | -3,906.22 | 5,881.41  | 14.17     | 3,442.68  |           | 7,627.10   | 13,059.14  |
| Labels       | 1,073.08  | 1,129.28  | 6.87      | 1,040.77  |           | 2,296.25   | 5,546.25   |
| Machines     | -1,486.07 | 6,928.64  |           | -1,438.89 |           | -618.93    | 3,384.76   |
| Paper        | 6,971.90  | 9,015.37  |           | 5,941.62  | 5.44      | 12,119.24  | 34,053.57  |
| Phones       | 12,323.03 | 12,314.69 |           | 10,767.28 | 16.01     | 9,094.73   | 44,515.73  |
| Storage      | 1,956.52  | 8,389.37  | 2.52      | 2,271.78  | 23.31     | 8,635.33   | 21,278.83  |
| Supplies     | -661.89   | -1,155.14 |           | 1.88      |           | 626.05     | -1,189.10  |
| Total        | 39,820.72 | 91,522.78 | -97.98    | 46,863.01 | 52.16     | 108,236.33 | 286,397.02 |

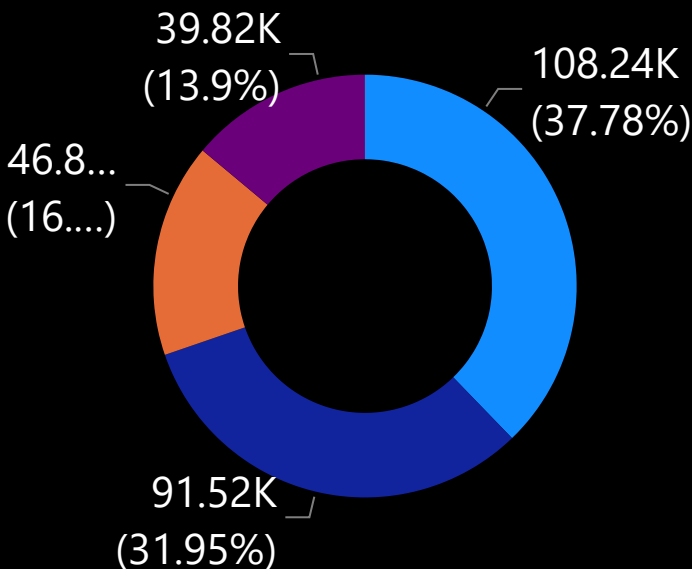
## Profit by Year and Quarter



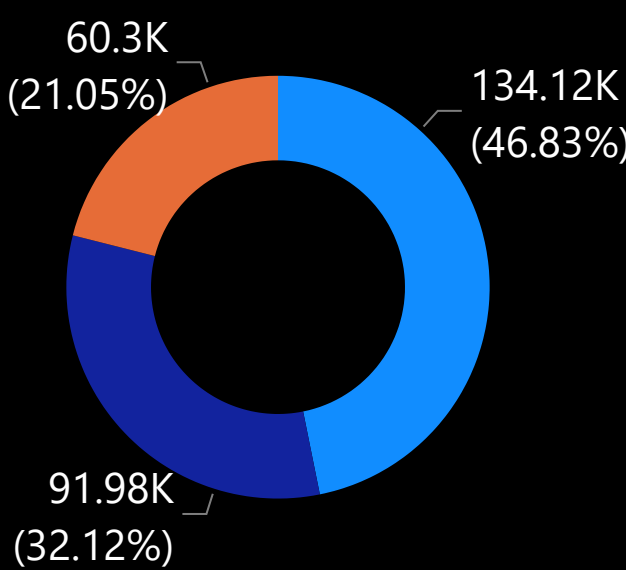
## Profit by Sub-Category



## Profit By Category



## Profit By Category



## Profit By Category

