

Menu Bar file location:
Desktop > Desktop Menu Bar > Desktop Menu Bar.

Please reference size and weight of this file for menu bars.
Visually this should be similar to the look of the *Menu Bar* at josephdirand.com.

Side and top borders are equal. They should be visually similar to what's shown here @ 72 px. I'd like to confirm the sizes after seeing them on the website. The bottom space is larger, shown here @ 108 px.

Shown at 18 px to the left of the *Menu Bar* and 18 px above the *Menu Bar*.

72 px



108 px

Logo file location:
Desktop > Desktop Logo > Desktop Logo

The background image on the **Home Page** is a slideshow. Images fade in and out slowly. Please reference the transition speed on the PPAPC.com homepage.

Logo and *Menu Bar* remain constant as the background slideshow images fade in and out.

Homepage Slideshow Images file location:
Desktop > Homepage Slideshow Images > HSI01, HSI02, HSI03.... etc.

Opens garybennettarchitecture Instagram page in a *separate window*. Both *IG Logo* and copyright information are shown in Helvetica Neue LT Com - 55 Roman - 9 pt font. The color of the font and *IG Logo* is:

R 165
G 163
B 163

C 38%
M 31%
Y 31%
K 0%

Instagram Logo file location:
Desktop > Instagram Logo > Instagram Logo

Menu Bar

This will be the same location for the *Menu Options* on every page where the *Menu Bar* is opened.

Align the left side of the *Menu Options* with the left edge of the *Menu Bar*.



Menu Options

Menu Options appear in this location when the *Menu Bar* is pressed. The options disappear when the *Menu Bar* is pressed again.

When the *Menu Bar* is pressed and the *Menu Options* appear, the options should quickly fade onto the screen. When the *Menu Bar* is clicked again the *Menu Options* should quickly fade off the screen. Please reference the fade speed of the *Menu Options* at josephdirand.com for the fade speed only.

The Instagram link opens the IG account garybennettarchitecture in a *separate window*.

Menu Options are shown here in Helvetica Neue LT Com - 65 Medium - 15 pt - white font with a 20 pt vertical spacing. I'll want a quick test to confirm that they read clearly and that the spaces is adequate to click the links individually.


Menu Bar

C 62%
M 56%
Y 55%
K 30%

R 89
G 86
B 86

Borders are the same as those on the **Home Page**.

Font is Helvetica Neue LT Com - 55 Roman -
15 pt - white font.



Gary Bennett Architecture
93 Underhill Avenue, Suite 5A
Brooklyn, NY 11238
Office: 347.234.2324
Mobile: 609.334.2801
info@garybennettarchitecture.com
Find us on Instagram at garybennettarchitecture

Website by
© 2020 Gary Bennett Architecture PLLC - All Rights Reserved

This space is available for the web builder to put their business name, a link to their business or a contact number. The font is the same size / font as the one used for the contact information except the color will be displayed in the same light gray as the copyright information.

Please note that for all pages containing the copyright information at the bottom of the page: I want this very small but still legible. It should be smaller than any other text used on this website.

Both phone numbers dial when pressed / clicked. Email link opens a compose email message. Instagram link opens a separate page for the garybennettarchitecture Instagram account. See the **Contact Page with Menu Options open** page to locate the contact information vertically. The left edge of the *Menu Bar* should align with the left edge of the contact text.


Menu Bar

Menu Options appears in the same location as on the **Home Page**.

Clicking / pressing the *Menu Bar* again closes the *Menu Options*.

Instagram link opens the garybennettarchitecture Instagram account in a *separate window*.

Home link returns to the *Home Page Slideshow*.



Vertical distance between bottom of the Instagram Link & the top of “Gary Bennett Architecture” is equal to the vertical distance between the bottom of the “Find us on Instagram...” to the top of the white bottom page border.

Version: Desktop
Sheet: **Profile Page**
PDF File Name: GBA - Desktop - Profile Page

Menu Bar

C 62%
M 56%
Y 55%
K 30%

R 89
G 86
B 86

Borders are the same as those on the **Home Page**.

Font is Helvetica Neue LT Com - 55 Roman -
9 pt - white font.

“Gary Bennett Architecture” font is Helvetica Neue LT
Com - 65 Medium - 9 pt - white font.



Copyright information and Instagram link appear in the
same location on the **Profile Page**. Web Designer
information does not appear on any page other than the
Contact Page.

Placeholder text. The Profile will be limited to three
paragraphs and will not need to be scrolled.

See *Profile Page with Menu Options* open page for
vertical placement of profile text.

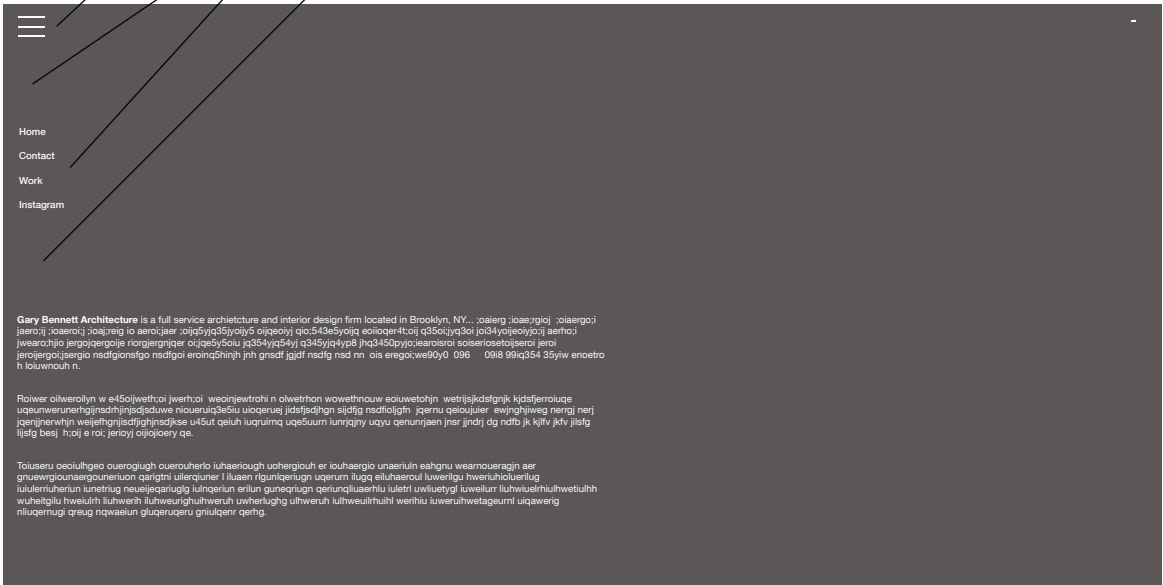
Left edge of text aligns with left edge on *Menu Bar*.

Menu Bar

Menu Options

Vertical space between the bottom the *Menu Bar* and the top of the *Home link* is the same as the space between the bottom of the *Instagram link* and the top of “Gary Bennett Architecture...”

The *Menu Options* text is aligned with the *Profile* text and with the left edge of the *Menu Bar*.



Menu Bar remains fixed in this location as you finger scroll (tablet) or mouse wheel scroll (desktop) through the thumbnail images.

Equal distance at top of thumbnail images and between thumbnail images.

Side borders are the same as the **Home Page**. Bottom border will not show to allow for scrolling. Top border will scroll up with Work images and disappear.




Image thumbnails can be created separately. They have a .25 pt. inner white border that can either be added to the thumbnail images or added through code. Please advise on this. Space from the edge of the thumbnails to the white inner border is roughly 9 pt.


Background color is the same as **Contact Page** and **Profile Page**.

I'll want to test thumbnail sizes and spaces visually. It should be visually similar to what's shown here.

Clicking / pressing a thumbnail enlarges the image and takes you to a slideshow specific to that image. See **Work Page with enlarged images** pages.

Menu Bar remains fixed in this location as you finger scroll (tablet) or mouse wheel scroll (desktop) through the thumbnail images.


Side borders are the same as the **Home Page**. Bottom border will not show to allow for scrolling. Top border will scroll up with Work images and disappear.



Menu Bar remains fixed in this location as you finger scroll (tablet) or mouse wheel scroll (desktop) through the thumbnail images.

When the *Menu Bar* is clicked / pressed, the *Menu Options* remain open when scrolling through thumbnails.

Clicking the *Menu Bar* again closes the *Menu Options*.



There is no *Menu Bar* when the Work images are enlarged for the slideshows. The X closes the page and returns you to the **Work Page**.

The X and *Menu Options* are the same color as the copyright text on the desktop pages.

Menu Options appear in the same location as all other pages. Menu Options on the enlarged images pages are not dependent on clicking / pressing the *Menu Bar*. They are always displayed.



Align top of vertical images with the top of the X. Align the bottom of the image with the top of the bottom border on previous pages.

There is a small slideshow associated with each thumbnail once it's enlarged. Clicking the right side of the image should move forward through the slideshow, Clicking the left side should move backwards. If nothing is clicked it should move through the images automatically at the same transition speed as the **Home Page slideshow**.


The "01/08" counter is the only indication of the number of images in each slideshow, depending on the number for each associated thumbnail once enlarged.

The "01/08" counter is aligned at the right side equal to the left alignment with the "X" (same as the **Menu Bar** on other pages). The bottom of the "01/08" counter is aligned with the bottom of the Instagram link.

There is no *Menu Bar* when the Work images are enlarged for the slideshows. The X closes the page and returns you to the **Work Page**.

The X and *Menu Options* are the same color as the copyright text on the desktop pages.

Menu Options appear in the same location as all other pages. Menu Options on the enlarged images pages are not dependent on clicking / pressing the *Menu Bar*. They are always displayed.



Maintain equal distance on left and right side of *Menu Options*.

Maintain equal distance on right and left side of screen.

Center images vertically between top of *Menu Bar* and top of bottom border of previous pages.

There is a small slideshow associated with each thumbnail once it's enlarged. Clicking the right side of the image should move forward through the slideshow, Clicking the left side should move backwards. If nothing is clicked it should move through the images automatically at the same transition speed as the **Home Page slideshow**.

The "01/08" counter is the only indication of the number of images in each slideshow, depending on the number for each associated thumbnail once enlarged.

The "01/08" counter is aligned at the right side equal to the left alignment with the "X" (same as the **Menu Bar** on other pages). The bottom of the "01/08" counter is aligned with the bottom of the Instagram link.

Shown at 12 px to the left of the *Menu Bar* and 12 px above the *Menu Bar*.

9px

Menu Bar file location:
Mobile > Mobile Menu Bar > Mobile Menu Bar.

Please reference size and weight of this file for menu bars. Visually this should be similar to the look of the *Menu Bar* at josephdirand.com.

Logo file location:
Mobile > Mobile Logo > Mobile Logo

The background image on the **Home Page** is a slideshow. Images fade in and out slowly. Please reference the transition speed on the PPAPC.com homepage.

Logo and *Menu Bar* remain constant as the background slideshow images fade in and out.

Homepage Sideshow Images file location:
Mobile > Homepage Slideshow Images > MHSI01, MHSI02, MHSI03.... etc.

Side and top borders are equal. They should be visually similar to what's shown here @ 9 px. I'd like to confirm the sizes after seeing them on the website. The bottom space is larger, shown here @ 27 px.

27 px

Mobile version *does not* have the copyright information or Instagram link at the bottom of the **Home Page**.



Menu Bar

Menu Options

Menu Options appear in this location when the Menu Bar is pressed. The options disappear when the Menu Bar is pressed again.

When the Menu Bar is pressed and the Menu Options appear, the options should quickly fade onto the screen. When the Menu Bar is clicked again the Menu Options should quickly fade off the screen. Please reference the fade speed of the Menu Options at josephdirand.com for the fade speed only.

The Instagram link opens the IG account garybennettarchitecture in a separate window.

Menu Options are shown here in Helvetica Neue LT Com - 65 Medium - 15 pt - white font. I'll want a quick test to confirm that they read clearly and that the spaces is adequate to click the links



Equal distance between the bottom of the Menu Bar & the top of the Contact Link and the bottom of the Instagram Link and the top of the Logo.

This will be the same location for the Menu Options on every page where the Menu Bar is opened.

Align the left side of the Menu Options with the left edge of the Menu Bar.

Homepage Slideshow Images continue to fade in and out whether the Menu Options are opened or closed.

Menu Bar

C 62%
M 56%
Y 55%
K 30%

R 89
G 86
B 86

Borders are the same as those on the **Home Page**.

Font is Helvetica Neue LT
Com - 55 Roman -
9 pt - white font.

Both phone numbers dial when pressed / clicked. Email link opens a compose email message. Instagram link opens a separate page for the garybennettarchitecture Instagram account. See the **Contact Page with Menu Options open** page to locate the contact information vertically. The left edge of the *Menu Bar* should align with the left edge of the contact text.

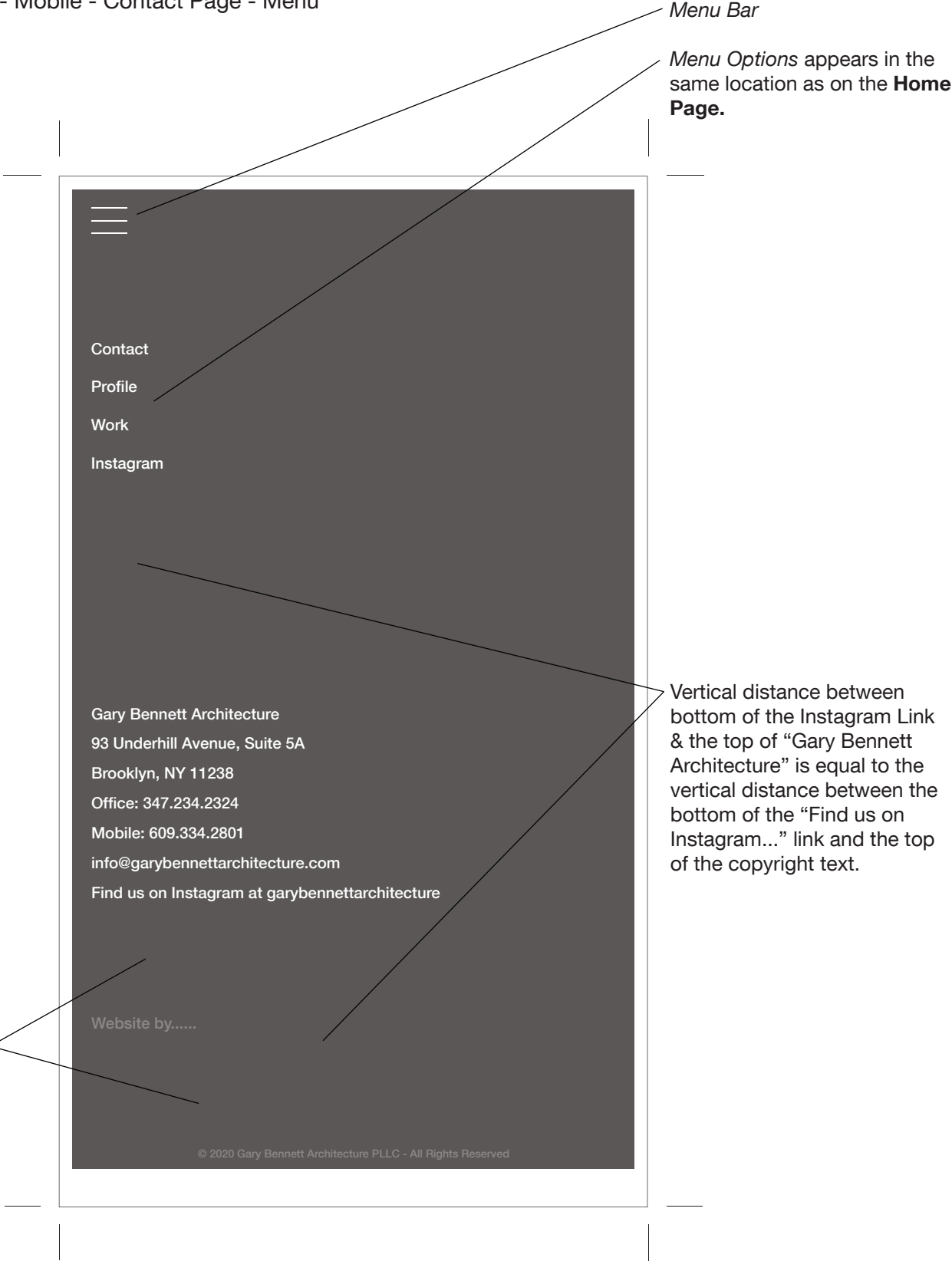
In the mobile version, the website designer can put their business name, a link to their business or a contact number below GBA contact information, in the same font / font color.

Copyright information appears differently on the mobile version of the site. It appears on the mobile **Contact Page** in the same light gray text as the desktop **Home Page**, but it's not placed within the bottom border on the mobile version. It will appear centered left to right over the background color.

Gary Bennett Architecture
93 Underhill Avenue, Suite 5A
Brooklyn, NY 11238
Office: 347.234.2324
Mobile: 609.334.2801
info@garybennettarchitecture.com
Find us on Instagram at garybennettarchitecture

Website by.....

© 2020 Gary Bennett Architecture PLLC - All Rights Reserved



"Website by..." is centered vertically between the bottom of the "Find us on Instagram..." link and the top of the copyright text.

C 62%
M 56%
Y 55%
K 30%

R 89
G 86
B 86

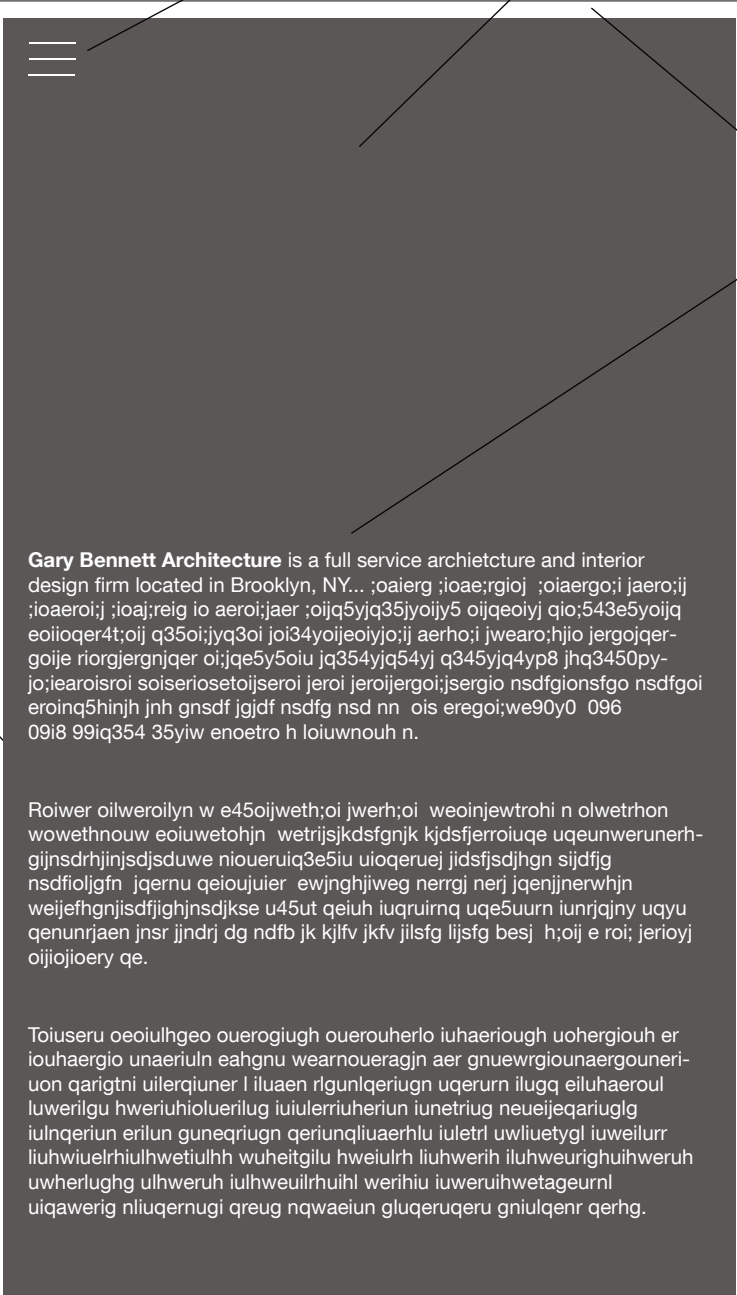
Borders are the same as those on the **Home Page**.

Font is Helvetica Neue LT Com - 55 Roman - 9 pt - white font.

“Gary Bennett Architecture” font is Helvetica Neue LT Com - 65 Medium - 9 pt - white font.

See *Profile Page with Menu Options* open page for vertical placement of profile text.

Left edge of text aligns with left edge on *Menu Bar*.



Placeholder text. The Profile will be limited to three paragraphs and will not need to be scrolled.

Copyright information does not appear on the **Profile Page**. Web Designer information does not appear on any page other than the **Contact Page**.

Gary Bennett Architecture is a full service archietcture and interior design firm located in Brooklyn, NY... ;oalerg ;ioae;rgioj ;oiaergo;i jaero;ij ;ioaeroi;j ;ioaj;reig io aeroi;jaer ;oijq5yjq35jyoiy5 oijqeoij qio;543e5yoiyq eoioqer4t;oij q35oi;jyq3oi joi34yoiieoiyjo;ij aerho;i jwearo;hjio jergojqer-goiije riorgjergnjqer oi;jqe5y5oiu jq354yjq54yj q345yjq4yp8 jhq3450py-jo;tearoisroi soiseriosetoijseroi jeroi jeroijergoi;jsergio nsdfgionsfgo nsdfgoi eroinq5hinjh jnh gnsdf jgjd f nsdfg nsd nn ois eregoi;we90y0 096 09i8 99iq354 35yiw enoetro h loiunouh n.

Roiwer oilweroilyn w e45oijweth;oi jwerh;oi weoinjewtrohi n olwethron wowethnouw eoiuwetohjn wetrijskdsfgnj kdsfjerroiue qeunwerunerh-gijnsdrhjinsdjsduwe nioueruiq3e5iu uioqeruej jidsfsdjhgnsdijdfjg nsdfioljgfn jqernu qeiojuier ewjngghjiweg nerrgj nerj jqenijnerwhjn weijefhgnjisdjghjnsdjke u45ut qeiuu iuquairnq uqe5uurn iunrqjny uquy qenunrjaen jnsr jndrj dg ndfb jk kjlrv jkfv jilsfg lijsgf besj h;oij e roi; jerioy oijioery qe.

Toiuseru oeoiluhgeo ouerogiugh ouerouherlo iuhaeriough uohergiouh er iouhaergio unaeriuln eahgnu wearnoueragjn aer gnuewrgiouaergouneri-uon qarigtni uilerqiuner l iluaen rlgunlqeriugn uqerurn ilugq eiluhaeroul luwerilgu hweriuhioluerilug iuiulterriheriun iunetriug neueijeqariuglg iulnqerion erilun guneqriugn qeriuunqluaerhlu iuletrl uwliuetygl iuweilurr liuhwiuelrhuihwetiulhh wuheitgilu hweiulrh liuhwerih iluhweurighuihweruh uwherlughg ulhweruh iulhweuilrhuihl werihiu iuweruihwetageurnl uiqawerig nliuqernugi qreug nqwauiun gluqeruqeru gniulqenr qerhg.

Menu Options

Instagram

- Vertical space between the bottom the *Menu Bar* and the top of the *Home link* is the same as the space between the bottom of the *Instagram link* and the top of “Gary Bennett Architecture...”


The *Menu Options* text is aligned with the *Profile* text and with the left edge of the *Menu Bar*.

Gary Bennett Architecture is a full service archietcture and interior design firm located in Brooklyn, NY... :oaierg; :ioae;rgioj; :oiaergo;:jaero;:ij :eoiaero;:j; :ioaj;:reig io aeroi;:jaer :oiq5yvjq35jioiy5 oi;qeoiy;:qio;54365yoiqj :eoiaoqer4t;oi;q :q35oi;:jq3oi :oiq34yoiqeoioy;:ij; :aerho; :hio jergojqer- goi;je riorgjergnjqer oi;:qe5y5oiu :jq354yjq54yjq q345yjq4yp8 jhq3450py- jo;:earoisroi soiserioستoi;seroi jeroi jeroijergoi;:jsergio nsdfgionsfgo nsdfgoi :eroinq5hinjh jnh gnsdf gjjdf nsdfg nsd nn ois eregoi;:we90y0 096 09i8 99iq354 35yiv enoetro h loiuhnnd n.

Roiwer oilwerolyn w e45oijweth;oi jwerh;oi weoinjewtrohi n olwethron
wowethnouw eoiuwethoin wetrijskdsfgnj kdsfjerriouq ugeunwerunerh-
gijsdrhijnjsdsduwe nioueriq3e5iu uoqueruej jidsfjsdjhgn sijdf
nsdfioljgfn jaernu qeiojuier ewinhjigwe nerrg nerj jaeijnierwhjn
weijefhgnjidsfjghjnsdjke u45ut qeiuh iuquirnq uq65uurn iunrqjny uqyu
qenunrjan jnsr jindr dg ndfb jk kljfv jkfv jilsfg lijsgf besj h;oi e roi; jerioyj
oijiojoery qe.

Tiuseru oeoiluhgeo ouerogiugh ouerouherlo iuhaeriough uohergiouh er iouhaergio unaeriuln eahgnu wearnoueragin aer gnuewrgiunaergouneri uon qarignti uilerqiulner i iluaen rignulgeriugh uoqurn ilugg eiluhaeroul iuwerlugg hweriuhioerlugg iuiulerruherun iunetriug neueieqariugl iulnqeriun erilun guneqriugn qerionqluaerhlu iuletrl uwliuetygl iuweiurll iuhwuelrhulhwetlulh wuheitgilu hweilurh iuhwerih iuhwewirgihuihweruh uwherlugh ulwheruh iulhweilrhuih werihui iuweruihwetageurnl uigawerig nliuqerunagi areug nqawein alugerugur qniulqen qergh.

Menu Bar remains fixed in this location as you finger scroll (tablet) or mouse wheel scroll (desktop) through the thumbnail images.



Align top of top thumbnail image with top of *Menu Bar*.

Side borders are the same as the **Home Page**. Bottom border will not show to allow for scrolling. Top border will scroll up with Work images and disappear.

Image thumbnails can be created separately. They have a .25 pt. inner white border that can either be added to the thumbnail images or added through code. Please advise on this. Space from the edge of the thumbnails to the white inner border is roughly 9 pt.

Background color is the same as **Contact Page** and **Profile Page**.

I'll want to test thumbnail sizes and spaces visually. It should be visually similar to what's shown here.

Clicking / pressing a thumbnail enlarges the image and takes you to a slideshow specific to that image. See **Work Page with enlarged images** pages.

Menu Bar remains fixed in this location as you finger scroll (tablet) or mouse wheel scroll (desktop) through the thumbnail images.



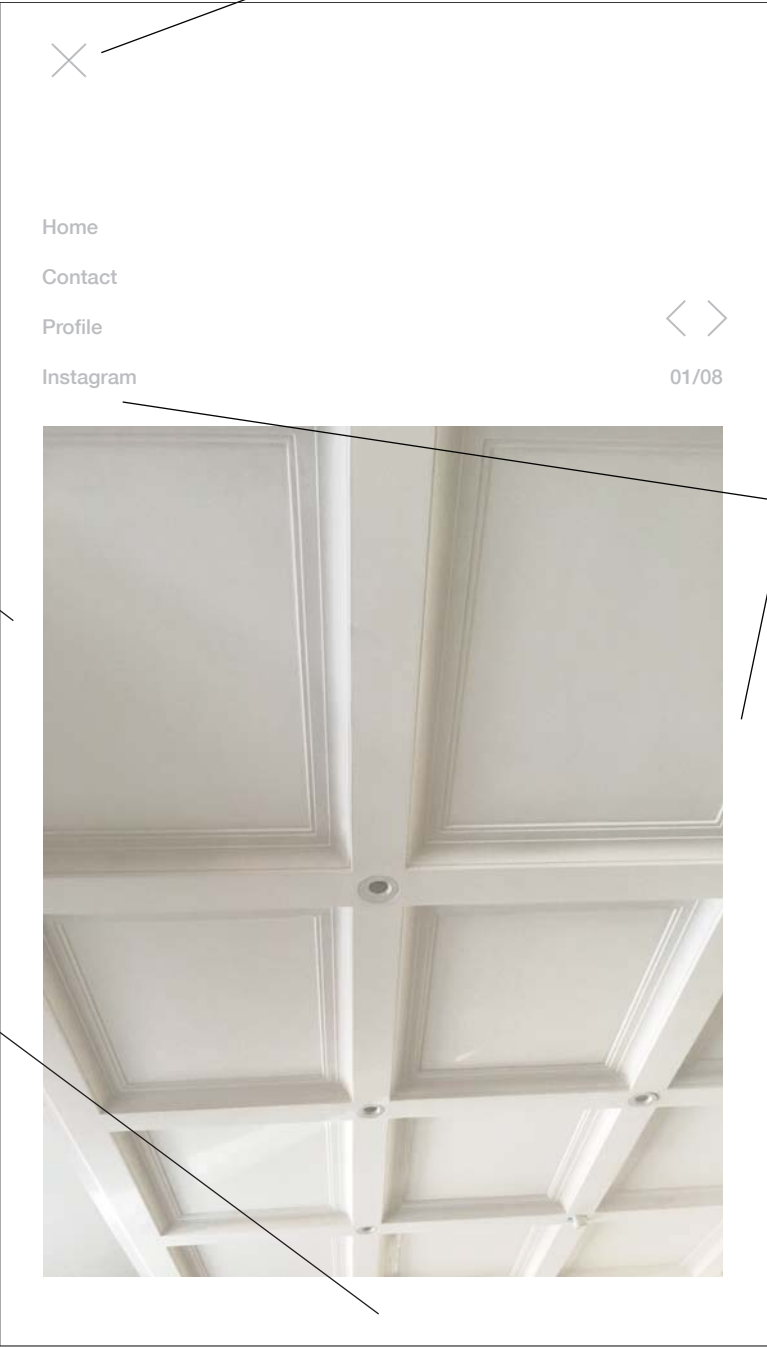
Side borders are the same as the **Home Page**. Bottom border will not show to allow for scrolling. Top border will scroll up with Work images and disappear.

Menu Bar remains fixed in this location as you finger scroll (tablet) or mouse wheel scroll (desktop) through the thumbnail images.



When the *Menu Bar* is clicked / pressed, the *Menu Options* remain open when scrolling through thumbnails.

Clicking the *Menu Bar* again closes the *Menu Options*.



Align edges of vertically oriented enlarged images with the borders created by the *Menu Options*, equal on the left and right.

Bottom border is determined by image size. Enlarged images are constrained by top and side borders.

There is no *Menu Bar* when the Work images are enlarged for the slideshows. The X closes the page and returns you to the **Work Page**.

The X and Menu Options are the same color as the copyright text on the desktop pages.

Menu Options appear in the same location as all other pages. Menu Options on the enlarged images pages are not dependent on clicking / pressing the Menu Bar. They are always displayed.

Equal distance between the bottom of the Instagram link and the top of the enlarged image and on the side borders.

There is a small slideshow associated with each thumbnail once it's enlarged. Clicking the right side of the image should move forward through the slideshow, Clicking the left side should move backwards. If nothing is clicked it should move through the images automatically at the same transition speed as the **Home Page slideshow**.

The "01/08" counter is the only indication of the number of images in each slideshow, depending on the number for each associated thumbnail once enlarged.

The "01/08" counter is aligned at the right side equal to the left alignment with the "X" (same as the **Menu Bar** on other pages). The bottom of the "01/08" counter is aligned with the bottom of the Instagram link.

There is no *Menu Bar* when the Work images are enlarged for the slideshows. The X closes the page and returns you to the **Work Page**.

Horizontal images are centered between the bottom of the Instagram link and the bottom top of the bottom border of the previous pages.

Right clicking on any enlarged image offers the option to share, add to photos, copy...

