

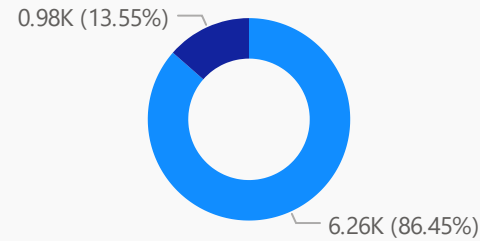
Visualizations for DPIIT Budget Analysis- RK SINGH

Total Allocation

Sum of Amount_Cr

7.24K

Amount Cr by Category



Category

- Central Sector Scheme
- Establishment

Year, Budget_Type, Category

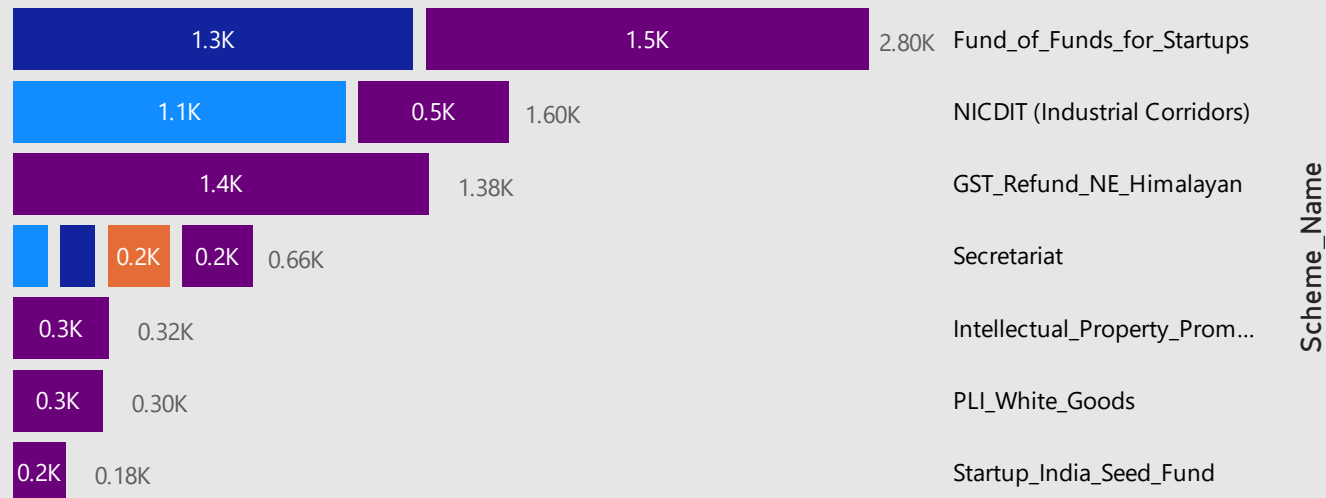
All

Parameter

- Amount_Cr
- YoY_Growth

Amount Cr by Scheme Name and Year

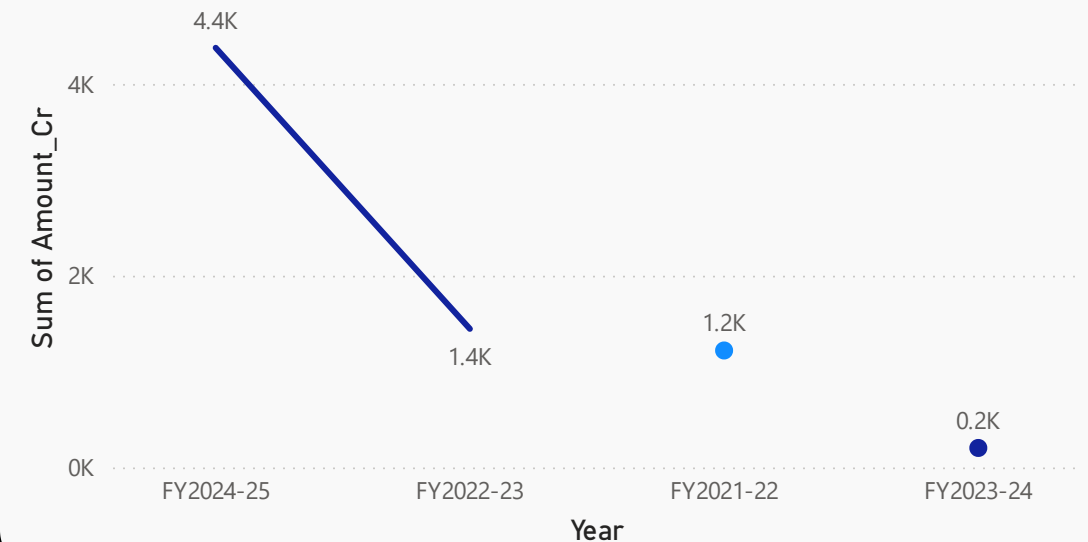
Year ● FY2021-22 ● FY2022-23 ● FY2023-24 ● FY2024-25



Sum of Amount_Cr

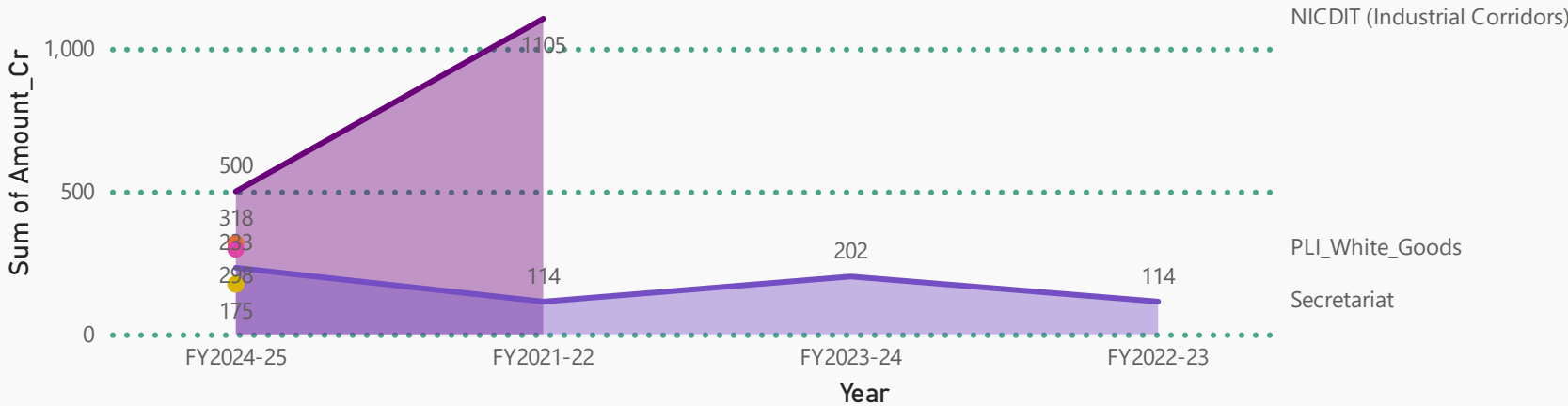
Amount Cr by Year and Budget Type Allocation Trend

Budget_Type ● Actual ● Budget



Amount Cr by Year and Scheme Name

Scheme_Name Intellectual_Property_Promotion NICDIT (Industrial Corridors) PLI_White_Goods Secretariat Startup_India_Seed_Fund



Scheme Insights

Actual
First Budget_Type

YoY Growth

Year	FY2024-25		Total	
Scheme_Name	Sum of Amount_Cr	Sum of YoY_Growth	Sum of Amount_Cr	Sum of YoY_Growth
Fund_of_Funds_for_Startups	1,470.00	0.47	1,470.00	0.47
GST_Refund_NE_Himalayan	1,382.35	-0.21	1,382.35	-0.21
Intellectual_Property_Promotion	318.02	-0.03	318.02	-0.03
NICDIT (Industrial Corridors)	500.00	-0.67	500.00	-0.67
PLI_White_Goods	298.02	3.59	298.02	3.59
Secretariat	232.81	0.15	232.81	0.15
Startup_India_Seed_Fund	175.00	0.09	175.00	0.09
Total	4,376.20	3.39	4,376.20	3.39

Amount_Cr by YoY_Growth

