

Guest Address Information:

Carlie Ostrom
4101 Pine St
Philadelphia, PA 19104-3660

Return Initiated: 01/29/19 02:52 pm

RMA#: 202689636


Include this pack slip with your return.

Order Number


202654589


Free People Solid Rib Brami Tank Top
Qty 1
28.00

Item #86833OB709176C

Sku #5302300300

Primary Return Reason: Didn't Fit


Levi's® JV T-Shirt
Qty 1
34.50

Item #52100393890028

Sku #5278690300

Primary Return Reason: Didn't Fit


Free People Pippa V-Wire Bodysuit
Qty 1
58.00

Item #86833OB646292

Sku #5290650300

Primary Return Reason: Didn't Fit


RVCA Jasmine Striped Jersey Midi Dress
Qty 1
69.00

Item #79930WD08PRJA

Sku #8019870200

Primary Return Reason: Changed Mind


FITZ + EDDI Striped T-Shirt
Qty 1
18.00

Item #74290223317BKL

Sku #5284170200

Primary Return Reason: Changed Mind

shipping fee will be waived.





Once your return has been received and processed at Buckle's Return Center, a return confirmation email will be sent reflecting your final refund.

* Tax will be calculated when return is processed.

Thank you for shopping Buckle.


If you need additional assistance, please call Guest Services at 800.607.9788 or email us at guest.services@buckle.com, Mon-Sat 8am-10pm CT, Sunday 12pm-6pm CT.

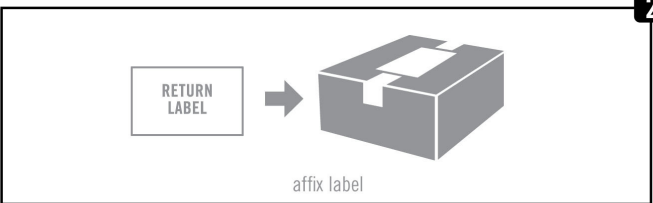
Subtotal:	\$207.50
Estimated Tax to Refund:	*
Return Shipping Cost:	- \$5.00
<hr/>	
Estimated Total Refund:	\$202.50


	
	<div>NO POSTAGE NECESSARY IF MAILED IN THE UNITED STATES</div>
PRIORITY MAIL® RETURN SERVICE	
Carlle Ostrom 4101 Pine St Philadelphia PA 19104	
RMA #: 20266936 	
BUCKLE.COM ONLINE RETURNS 2407 W 24TH ST KEARNEY NE 68845-9704	
<div>R009</div>	
USPS TRACKING # 	
9201 9901 3150 5702 7795 42	



US Mail Return Shipping Instructions

- Box items for return**
 - Include the return pack slip in the box.
 - If reusing a box, remove or completely mark out any other barcode and address markings.

place items and return information sheet in box
- Affix label**
 - Center on the largest side of package.
 - **DO NOT** tape over the barcode.
 - Be sure all label edges are secured.

affix label
- Deliver to US Mail**
 - Mail your parcel at a US Post Office.
 - Drop it in a USPS collection box.
 - Leave it with a letter carrier.
 - Schedule a free carrier pickup at usps.com.

deliver your box to a **USPS STATION**

Note: Each shipping label number is unique to the intended return shipment and can only be used once.

If you choose to ship this package through a different carrier and do not use the USPS label provided, you will not be charged the \$5 return shipping fee. However, shipping fees incurred from other carriers are your responsibility.

Once you've completed this 3-step process, track your return here: <http://tracking.smartlabel.com>. Your tracking #: 9201990131505702779542