

# HR ANALYTICS

## Presence Insights

### Attendance %

91.8%

### WFH%

10%

### SL %

1.10%

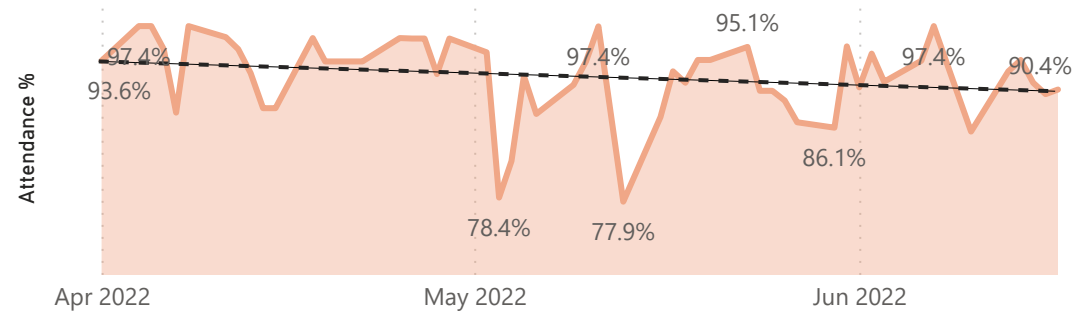
### Key Metrics By Employees

Emp Name	Attendance %	wfh %	sl %
Alexander Davenport	100.0%	100%	0.00%
Alyson Huber	100.0%	0%	0.00%
Charity Singleton	100.0%	0%	0.00%
Ciara Allison	100.0%	0%	0.00%
Greta Horton	100.0%	5%	0.00%
Gustavo Ritter	100.0%	100%	0.00%
Isabella Pittman	100.0%	0%	0.00%
<b>Total</b>	<b>91.8%</b>	<b>10%</b>	<b>1.10%</b>

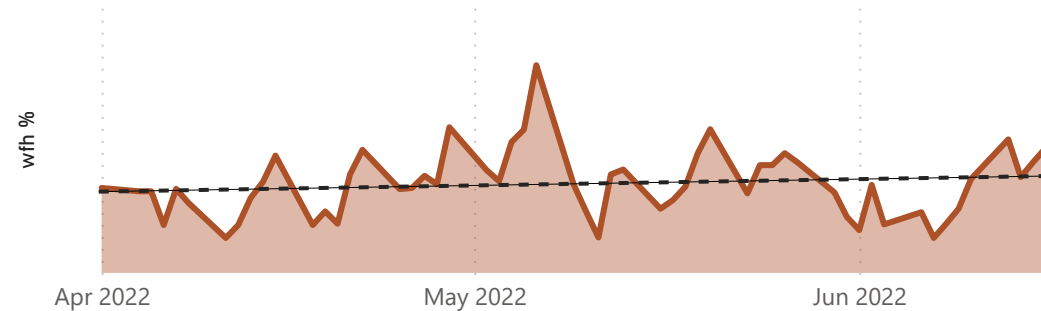
### Employee Attendance Details

Emp Name	01-04-2022	04-04-2022	05-04-2022	06-04-2022
Zaiden Wheeler				
Xiomara Ruiz	P	P	P	P
Will Mahoney	P	P	P	P
Weston Horton	P	P	P	P
Tucker Austin	P	P	P	P
Trystan Ortega	P	P	P	P
Tori Shannon	P	P	P	P
Titus Andersen	P	P	P	P
<b>Total</b>	<b>HML</b>	<b>HPL</b>	<b>HPL</b>	<b>HPL</b>

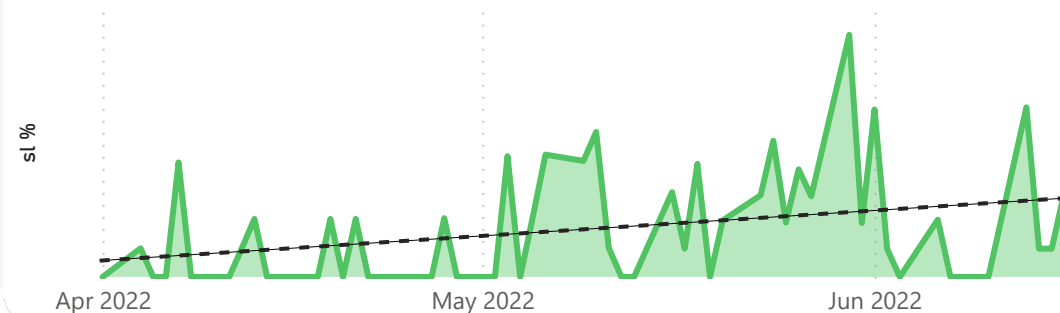
### Attendance % by Date



### WFH % by Date



### SL % by Date



### Attendance % By weekday

Weekday	Attendance %
Mon	93.2%
Tue	93.0%
Wed	92.1%
Thu	90.7%
Fri	90.2%
<b>Total</b>	<b>91.8%</b>

### WFH % by Weekday

Weekday	wfh %
Tue	8%
Wed	8%
Mon	9%
Thu	12%
Fri	13%
<b>Total</b>	<b>10%</b>

### SL % by Weekday

Weekday	sl %
Mon	1.62%
Tue	1.22%
Thu	1.05%
Wed	0.93%
Fri	0.70%
<b>Total</b>	<b>1.10%</b>

Filter Button

Select Date

May  
22

Jun  
22

Apr  
22

01-04-2022

17-06-2022

SL : SICK LEAVE    WFH : WORK FROM HOME

Created by : Rakesh Nemu