



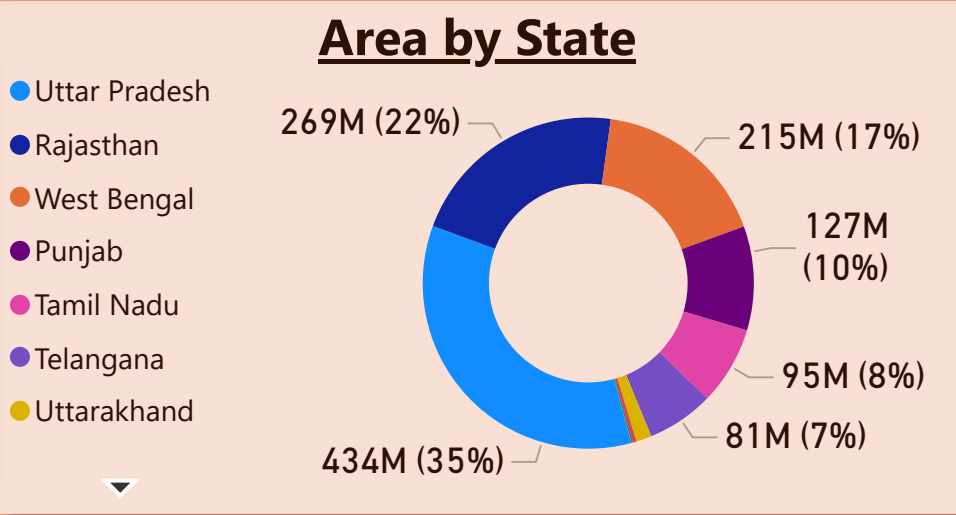
CROP PRODUCTION ANALYSIS IN INDIA(1997-2015)



Select all

1997

1998

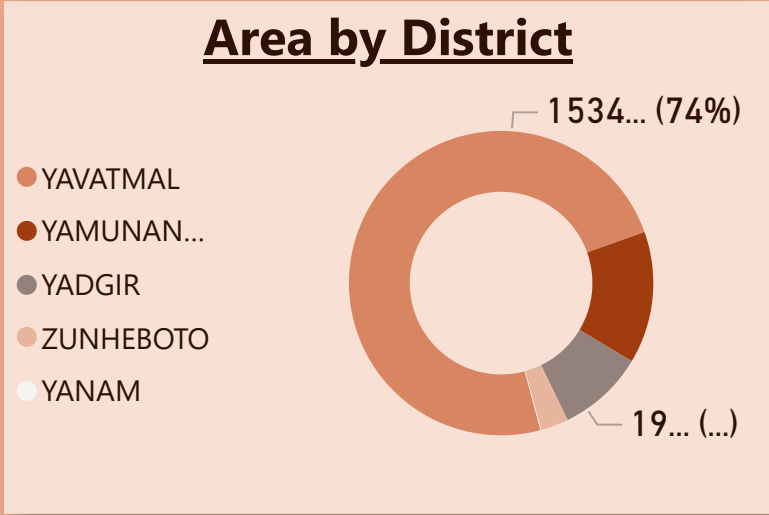


AREA

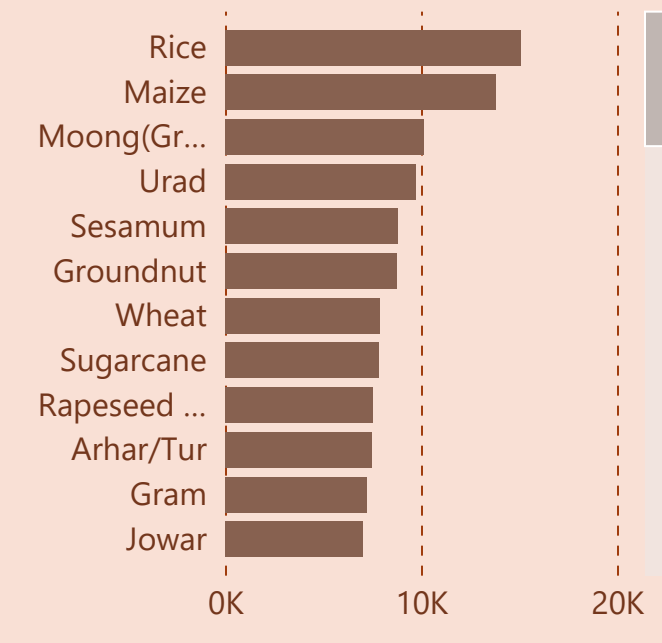
3bn

CROP

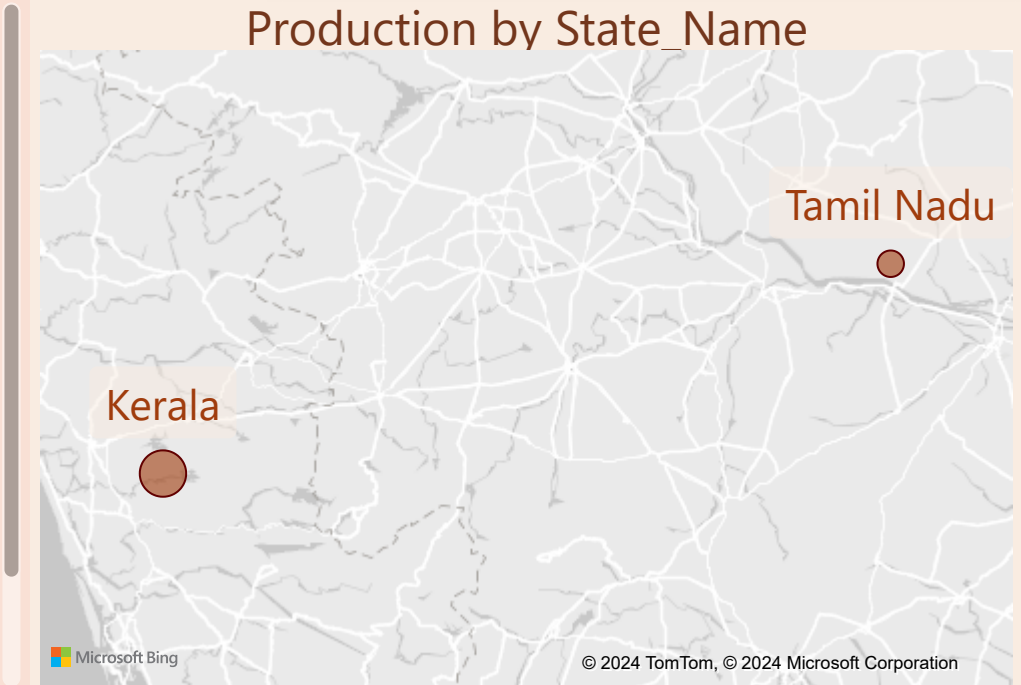
242K



Leading 20 Crops Cultivated ...



Crop	Sum of Production
Coconut	129981629218
Sugarcane	5535681526
Rice	1605470385
Wheat	1332825643
Potato	424826340
Cotton(lint)	297000015
Maize	273341801
Jute	181558177
P...	146433600
Total	139920303004



Autumn

Kharif

Rabi

Summer

Whole Year

Winter

Crop

Select all

Apple

Arcanut...

Arecanut

Arhar/Tur

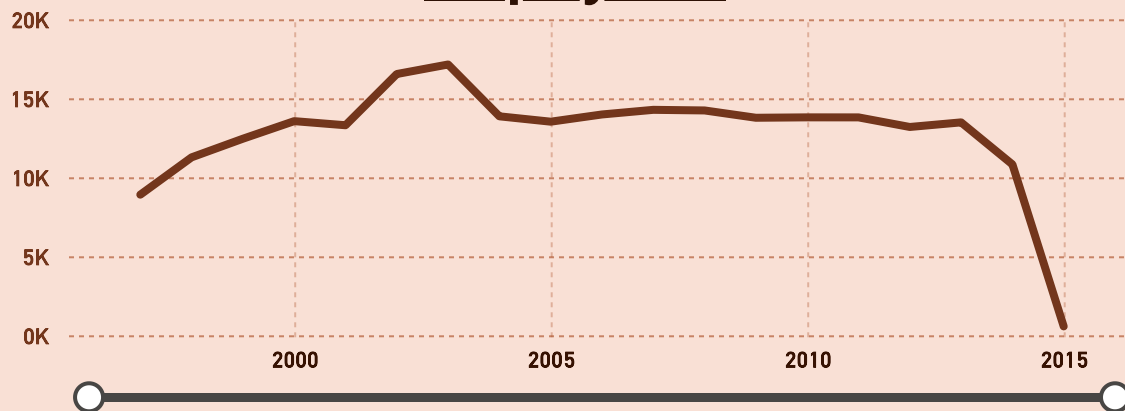
Ash Gourd

Atcanut (Raw)

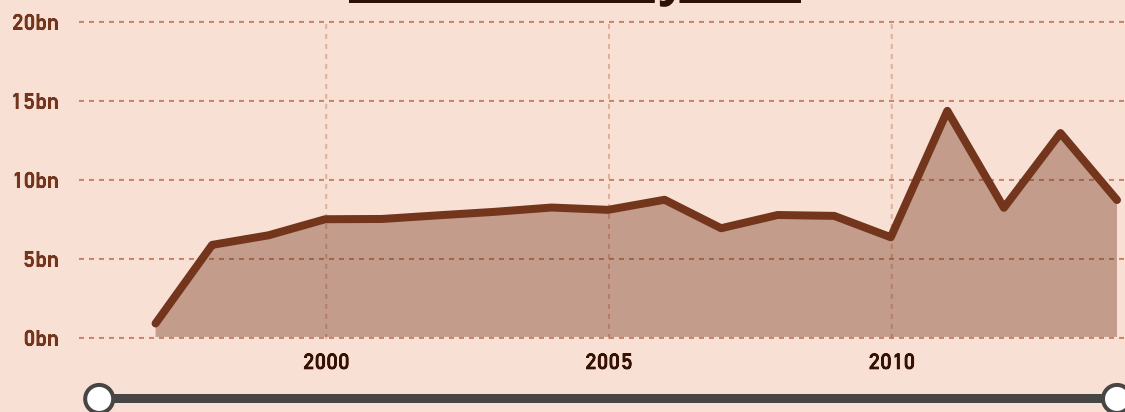
Bajra

Banana

Crop by Year



Production by Year



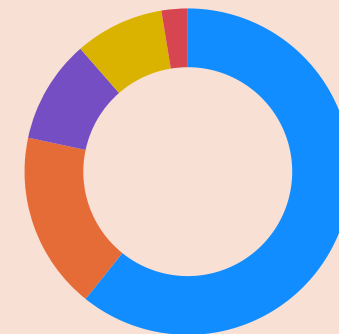
Select all

1997

1998

Top Five State

- Uttar Pradesh
- West Bengal
- Telangana
- Uttarakhand
- Tripura



Standard deviation of Area by Year



Select all

Autumn

Kharif

Rabi

Summer

Whole Year

Winter

Select all

Andaman an...

Andhra...

Arunachal...

Assam

Bihar

Chandigarh

Chhattisgarh

Dadra and...

Goa

Gujarat

Haryana

Select all

24 PARAGANAS...


24 PARAGANAS...

ADILABAD

AGAR MALWA

AGRA

Production by Crop



- Wheat
- Urad
- Varagu
- Water Melon
- Yam

Select all

1997

1998