

Next update: 15th of each month

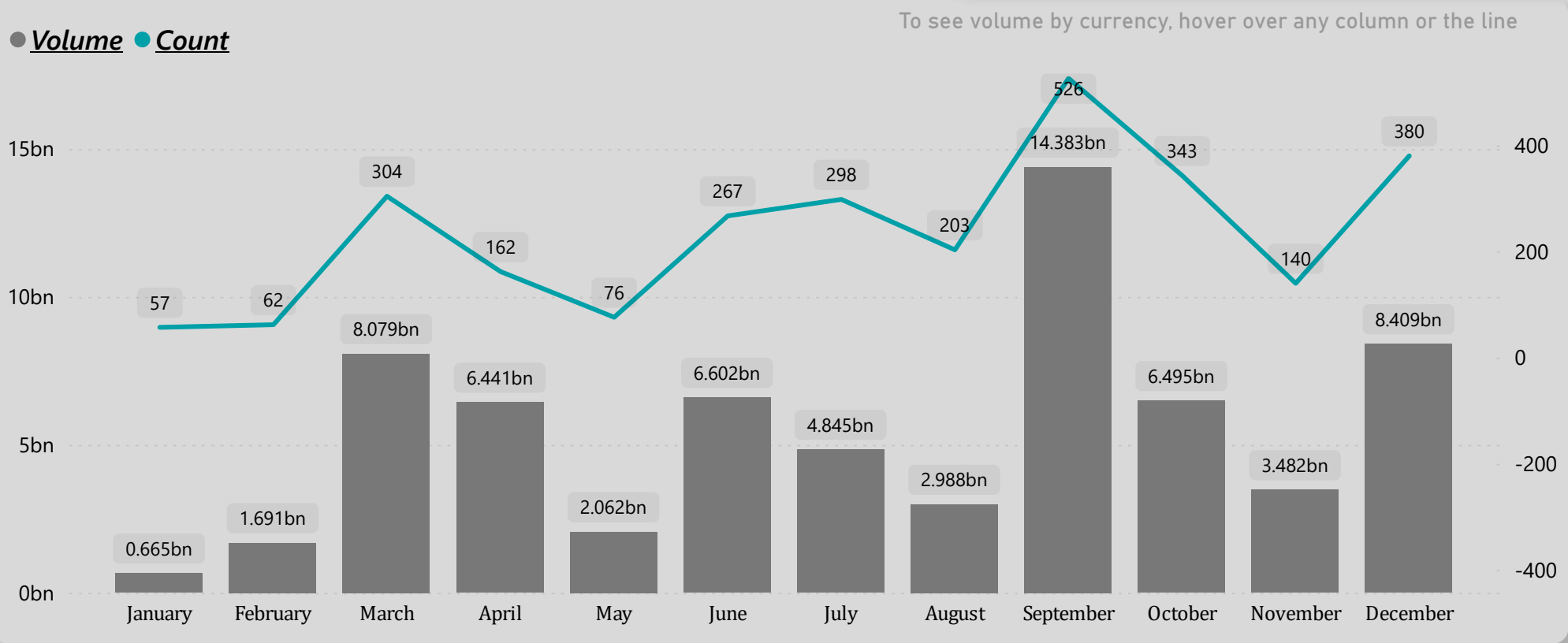
Signed Bond Agreements: Key Metrics (Last 3 Months)

▲ Month	Currency	Count	Volume
October	AMD	263	3,834,025,698
October	EUR	22	919,347,230
October	USD	58	1,741,596,782
November	AMD	61	418,718,431
November	EUR	8	86,950,547
November	USD	71	2,976,320,266
December	AMD	274	5,880,040,348
December	EUR	2	889,523
December	USD	104	2,528,116,450

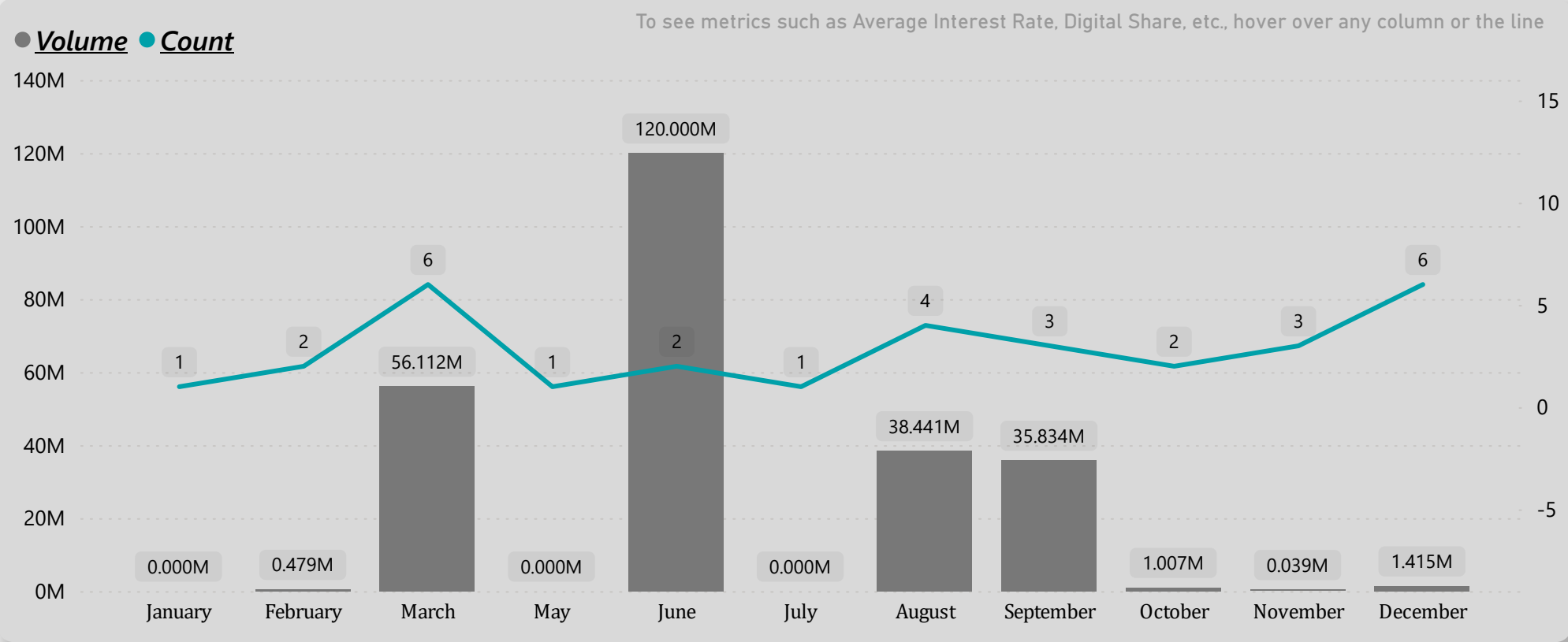
Signed & Closed Bond Agreements: Key Metrics (Last 3 Months)

▲ Month	Count	Volume	Average Duration, (Year)	Average Interest Rate (%)	Digital Share: Count, (%)	Digital Share: Volume, (%)
October	2	1,007,047	2.56	7.55	62%	34%
November	3	38,644	1.81	5.36	46%	12%
December	6	1,415,112	2.51	8.25	53%	26%

Monthly Signed Bond Agreements: Volume & Count (Last Two Years)



Monthly Signed & Closed Bond Agreements: Volume & Count (Last Two Years)



Next update: 15th of each month

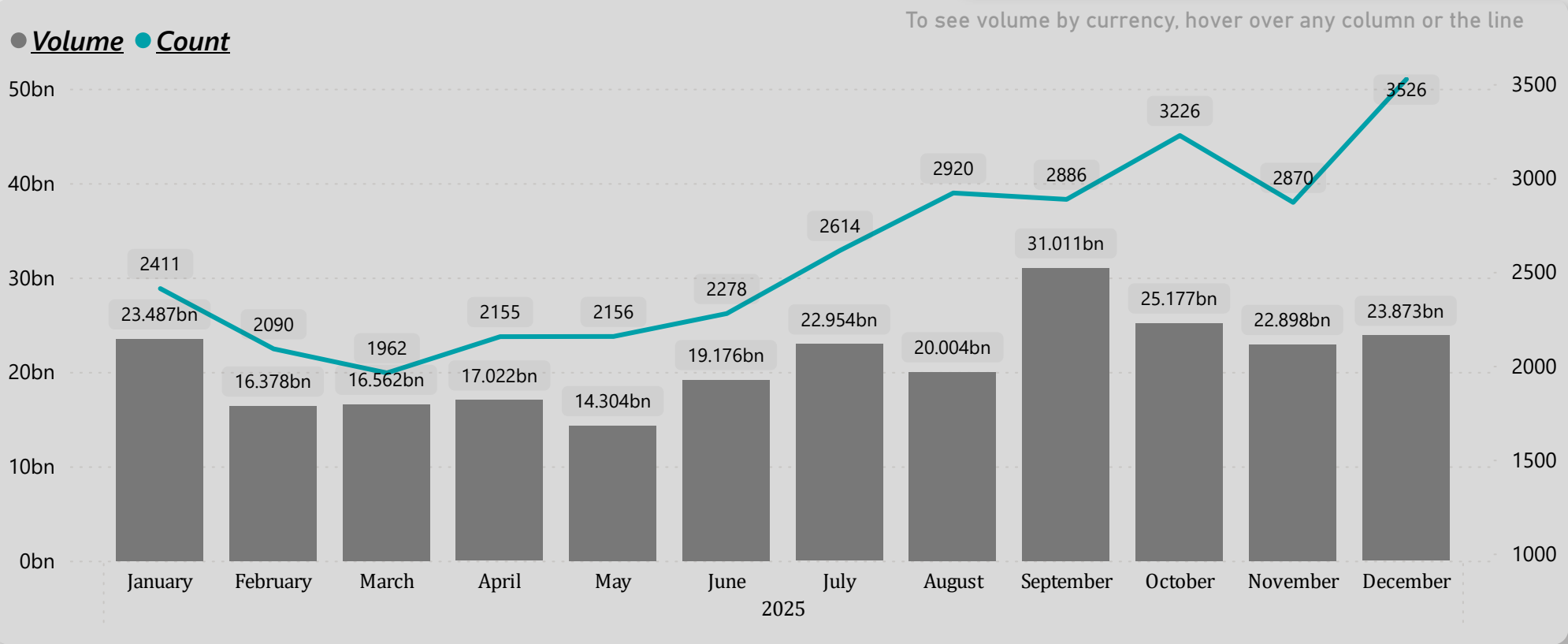
Signed Term Deposit Agreements: Key Metrics (Last 3 Months)

Month	Currency	Count	Volume
October	AMD	2461	12,365,445,343
October	EUR	115	1,765,651,480
October	RUB	26	63,436,042
October	USD	624	10,982,886,488
November	AMD	2205	12,924,659,682
November	EUR	91	623,072,430
November	GBP	1	100,280,000
November	RUB	14	118,128,690
November	USD	559	9,132,321,953

Signed & Closed Term Deposit Agreements: Key Metrics (Last 3 Months)

Month	Count	Volume	Average Duration, (Year)	Average Interest Rate (%)	Digital Share: Count, (%)	Digital Share: Volume, (%)
October	192	660,647,571.63	0.98	5.76	78.05%	58.75%
November	209	956,310,763.44	1.16	6.40	77.74%	61.46%
December	198	918,049,142.59	1.04	6.66	79.24%	69.13%

Monthly Signed Term Deposit Agreements: Volume & Count (Last Two Years)



Monthly Signed & Closed Time Deposit Agreements: Volume & Count (Last Two Years)

