





# Instituto PSIPE

## Psicología y Pedagogía




C: 34%  
M: 26%  
Y: 26%  
K: 5%  
#AFAEB0

R: 175  
G: 174  
B: 176  
#AFAEB0




C: 18%  
M: 2%  
Y: 13%  
K: 0%  
#D9E9E5

R: 217  
G: 233  
B: 229  
#D9E9E5



C: 69%  
M: 22%  
Y: 27%  
K: 4%  
#4E9CAE

R: 78  
G: 156  
B: 174  
#4E9CAE



C: 58%  
M: 48%  
Y: 48%  
K: 39%  
#5C5C5B

R: 92  
G: 92  
B: 91  
#5C5C5B