






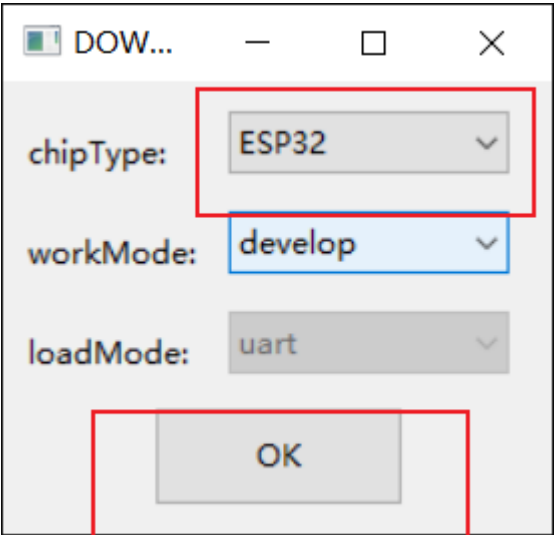


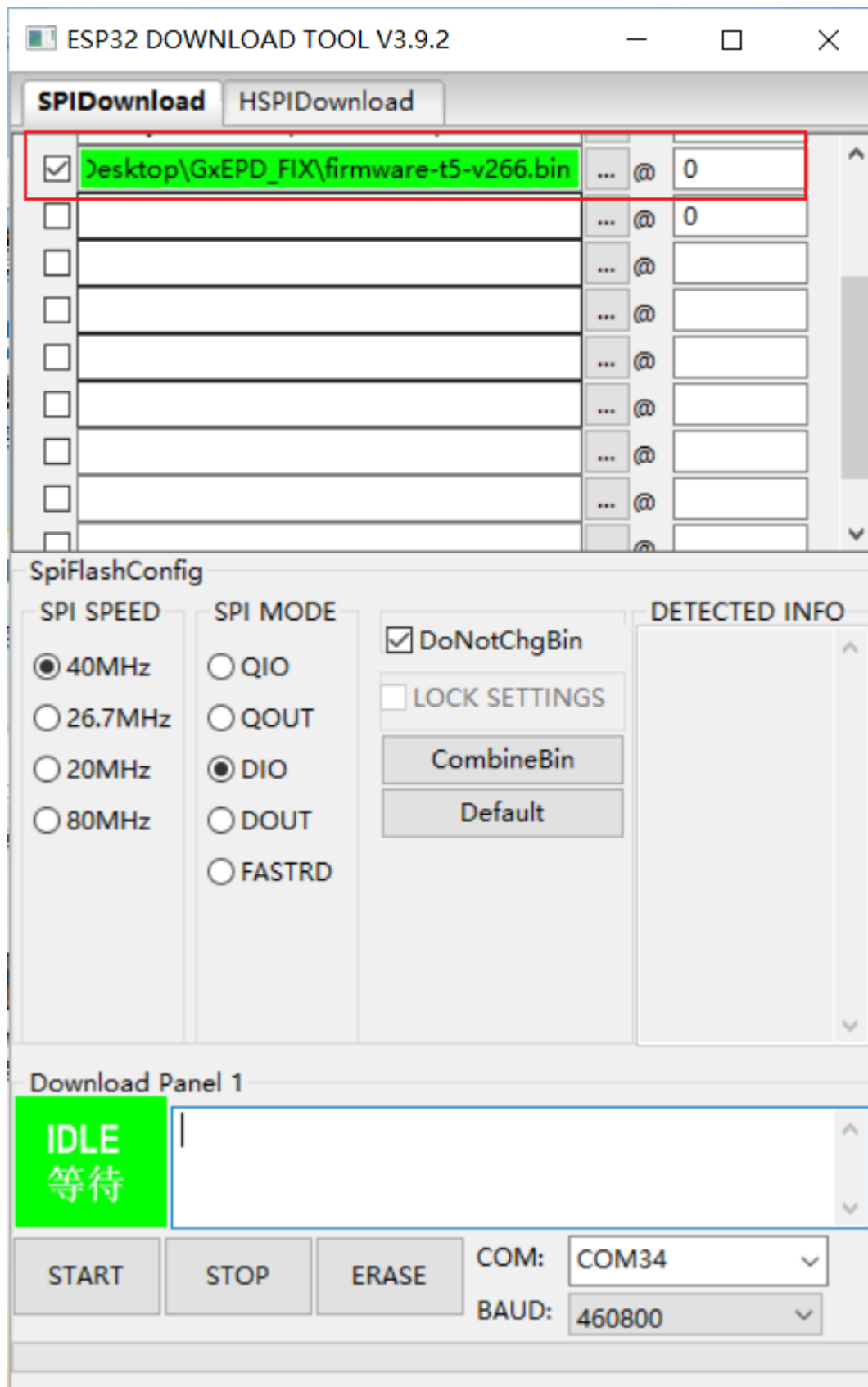
- 1. Download the burning tool [Flash Download Tools](#)
- 2. Unzip the downloaded compressed package first
- 3. Open `flash_download_tool_3.9.2.exe`

 bin	2021/11/3 12:54	文件夹
 combine	2022/5/30 10:33	文件夹
 configure	2022/5/3 15:07	文件夹
 dl_temp	2022/5/3 15:21	文件夹
 doc	2021/11/1 19:34	文件夹
 logs	2022/5/27 15:13	文件夹
 flash_download_tool_3.9.2.exe	2021/11/10 14:17	应用程序

- 4. Select ESP32



- 5. Select as shown below



6. After the programming is completed, manually press the reset button to restart