

GoHighLevel Integration Summary

DEPLOYMENT PACKAGE UPDATED FOR GOHIGHLEVEL

Your website deployment has been successfully updated to use **GoHighLevel** instead of Odoo CRM integration.

What Was Changed:

1. Environment Variables (.env)

REMOVED Odoo Variables:






```
ODOO_URL="https://true-north-kitchen-bath-robr100.odoo.com"
ODOO_DATABASE="true-north-kitchen-bath-robr100"
ODOO_USERNAME="rradosta1@gmail.com"
ODOO_API_KEY="c1dbb5fb00bfe7cab61547fb5794d6135f792aa6"
```

ADDED GoHighLevel Variables:

```
GOHIGHLEVEL_API_KEY="your_gohighlevel_api_key_here"
GOHIGHLEVEL_LOCATION_ID="your_location_id_here"
GOHIGHLEVEL_WEBHOOK_URL="your_webhook_url_here"
```




2. New GoHighLevel Service Created

File: lib/gohighlevel-service.ts



-  **Contact Management:** Create/update contacts
-  **Opportunity Management:** Create/update opportunities
-  **Lead Integration:** Comprehensive lead data handling
-  **Webhook Support:** Send data to GoHighLevel webhooks
-  **Connection Testing:** Built-in API connection testing

3. Updated API Endpoints




Enhanced Lead Creation (app/api/leads/route.ts):

-  **Dual Storage:** Leads saved to local database AND GoHighLevel
-  **Error Handling:** GoHighLevel failures don't break form submission
-  **Rich Data Mapping:** All form fields properly mapped to GoHighLevel

New Test Endpoint (app/api/test-gohighlevel/route.ts):




-  **Connection Testing:** GET /api/test-gohighlevel
-  **Test Lead Creation:** POST /api/test-gohighlevel

Enhanced Webhook Handler (app/api/webhooks/crm/route.ts):






-  **GoHighLevel Webhook Support:** Already built-in for bi-directional sync
-  **Multiple CRM Support:** Can handle GoHighLevel, Odoo, Zapier webhooks
-  **Lead Status Sync:** Updates local database from GoHighLevel changes

4. Cleaned Up Files

REMOVED:

-  `lib/odoo-service.ts` and all variants
-  `app/api/test-odoo*` endpoints
-  All Odoo test files

KEPT & ENHANCED:

-  Google Calendar integration (unchanged)
-  Email notifications (unchanged)
-  Booking system (unchanged)
-  Admin dashboard (unchanged)
-  Local database storage (enhanced)

GoHighLevel Integration Features:

Lead Management

- **Contact Creation:** Automatic contact creation in GoHighLevel
- **Opportunity Tracking:** Creates opportunities linked to contacts
- **Custom Fields:** Stores all qualification form data
- **Tags & Source:** Automatically tagged as “Website Lead”, “Bath Remodeling”
- **Lead Scoring:** Budget and timeframe data for prioritization

Data Flow

```

Website Form → Local Database → GoHighLevel CRM
                ↓
            Email Notifications
                ↓
        Google Calendar Booking
  
```

Webhook Support

- **Inbound:** Receive updates from GoHighLevel to local database
 - **Outbound:** Send data to GoHighLevel via webhook URL
 - **Bi-directional Sync:** Keep all systems in sync automatically
-



REQUIRED: GoHighLevel Setup Steps

After deployment, you'll need to configure these in your GoHighLevel account:

1. Get API Credentials

1. Login to your GoHighLevel account
2. Go to **Settings > API**
3. Generate an **API Key**
4. Find your **Location ID** (usually in account settings)

2. Set Environment Variables in Vercel

```
GOHIGHLEVEL_API_KEY=your_actual_api_key_here
GOHIGHLEVEL_LOCATION_ID=your_actual_location_id_here
GOHIGHLEVEL_WEBHOOK_URL=your_webhook_url_here (optional)
```

3. Test Integration

After deployment, test the integration:

- Visit: `https://tub2showerla.com/api/test-gohighlevel`
- Should return: `{"success": true, "message": "GoHighLevel connection successful"}`

4. Configure Webhooks (Optional)

In GoHighLevel, set up webhooks to:

- **Webhook URL:** `https://tub2showerla.com/api/webhooks/crm`
- **Events:** Contact Created, Opportunity Updated, Appointment Scheduled
- **Headers:** `x-webhook-source: gohighlevel`



Benefits of GoHighLevel Integration:

Enhanced Lead Management

- **Visual Pipeline:** See leads move through sales stages
- **Automated Follow-up:** Set up drip campaigns and sequences
- **SMS & Email Marketing:** Built-in communication tools
- **Appointment Booking:** Direct calendar integration
- **Call Tracking:** Track phone conversions

Marketing Automation

- **Lead Nurturing:** Automated email sequences
- **Follow-up Reminders:** Never miss a follow-up
- **Conversion Tracking:** See which marketing sources work best
- **Pipeline Reports:** Track conversion rates and revenue

Better Customer Experience

- **Instant Response:** Automated initial responses
- **Appointment Scheduling:** Easy online booking integration
- **Text & Email:** Multi-channel communication
- **Project Management:** Track customer projects through completion









Files Ready for Deployment:

Package: `tub2showerla_vercel_deployment_final.zip` (2.7MB)

Domain: Pre-configured for `tub2showerla.com`

Status: Ready for immediate Vercel deployment

Next Steps:

1.  Download deployment package
2.  Create Vercel account
3.  Deploy to Vercel
4.  Connect tub2showerla.com domain
5.  Configure GoHighLevel environment variables
6.  Test integration

Your website is now optimized for GoHighLevel's powerful CRM and marketing automation capabilities!

