



Create



Projects / QA Testing Simulation - To Do List App / Reports

Sprint burndown chart

[> How to read this report](#)



Sprint

Login



Estimation field

Work item count



Date - July 21st, 2025 - July 28th, 2025

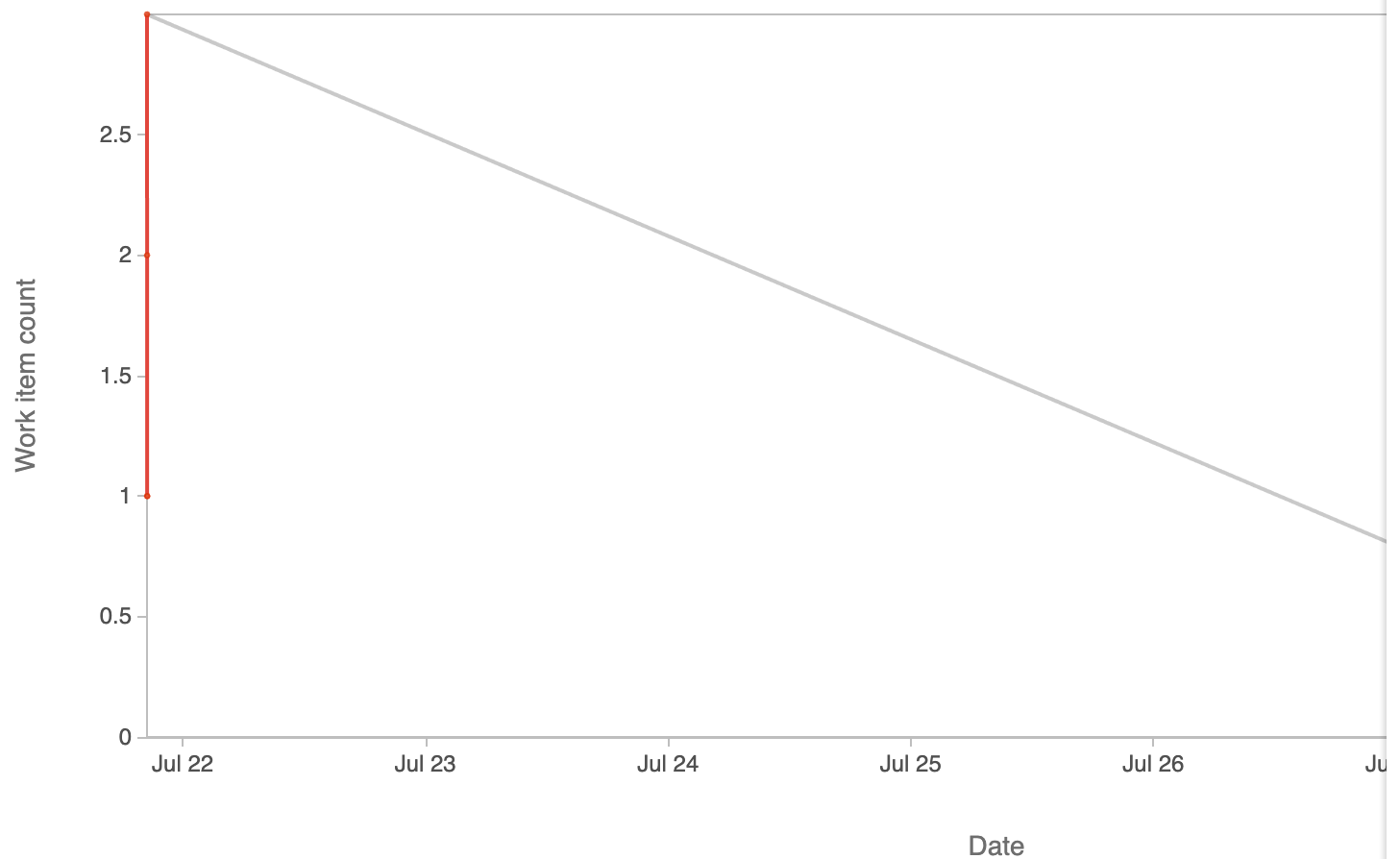
Sprint goal - Test login functionality

Remaining work

Number of work items left to complete this sprint

Guideline

Ideal burn rate



Report: Login

*Work item added after sprint start

Scope changes log

[View in All work navigator](#)


Date 	Key	Summary	Work type	Epic	Details of scope change	Change in estimation
--	-----	---------	-----------	------	-------------------------	----------------------



There have been no scope changes this sprint





Incomplete work items

[View in All work navigator](#)

Key	Summary	Work type	Epic	Status	Assignee	Work item count
QTS-9 	Task3 - Automation - Login Form Te...	<input checked="" type="checkbox"/> Task		TO ...		1

Completed work items

[View in All work navigator](#)

Key	Summary	Work type	Epic	Status	Assignee	Work item count
QTS-7 	Task1 - Manual Test - Successful Lo...	<input checked="" type="checkbox"/> Task		DONE		1
QTS-8 	Task2 - Manual Test - Invalid Passw...	<input checked="" type="checkbox"/> Task		DONE		1

Work items completed outside of sprint

Key	Summary	Work type	Epic	Status	Assignee	Work item count
-----	---------	-----------	------	--------	----------	-----------------



No work items have been completed outside of the sprint