

Filter by City

Filter by Room Type

All

All

May 22

Jun 22

Jul 22

W 19

W 20

W 21

W 22

W 23

W 24

W 25

W 26

W 27

W 28

W 29

W 30

W 31

Revenue

RevPar

DSRN

1.69bn

↑ 0.20 %

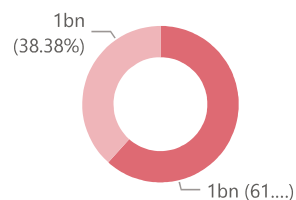
7.34K

↑ 0.20 %

2.53K

↑ 0.20 %

Revenue by category

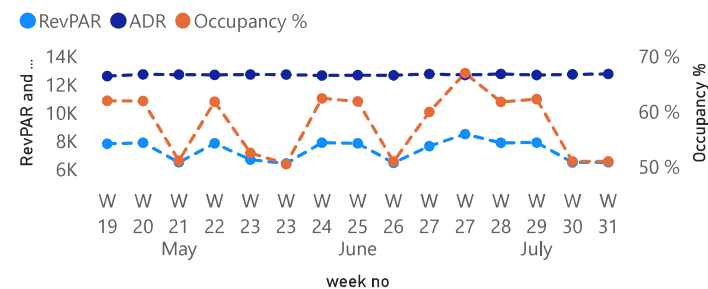


category

Luxury

Business

RevPAR, ADR and Occupancy % by Month and week no



Occupancy %

ADR

Realization %

57.8 %

↑ 0.01 %

12.7K

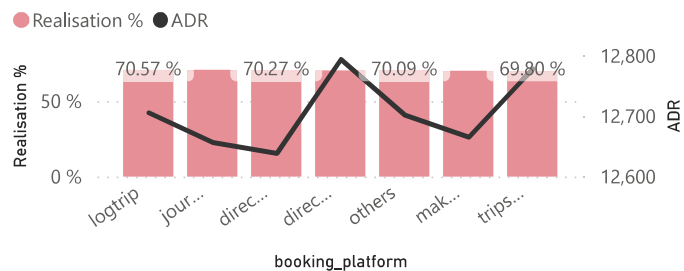
↑ 0.19 %

70.1 %

↓ -0.03 %

day_type	RevPAR	Occupancy %	ADR	Realisation %
Weekday	7,082.53	55.85 %	12,682.41	69.94 %
Weekend	7,971.63	62.64 %	12,725.49	70.59 %
Total	7,336.56	57.79 %	12,695.75	70.14 %

Realisation % and ADR by booking_platform



id	name	city	Revenue	RevPAR	OC %	ADR	DSRN	DBRN	DURN	Real %	Can %	Avg Rating
16558	Atliq Grands	Delhi	36M	7,525	65.81 %	11,436	52	34	24	70.01 %	25.08 %	4.25
16559	Atliq Exotica	Mumbai	117M	10,629	65.85 %	16,141	121	80	56	70.39 %	24.63 %	4.32
16560	Atliq City	Delhi	54M	6,281	53.61 %	11,714	95	51	36	71.20 %	24.03 %	3.01
16561	Atliq Blu	Delhi	57M	8,612	65.66 %	13,115	73	48	33	69.85 %	25.56 %	4.28
16562	Atliq Bay	Delhi	56M	6,254	53.40 %	11,712	98	52	36	69.34 %	25.24 %	3.07
16563	Atliq Palace	Delhi	88M	8,269	66.25 %	12,480	117	78	54	70.02 %	25.19 %	4.27
17558	Atliq Grands	Mumbai	74M	7,953	53.60 %	14,839	102	55	38	69.91 %	25.67 %	3.05
17559	Atliq Exotica	Mumbai	93M	10,107	66.09 %	15,293	101	67	47	70.81 %	24.04 %	4.32
17560	Atliq City	Mumbai	87M	7,763	53.07 %	14,629	123	65	45	69.51 %	25.12 %	3.04
17561	Atliq Blu	Mumbai	73M	9,447	66.19 %	14,271	85	56	39	70.14 %	24.41 %	4.30
17562	Atliq Bay	Mumbai	51M	6,803	44.86 %	15,167	83	37	26	69.60 %	25.44 %	2.37
17563	Atliq Palace	Mumbai	100M	10,592	66.13 %	16,016	104	69	49	70.67 %	24.38 %	4.29
17564	Atliq Seasons	Mumbai	65M	7,397	44.57 %	16,597	97	43	31	70.59 %	24.81 %	2.30
18558	Atliq Grands	Hyderabad	46M	5,514	53.38 %	10,331	91	49	34	69.73 %	25.07 %	3.06
18559	Atliq Exotica	Hyderabad	47M	4,061	44.57 %	9,111	128	57	40	70.57 %	24.33 %	2.33
18560	Atliq City	Hyderabad	60M	6,068	66.07 %	9,185	109	72	51	70.91 %	24.13 %	4.26
18561	Atliq Blu	Hyderabad	55M	5,679	65.46 %	8,676	107	70	49	70.36 %	24.27 %	4.25
18562	Atliq Bay	Hyderabad	68M	6,216	65.81 %	9,446	121	80	56	70.20 %	24.68 %	4.31
Total			1688M	7,337	57.79 %	12,696	2,528	1,461	1,025	70.14 %	24.84 %	3.62