


o au au



Flavia Bernardes



o au au

Aqui você vai encontrar coisas...

Para colorir

Para praticar o A, E, I, O, U

Para conectar

Para escrever a historinha do au au




A historinha é toda feita com vogais e não possui pontuação, para facilitar um primeiro contato da criança com o processo de alfabetização.

Muito obrigada pelo download! Espero que goste do au au e que ele traga tantas alegrias para você, como trouxe para mim.



Flavia Bernardes







a



l




i


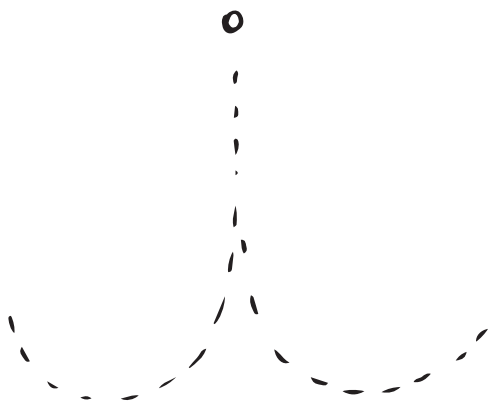

o




u






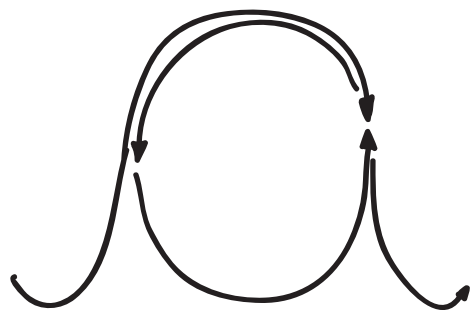




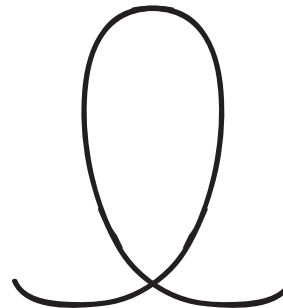





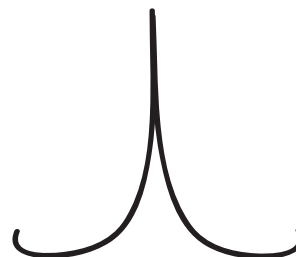



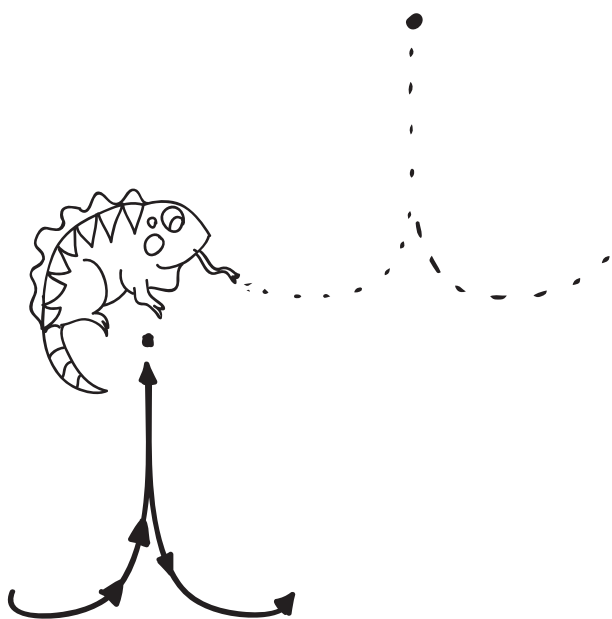








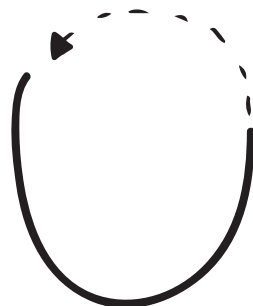
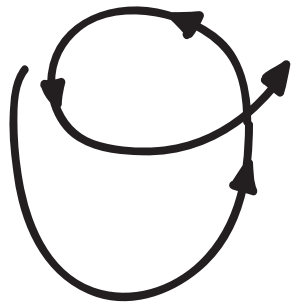







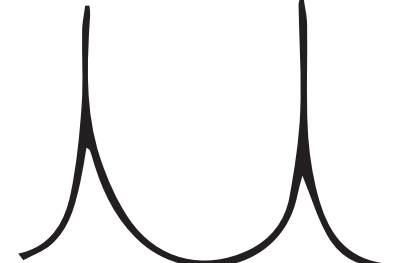

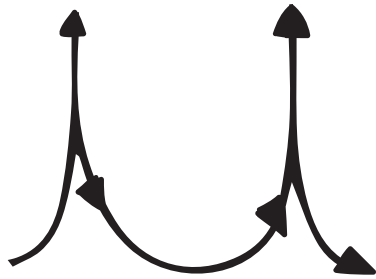





















o
l
i
o
u



oauau oauau oauau


oauau oauau oauau

oauau oauau oauau




oauau

io



o o o o o o o o o o

e e e e e e e e e e



al

al al al al

