

PN: Ranking is based on percentage of claims outstanding beyond TAT of total outstanding for date 01/02/2022

Lower % outstanding is better rank . (DOA - Date Of Admission ,LDR - Last Document Received).

RANK ON > THAN 1MONTH LDR

RANK	01 MDI HO
1	HO_Account
2	HO_CLAIMS
3	SAIL
4	CRM
5	HO_IT
6	HO_Enrollment

RANK	02 Main
1	KOLKATA
2	CHENNAI
3	DELHI
4	BARODA
5	MUMBAI
6	SURAT
7	PUNE
8	AHMEDABAD
9	IBA
10	NAGPUR

RANK	03 Other
1	JAIPUR
2	PATNA
3	SATARA
4	AMRAVATI
5	CA POLICIES
6	ASANSOL
7	KOLHAPUR
8	AURANGABAD
9	BHOPAL
10	NASHIK
11	INDORE
12	NANDED
13	HYDERABAD
14	BANGALORE
15	KOCHI
16	GOA
17	COIMBATORE
18	RAIPUR
19	DEHRADUN

RANK ON > 1 MONTH DOA

RANK	01 MDI HO
1	SAIL
2	CRM
3	HO_CLAIMS
4	HO_Account
5	HO_Enrollment

RANK	02 Main
1	KOLKATA
2	DELHI
3	CHENNAI
4	SURAT
5	MUMBAI
6	AHMEDABAD
7	BARODA
8	PUNE
9	IBA
10	NAGPUR

RANK	03 Other
1	JAIPUR
2	ASANSOL
3	AURANGABAD
4	PATNA
5	CA POLICIES
6	KOLHAPUR
7	NANDED
8	SATARA
9	GOA
10	AMRAVATI
11	BHOPAL
12	NASHIK
13	HYDERABAD
14	INDORE
15	BANGALORE
16	KOCHI
17	COIMBATORE
18	RAIPUR
19	DEHRADUN

RANK ON > 3 MONTH FIRST INTIMATION

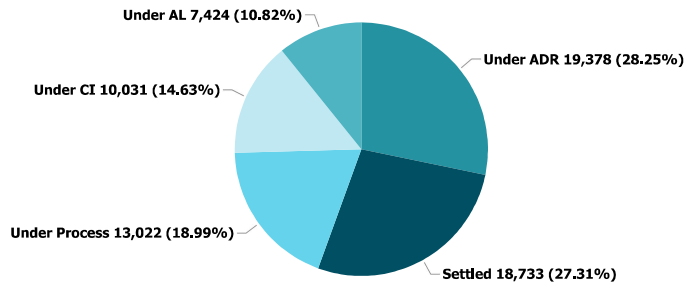
RANK	01 MDI HO
1	HO_CLAIMS
2	HO_Account
3	SAIL
4	CRM
5	HO_IT
6	HO_Enrollment

RANK	02 Main
1	BARODA
2	KOLKATA
3	SURAT
4	CHENNAI
5	IBA
6	MUMBAI
7	AHMEDABAD
8	DELHI
9	PUNE
10	NAGPUR

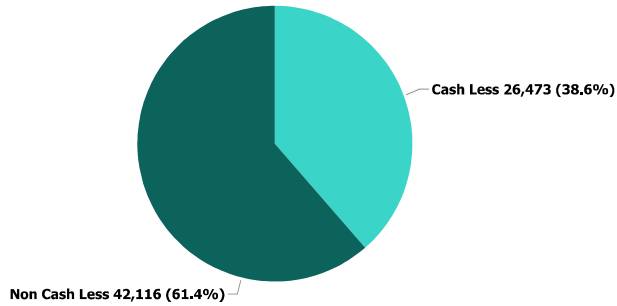
RANK	03 Other
1	ASANSOL
2	CA POLICIES
3	AMRAVATI
4	AURANGABAD
5	HYDERABAD
6	NANDED
7	BHOPAL
8	PATNA
9	COIMBATORE
10	INDORE
11	SATARA
12	NASHIK
13	KOLHAPUR
14	BANGALORE
15	GOA
16	MOHALI
17	KOCHI
18	RAIPUR
19	LUCKNOW
20	DEHRADUN

BRANCH TYPE	# OS CLAIMS	% OS CLAIMS	% CUMULATIVE OS CLAIMS	# OS CLAIMS > 1_MONTH_DOA	% OS CLAIMS > 1_MONTH_DOA	RANK ON % OS CLAIMS > 1_MONTH_DOA	# OS CLAIMS > 1_MONTH_LDR	% OS CLAIMS > 1_MONTH_LDR	RANK ON % OS CLAIMS > 1_MONTH_LDR	# OS CLAIMS > 3_MONTHS_FIRST_INTIMATION	% OS CLAIMS > 3_MONTHS_FIRST_INTIMATION	RANK ON % OS CLAIMS > 3_MONTHS_FIRST_INTIMATION
01 MDI HO	37,275	54.35%	54.35%	36,101	96.0%	5	20,958	72.8%	6	7,826	41.6%	6
01-HO_Account	16,757	24.43%	24.43%	16,682	99.6%	4	8,648	51.6%	1	3,968	23.7%	2
02-HO_CLAIMS	13,656	19.91%	44.34%	13,120	96.1%	3	7,168	52.5%	2	1,543	11.3%	1
03-CRM	3,016	4.40%	48.74%	2,784	92.3%	2	2,235	74.1%	4	964	32.0%	4
04-SAIL	2,765	4.03%	52.77%	2,434	88.0%	1	1,956	70.7%	3	751	27.2%	3
05-HO_IT	1,080	1.57%	54.34%	1,080	100.0%	5	950	88.0%	5	599	55.5%	5
06-HO_Enrollment	1	0.00%	54.35%	1	100.0%	5	1	100.0%	6	1	100.0%	6
02 Main	26,518	38.66%	93.01%	23,994	89.9%	10	19,612	72.8%	10	6,618	25.1%	10
01-MUMBAI	6,562	9.57%	63.91%	5,914	90.1%	5	4,760	72.5%	5	1,535	23.4%	6
02-IBA	5,323	7.76%	71.67%	4,998	93.9%	9	4,177	78.5%	9	1,241	23.3%	5
03-AHMEDABAD	3,132	4.57%	76.24%	2,823	90.1%	6	2,410	76.9%	8	834	26.6%	7
04-PUNE	2,980	4.34%	80.58%	2,718	91.2%	8	2,258	75.8%	7	852	28.6%	9
05-DELHI	2,317	3.38%	83.96%	2,001	86.4%	2	1,607	69.4%	3	660	28.5%	8
06-SURAT	1,519	2.21%	86.18%	1,358	89.4%	4	1,137	74.9%	6	348	22.9%	3
07-CHENNAI	1,323	1.93%	88.11%	1,156	87.4%	3	871	65.8%	2	304	23.0%	4
08-KOLKATA	1,281	1.87%	89.97%	1,099	85.8%	1	803	62.7%	1	208	16.2%	2
09-NAGPUR	1,124	1.64%	91.61%	1,057	94.0%	10	913	81.2%	10	503	44.8%	10
10-BARODA	957	1.40%	93.01%	870	90.9%	7	676	70.6%	4	133	13.9%	1
03 Other	4,796	6.99%	100.00%	4,363	90.1%	19	3,670	77.5%	19	1,483	37.8%	20
01-HYDERABAD	926	1.35%	94.36%	842	90.9%	13	723	78.1%	13	214	23.1%	5
02-KOCHI	876	1.28%	95.63%	823	93.9%	16	697	79.6%	15	352	40.2%	17
03-BANGALORE	580	0.85%	96.48%	535	92.2%	15	460	79.3%	14	228	39.3%	14
04-COIMBATORE	454	0.66%	97.14%	428	94.3%	17	370	81.5%	17	131	28.9%	9
05-NASHIK	440	0.64%	97.78%	395	89.8%	12	330	75.0%	10	151	34.3%	12
06-INDORE	430	0.63%	98.41%	391	90.9%	14	323	75.1%	11	135	31.4%	10
07-BHOPAL	398	0.58%	98.99%	357	89.7%	11	294	73.9%	9	107	26.9%	7
08-CA POLICIES	373	0.54%	99.53%	307	82.3%	5	238	63.8%	5	41	11.0%	2
09-RAIPUR	74	0.11%	99.64%	72	97.3%	18	66	89.2%	18	43	58.1%	18
10-GOA	66	0.10%	99.74%	59	89.4%	9	53	80.3%	16	26	39.4%	15
11-PATNA	50	0.07%	99.81%	41	82.0%	4	26	52.0%	2	14	28.0%	8
12-KOLHAPUR	32	0.05%	99.86%	28	87.5%	6	23	71.9%	7	12	37.5%	13
13-SATARA	27	0.04%	99.90%	24	88.9%	8	15	55.6%	3	9	33.3%	11
14-AMRAVATI	19	0.03%	99.93%	17	89.5%	10	11	57.9%	4	4	21.1%	3
15-AURANGABAD	18	0.03%	99.95%	14	77.8%	3	13	72.2%	8	4	22.2%	4
16-NANDED	17	0.02%	99.98%	15	88.2%	7	13	76.5%	12	4	23.5%	6
17-LUCKNOW	5	0.01%	99.98%	5	100.0%	19	5	100.0%	19	4	80.0%	19
17-MOHALI	5	0.01%	99.99%	5	100.0%	19	5	100.0%	19	2	40.0%	16
18-ASANSOL	3	0.00%	100.00%	2	66.7%	2	2	66.7%	6			1
19-DEHRADUN	2	0.00%	100.00%	2	100.0%	19	2	100.0%	19	2	100.0%	20
20-KANPUR	1	0.00%	100.00%	1	100.0%	19	1	100.0%	19			1
21-JAIPUR			100.00%			1			1			1
21-RANCHI			100.00%			1			1			1
Total	68,589	100.00%	100.00%	64,458	91.0%	19	44,240	75.5%	19	15,927	34.8%	20

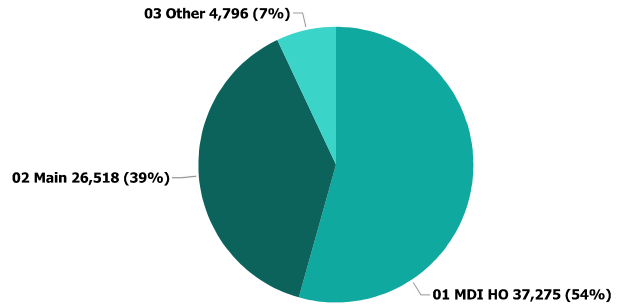
TOTAL OUTSTANDING CLAIMS BY HEAD



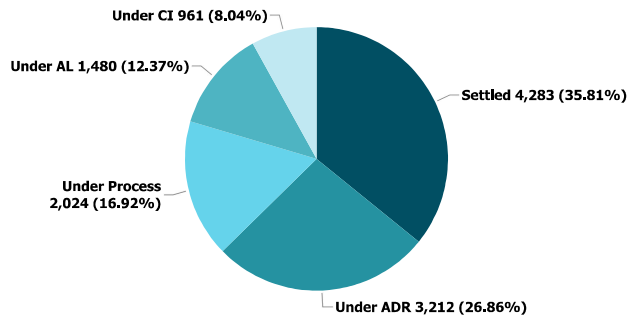
OUTSTANDING CLAIMS BY ACTUAL LOSS TYPE



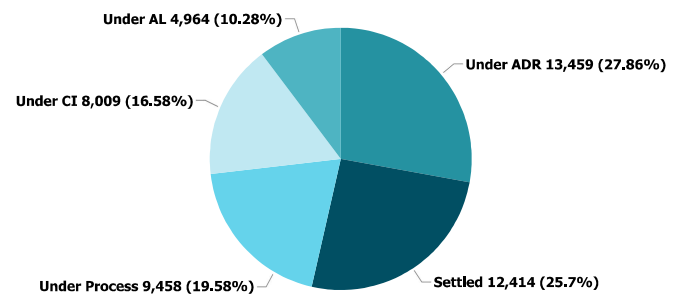
OUTSTANDING CLAIMS BY BRANCH TYPE



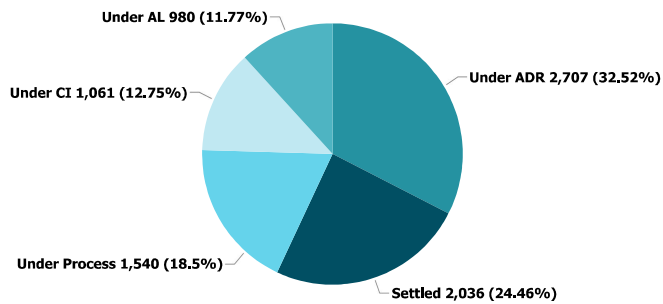
MDI_HO Outstanding Claims by Head



Main Branches Outstanding Claims by Head

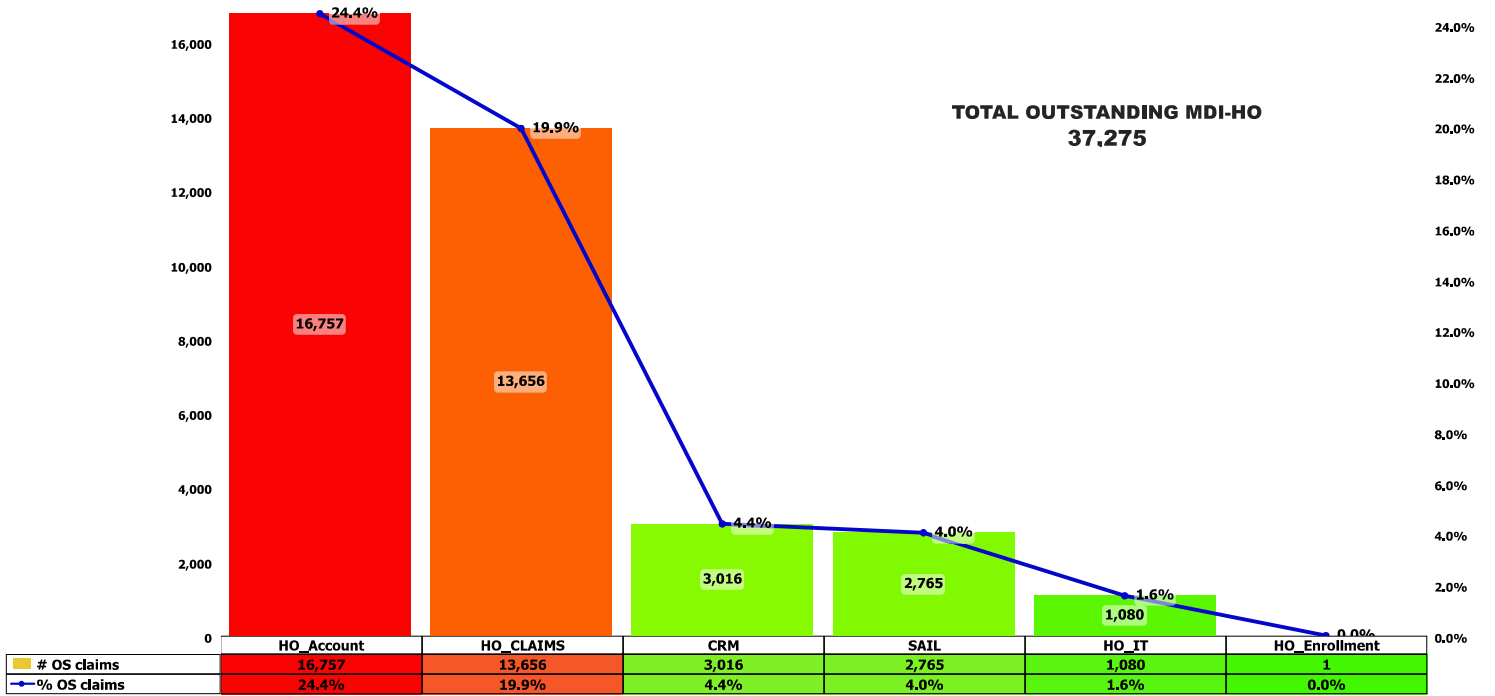


Other Branches Outstanding Claims by Head

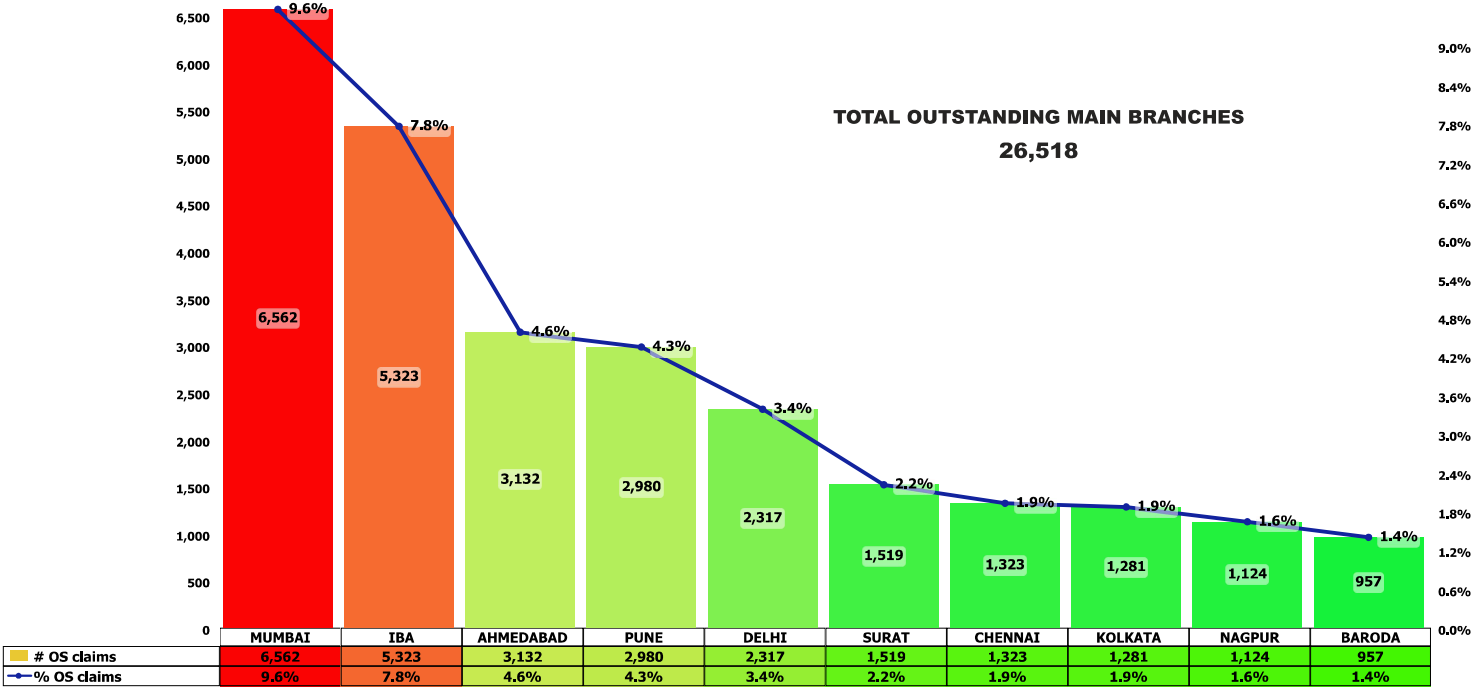


ADR Break up	01 MDI HO	02 Main	03 Other	Total
Under ADR - Hospital	36			36
Under ADR - Hospital (for SAIL reimbursement)	235			235
Under ADR - Hospital (Cash Less)	167	515	131	813
Under ADR - IC Investigation	327	542	142	1,011
Under ADR - IC_Closure Approval	47	271	94	412
Under ADR - IC_CPS Approval	35	274	21	330
Under ADR - IC_CRS Approval	281	2,778	443	3,502
Under ADR - IC_Other Than above	126	1,225	270	1,621
Under ADR - Patient	1,678	6,897	1,341	9,916
Under ADR-ECS	280	957	265	1,502
Total	3,212	13,459	2,707	19,378

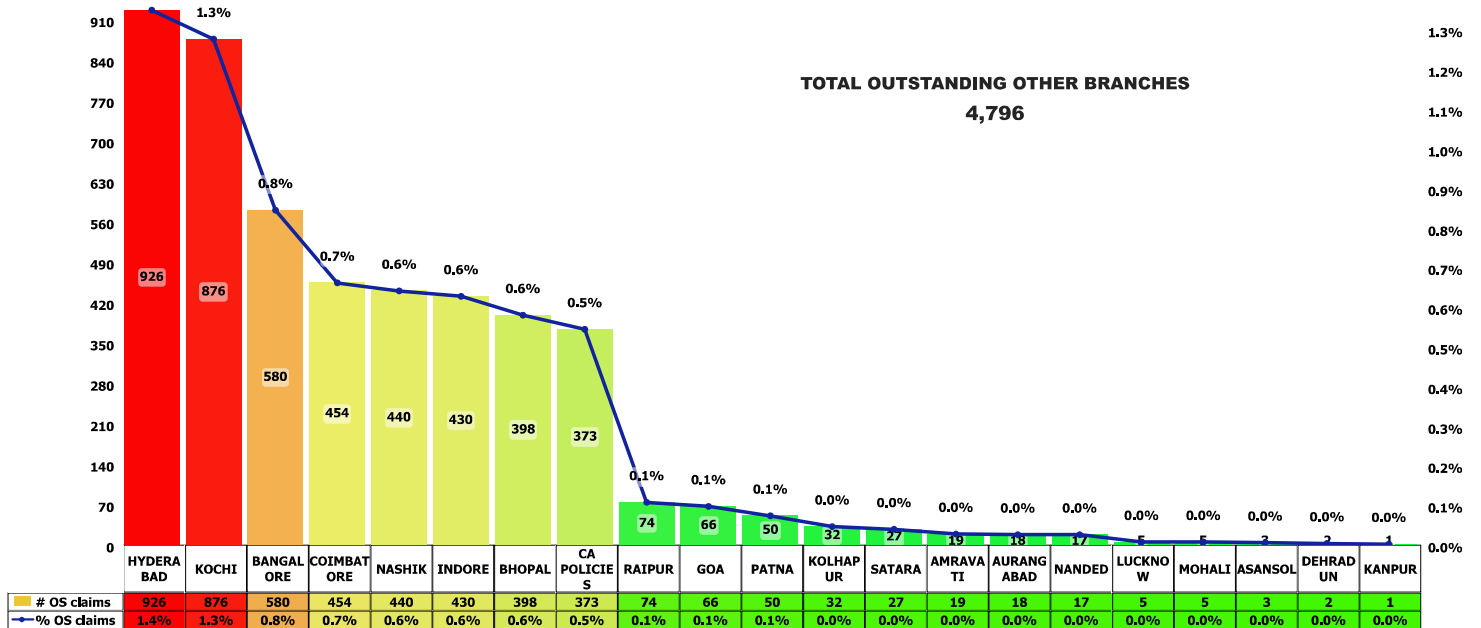
TOTAL OS OF MDI-HO



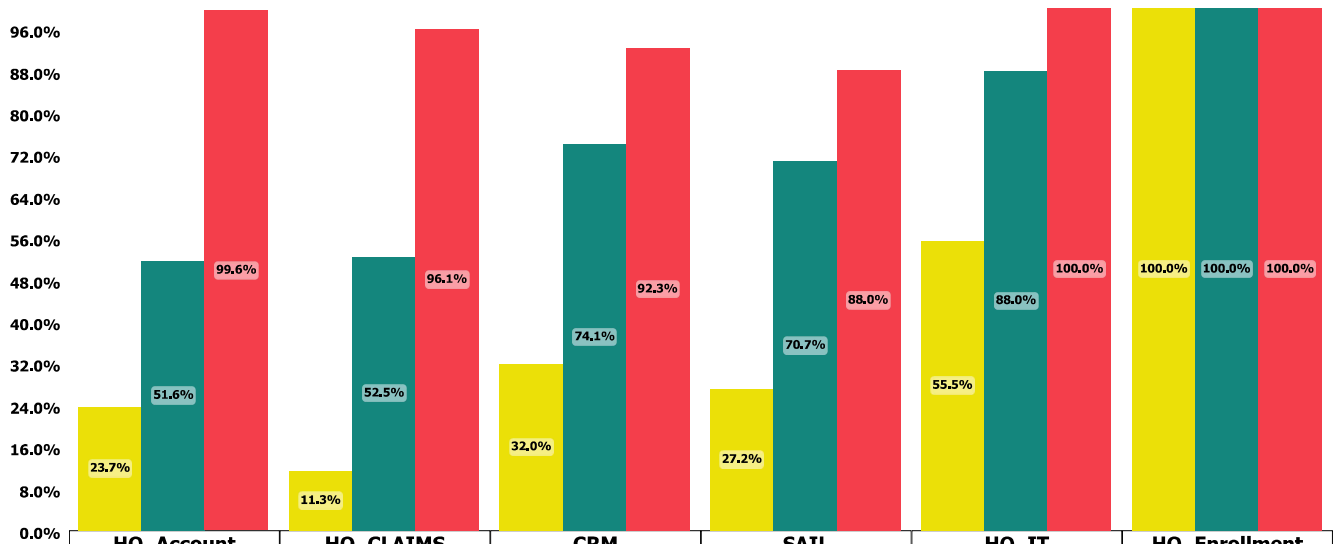
TOTAL OS OF MAIN BRANCH



TOTAL OS OF OTHER BRANCHES

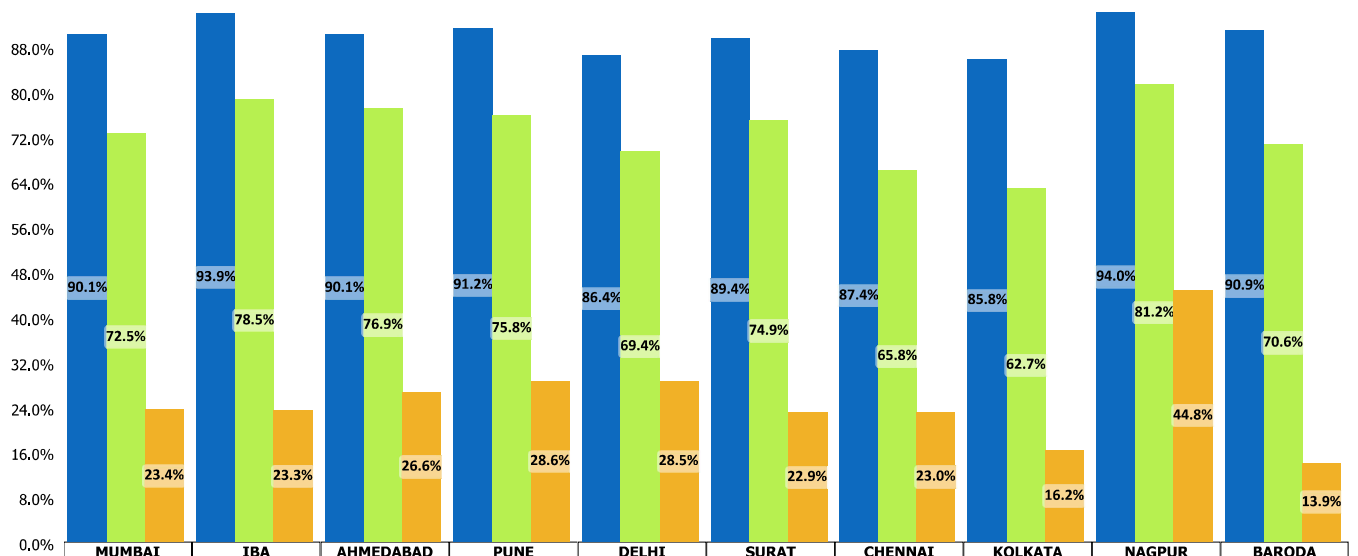


MDI-HO OUTSTANDING STATS



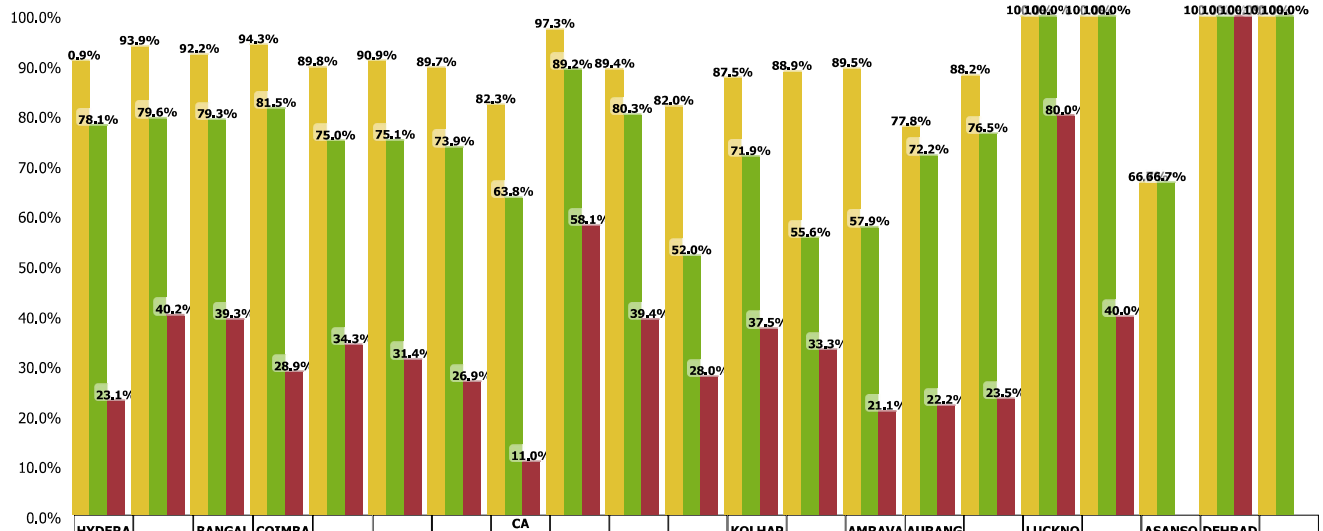
	HO_Account	HO_CLAIMS	CRM	SAIL	HO_IT	HO_Enrollment
# OS Claims	16,757	13,656	3,016	2,765	1,080	1
% OS CLAIMS > 3_MONTHS_FIRST_INTIMATION	23.7%	11.3%	32.0%	27.2%	55.5%	100.0%
% OS CLAIMS > 1_MONTH_LDR	51.6%	52.5%	74.1%	70.7%	88.0%	100.0%
% OS CLAIMS > 1_MONTH_DOA	99.6%	96.1%	92.3%	88.0%	100.0%	100.0%

MAIN BRANCHES OUTSTANDING STATS



# OS CLAIMS	MUMBAI	IBA	AHMEDABAD	PUNE	DELHI	SURAT	CHENNAI	KOLKATA	NAGPUR	BARODA
% OS CLAIMS > 1 MONTH DOA	90.1%	93.9%	90.1%	91.2%	86.4%	89.4%	87.4%	85.8%	94.0%	90.9%
% OS CLAIMS > 1 MONTH LDR	72.5%	78.5%	76.9%	75.8%	69.4%	74.9%	65.8%	62.7%	81.2%	70.6%
% OS CLAIMS > 3 MONTHS FIRST INTIMATION	23.4%	23.3%	26.6%	28.6%	28.5%	22.9%	23.0%	16.2%	44.8%	13.9%

OTHER BRANCHES OUTSTANDING STATS



# OS CLAIMS	926	876	580	454	440	430	398	373	74	66	50	32	27	19	18	17	5	5	3	2	1
% OS CLAIMS > 1 MONTH DOA	90.9%	93.9%	92.2%	94.3%	89.8%	90.9%	89.7%	82.3%	97.3%	89.4%	82.0%	87.5%	88.9%	89.5%	77.8%	88.2%	100.0%	100.0%	66.7%	100.0%	100.0%
% OS CLAIMS > 1 MONTH LDR	78.1%	79.6%	79.3%	81.5%	75.0%	75.1%	73.9%	63.8%	89.2%	80.3%	52.0%	71.9%	55.6%	57.9%	72.2%	76.5%	100.0%	100.0%	66.7%	100.0%	100.0%
% OS CLAIMS > 3 MONTHS_FIRST_INTIMATION	23.1%	40.2%	39.3%	28.9%	34.3%	31.4%	26.9%	11.0%	58.1%	39.4%	28.0%	37.5%	33.3%	21.1%	22.2%	23.5%	80.0%	40.0%	-	100.0%	-