

Credit Card Transaction Report

Revenue
57M

Transaction
46M

Total Interest
8M

Count
667K

card_category	Sum of Revenue	Sum of total_trans_amt	Sum of interest_earned
Blue	47188612	37840749	6614173
Silver	5659109	4647596	821923
Gold	2533682	2091362	384755
Platinum	1135608	953314	161629
Total	56517011	45533021	7982480

F M

Gold

Silver

Blue

Platinum

Week Start Date

All

Q4

Q3

Q2

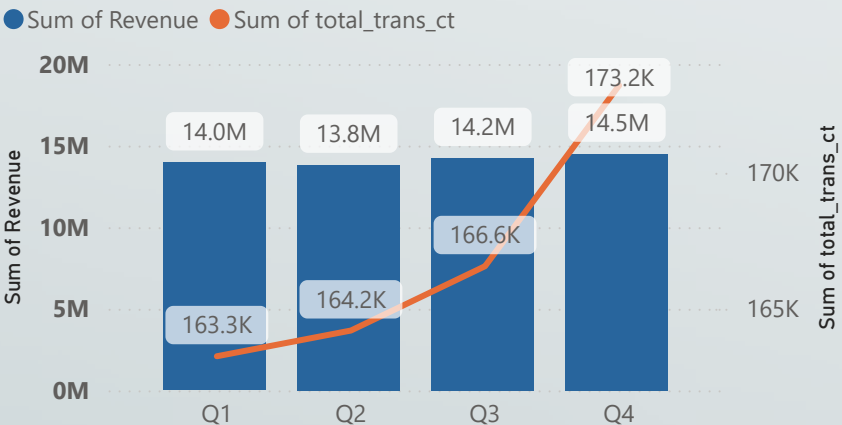
Q1

Low

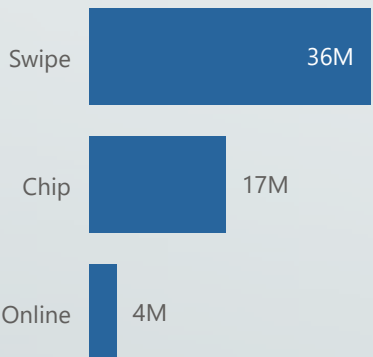
Mid

High

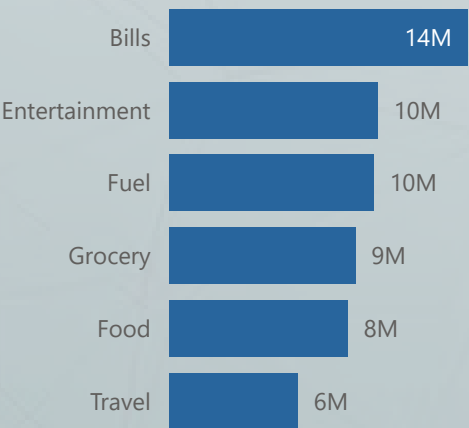
QTR Revenue And Total Trans Cpunt



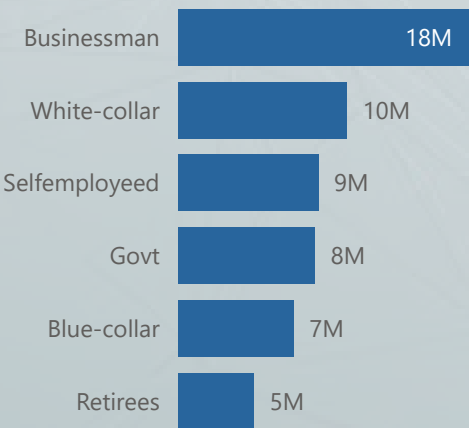
Revenue By Use Chip Type



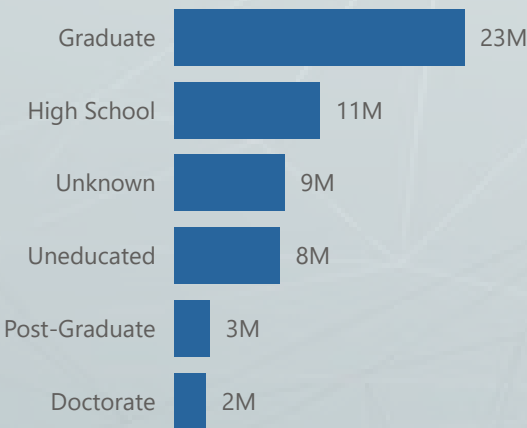
Revenue By Expenditure Type



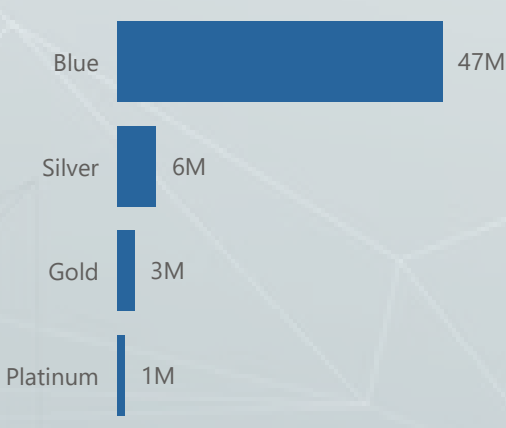
Revenue By Job



Revenue By Education



Revenue By Card Type



Credit Card Customer Report

Revenue

57M

Total Interest

8M

Avg. Income

57.09...

CSC

3.19

F

M

Gold

Silver

Blue

Platinum

Week Start Date

All



Q4

Q3

Q2

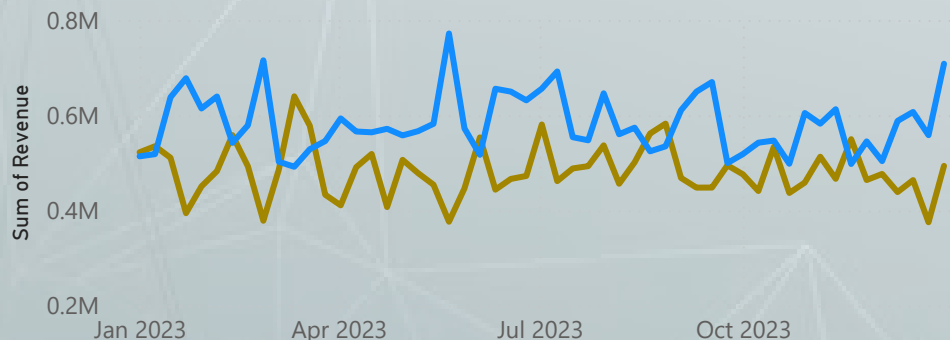
Q1

Swipe

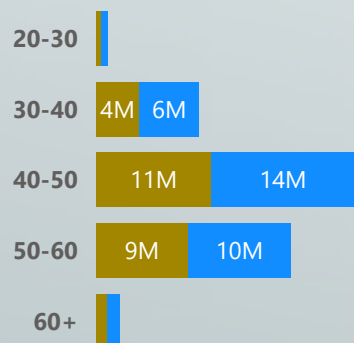
Online

Chip

Sum of Revenue by Over The Time

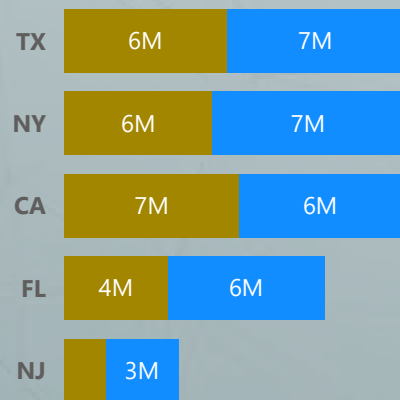


Revenue By Age Group

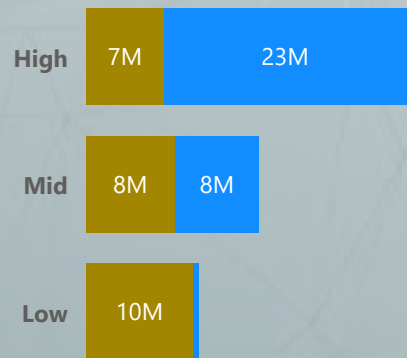


customer_job	Sum of Revenue	Sum of income	Sum of interest_earned
Businessman	17697472	190350431	2584604
White-collar	10283124	105618475	1464691
Govt	8335534	90834727	1182231
Selfemployeed	8542826	77659931	1141510
Blue-collar	7040606	73516911	967751
Retirees	4617448	49619308	641692
Total	56517011	587599783	7982480


Revenue By Top 5 State




Revenue By Income Group



Revenue By Dependent Count



Revenue By Dependent Count



Revenue By Education Level

