



HOSPITAL EMERGENCY ROOM DASHBOARD

MONTHLY VIEW

Feb 2024

Year

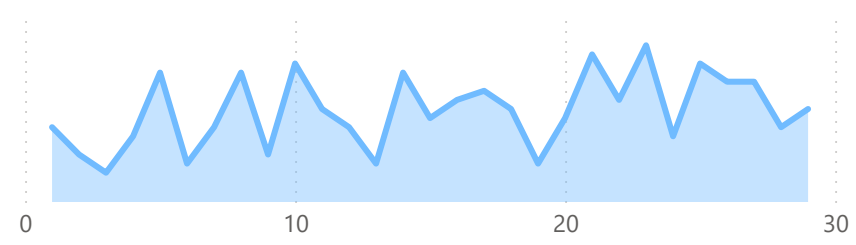
2024

Month name

Feb

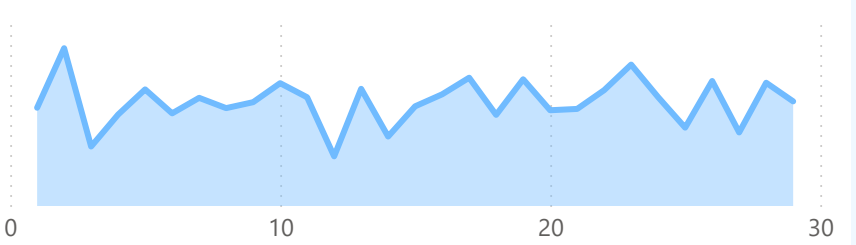
No. of Patients

429



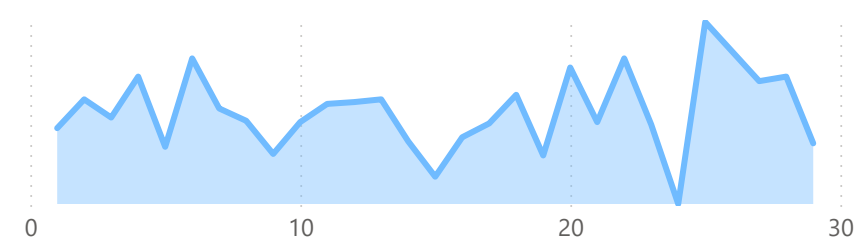
Avg Wait Time

36.7 Min



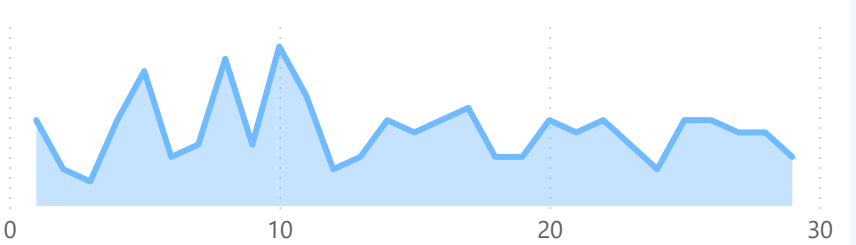
Patient Satisfaction Score

4.72



No. of Patient Referred

179



Monthly View

Consolidated View

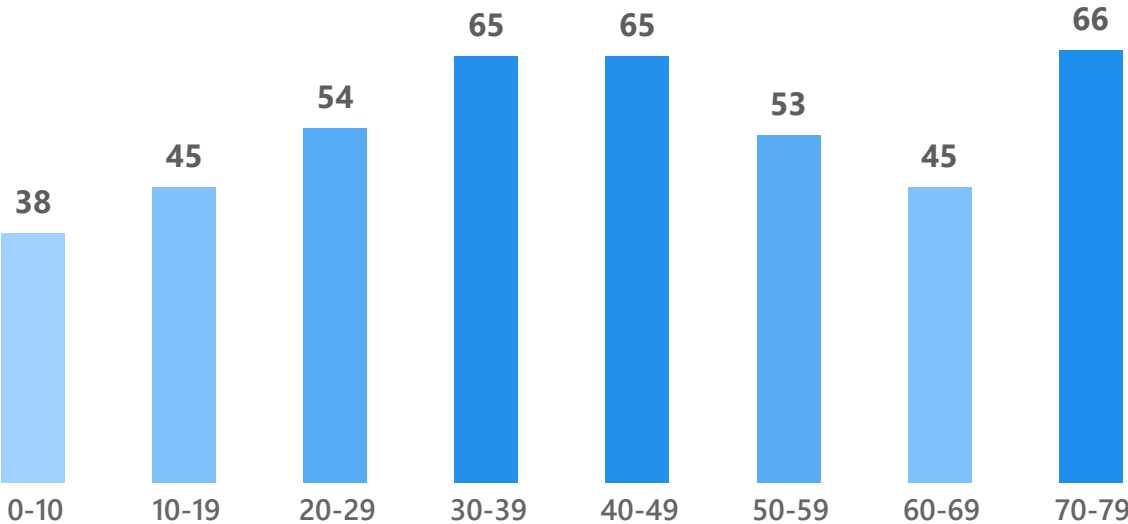
Patient view

Patient Admission Status

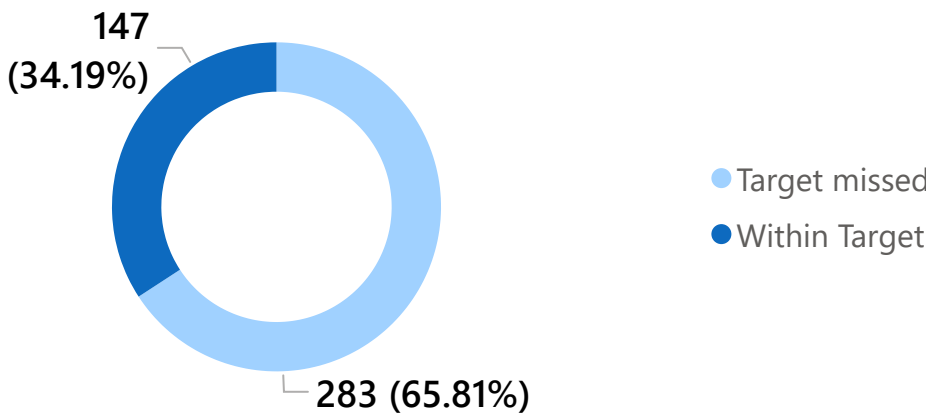
Admission Status	No of Patient	% of Total
------------------	---------------	------------

Admitted	224	52.21%	<div></div>
Not Admitted	206	48.02%	<div></div>

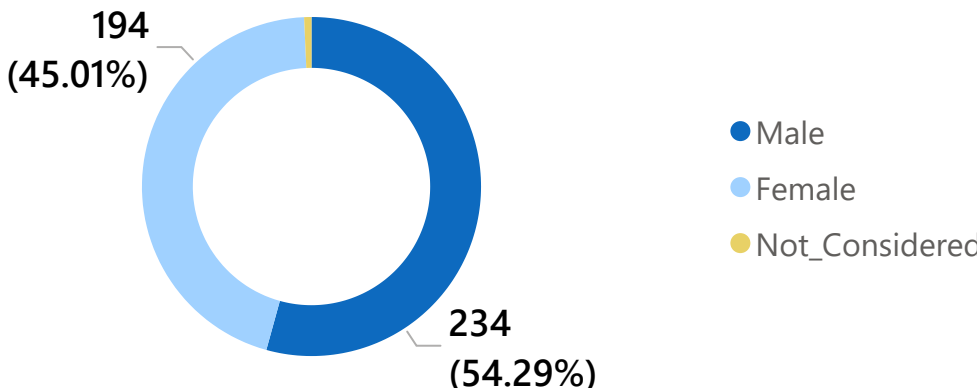
No of Patient by Age Group



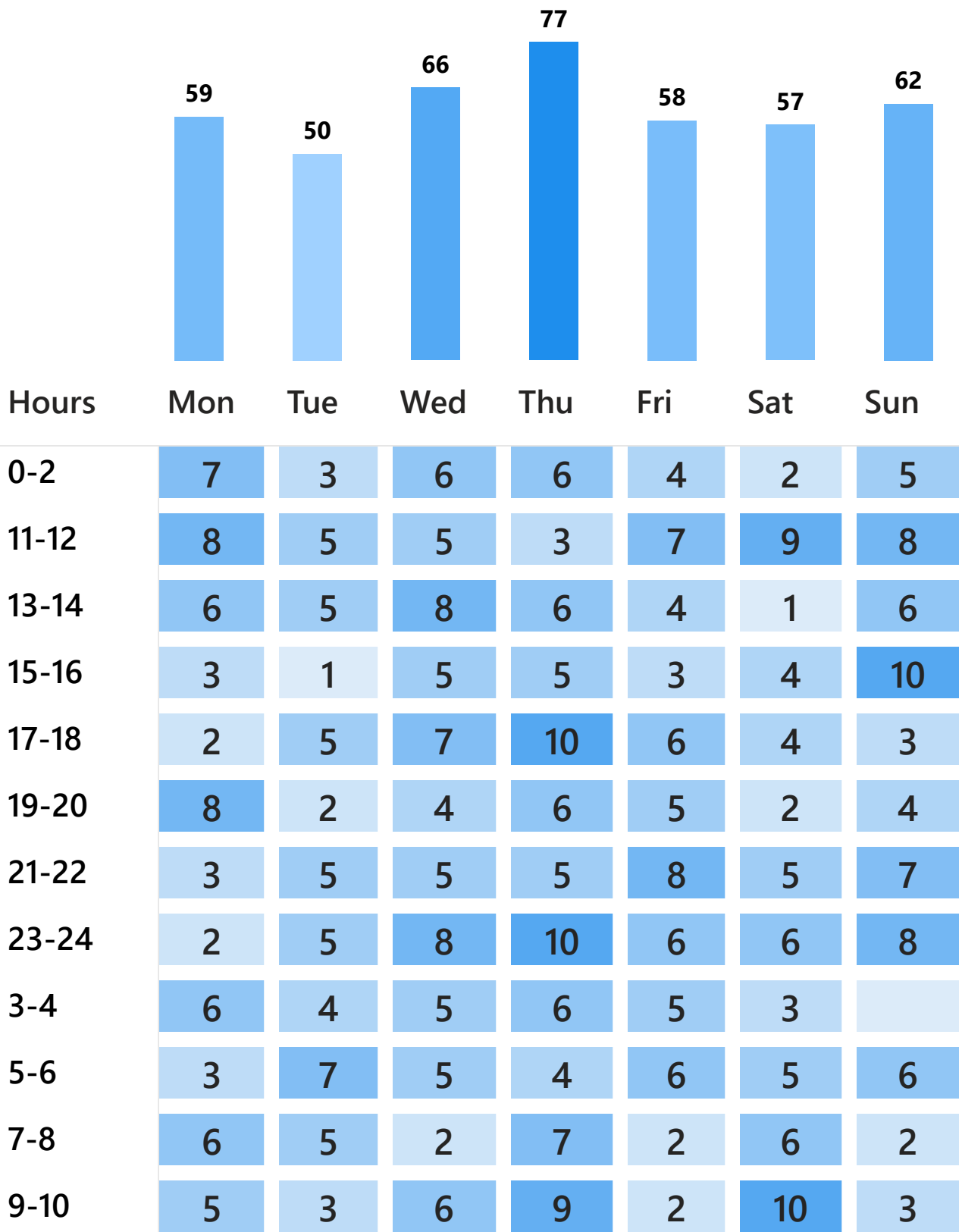
% of Patients Seen Within 30mins



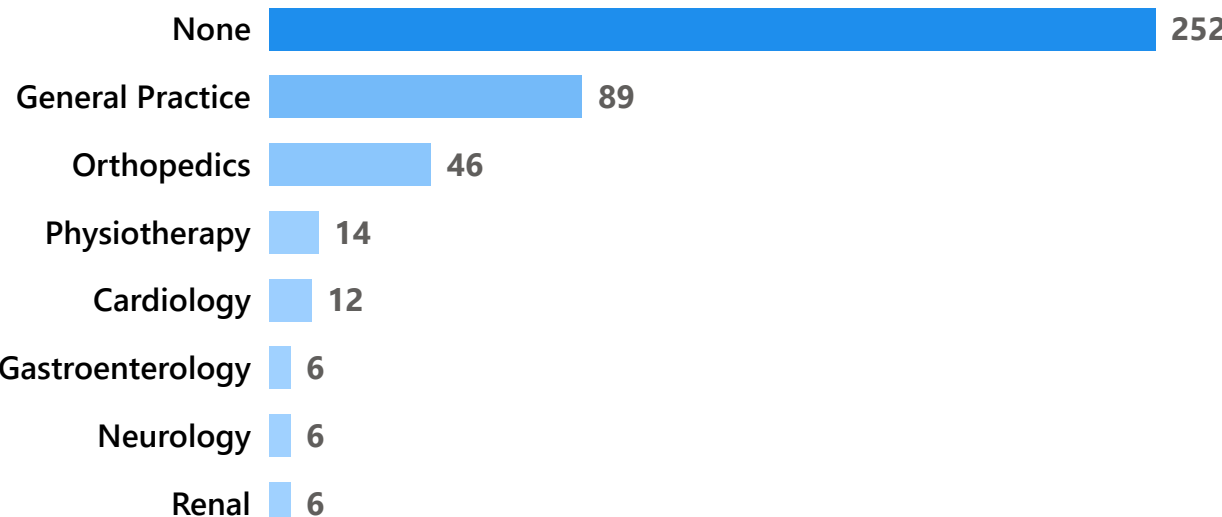
% of Patients By Gender



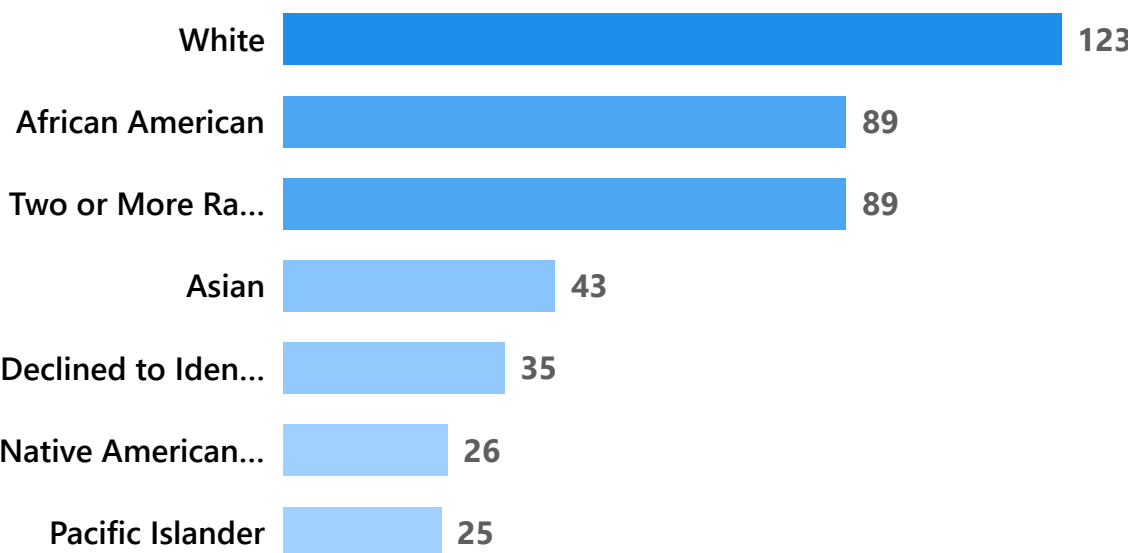
No of Patients by Day and Hour



No of Patient by Department Referral



No of Patient by Patient Race





HOSPITAL EMERGENCY ROOM DASHBOARD

CONSOLIDATED VIEW

01-04-2023

30-10-2024

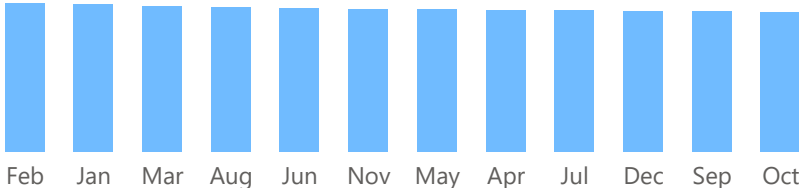
No. of Patients

9176



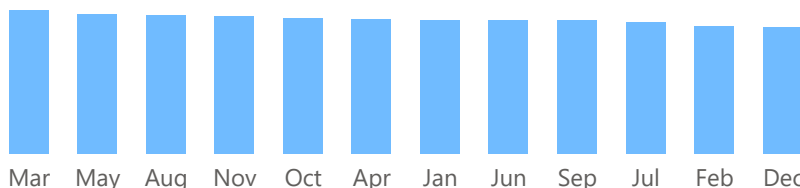
Avg Wait Time

35.3 Min



Patient Satisfaction Score

4.99



No. of Patient Referred

3816



Monthly View

Consolidated View

Patient view

Patient Admission Status

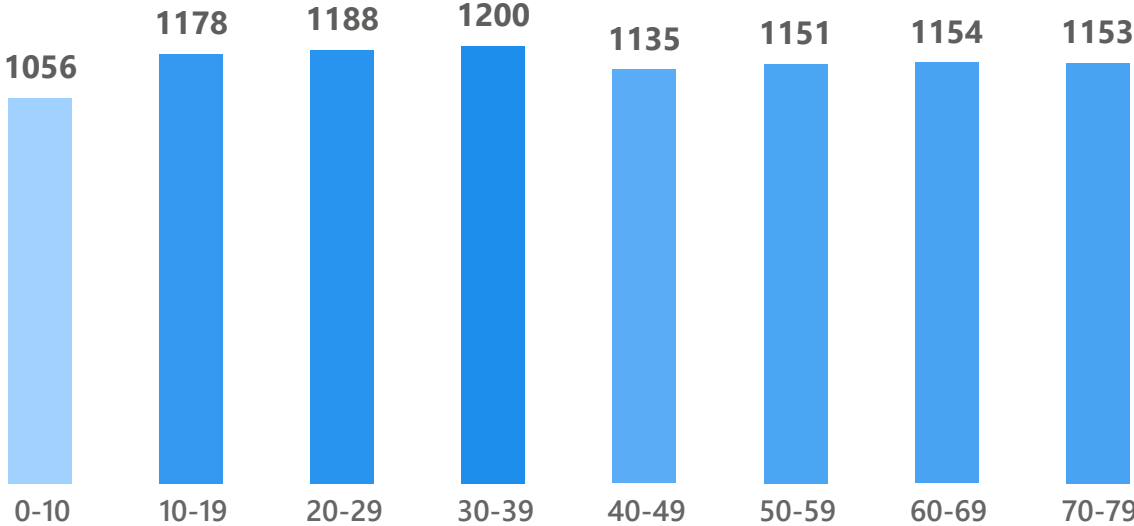
Admission Status No of Patient % of Total

Admitted 4604 50.17%

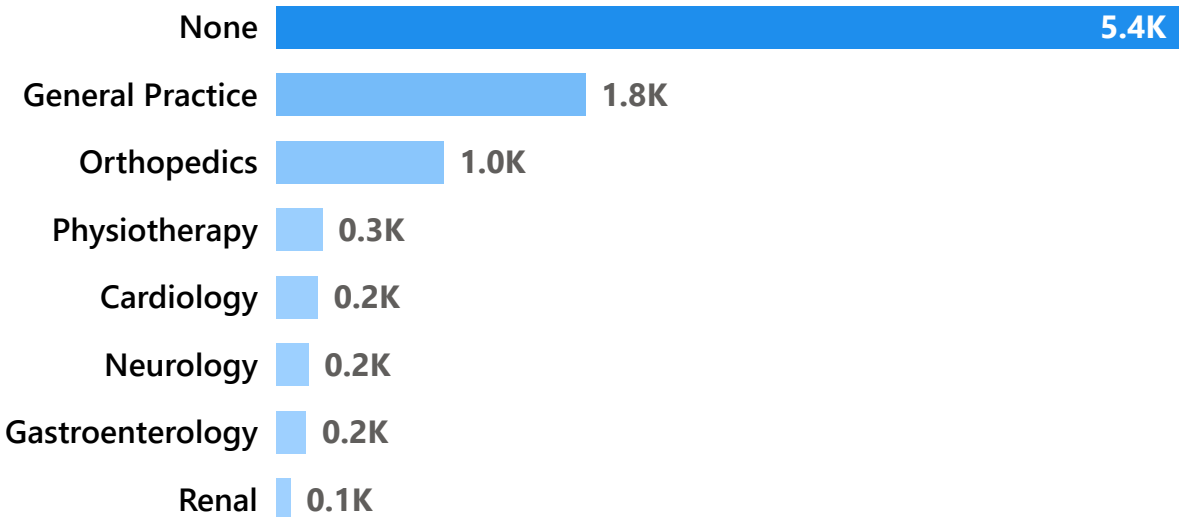
Not Admitted 4592 50.04%



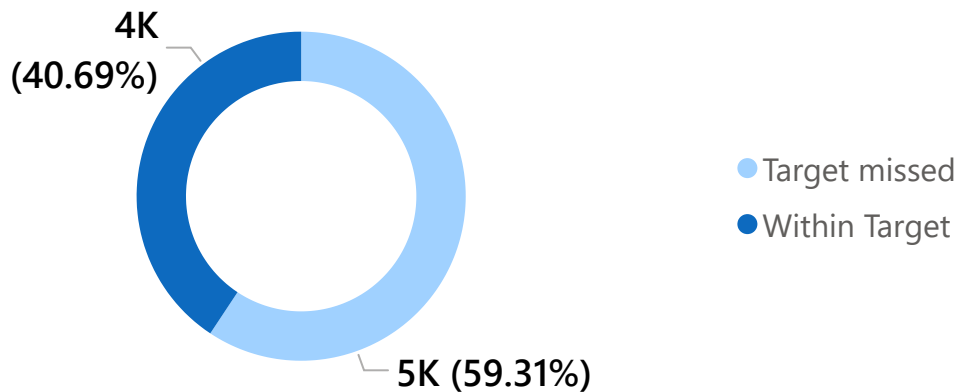
No of Patient by Age Group



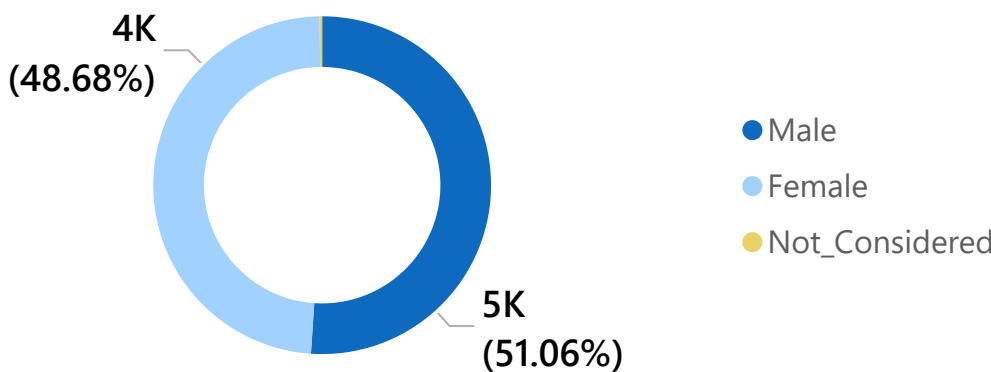
No of Patient by Department Referral



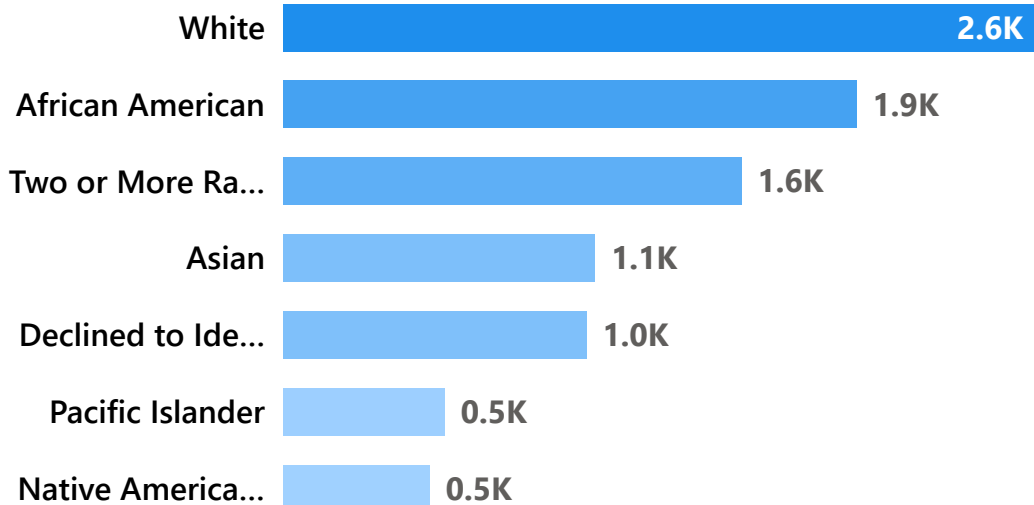
% of Patients Seen Within 30mins



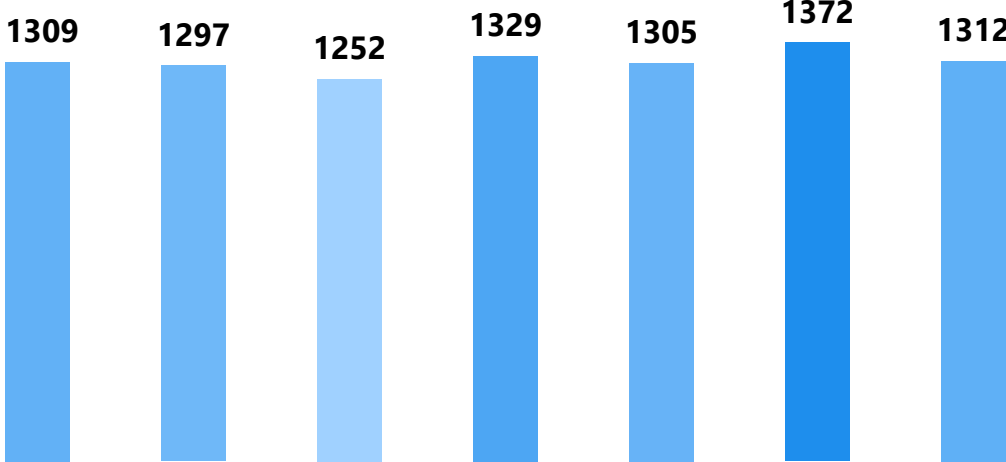
% of Patients By Gender



No of Patient by Patient Race



No of Patients by Day and Hour



Hours	Mon	Tue	Wed	Thu	Fri	Sat	Sun
0-2	114	107	101	106	113	117	118
11-12	107	105	96	110	122	109	99
13-14	114	106	117	105	107	123	100
15-16	99	94	117	111	101	110	129
17-18	104	115	101	121	98	99	96
19-20	122	83	94	104	124	113	109
21-22	110	104	96	116	89	110	120
23-24	106	121	106	116	114	127	115
3-4	110	107	104	100	113	126	98
5-6	124	120	104	104	96	113	110
7-8	84	123	111	124	126	102	119
9-10	115	112	105	112	102	123	99

Monthly View

Consolidated View

Patient view

HOSPITAL EMERGENCY ROOM DASHBOARD

PATIENT DETAILS

01-04-2023

30-10-2024

Patient Id	Patient Name	Patient Gender	Patient Age	Patient Admimn Date	Patient Wait time	Department Referral	Patient Race	Admission Status
807-47-2097	A Abarough	Female	7	14 July 2023	51	None	Two or More Races	Not Admitted
118-92-0340	A Addey	Male	46	21 July 2024	55	None	Asian	Admitted
721-88-0520	A Adney	Female	56	27 May 2024	28	None	Pacific Islander	Not Admitted
700-76-1641	A Albert	Male	5	20 September 2024	40	None	White	Admitted
399-73-4231	A Alejandro	Female	27	25 July 2023	12	Gastroenterology	White	Not Admitted
372-20-5389	A Aleksich	Female	5	13 July 2024	58	None	Asian	Not Admitted
139-05-0602	A Algar	Male	68	30 December 2023	15	None	Two or More Races	Admitted
355-73-0319	A Alstead	Female	58	21 May 2024	17	None	African American	Not Admitted
345-87-0533	A Alyukin	Male	20	25 July 2023	34	None	Declined to Identify	Admitted
602-05-7479	A Ambrogioni	Male	12	06 October 2023	44	Gastroenterology	Two or More Races	Admitted
119-26-2201	A Angell	Female	42	09 May 2024	27	None	African American	Admitted
302-70-1794	A Arden	Female	73	24 June 2024	19	General Practice	African American	Admitted
599-40-2753	A Aspling	Female	16	03 October 2024	20	None	African American	Admitted
827-40-8129	A Assad	Male	11	03 January 2024	40	None	African American	Admitted
687-66-3054	A Attril	Male	42	04 November 2023	17	None	Pacific Islander	Admitted
307-83-2857	A Backshaw	Female	18	02 August 2024	21	None	White	Not Admitted
475-34-5223	A Bagnal	Male	53	12 July 2024	20	None	Asian	Not Admitted
156-95-7483	A Barmadier	Female	27	06 September 2023	49	General Practice	Declined to Identify	Admitted
413-63-3325	A Basili	Male	32	23 August 2024	37	None	African American	Admitted
493-76-6065	A Batte	Female	27	08 April 2024	13	None	White	Not Admitted
739-19-5155	A Baudichon	Female	73	13 October 2023	30	General Practice	Declined to Identify	Admitted
842-21-2088	A Beadnall	Male	52	07 August 2023	48	Orthopedics	Native American/Alaska Native	Admitted
710-59-7802	A Beakes	Female	27	10 December 2023	46	None	Pacific Islander	Not Admitted
495-29-7252	A Belt	Female	21	09 September 2023	23	None	African American	Not Admitted
173-94-4958	A Bevan	Female	51	03 November 2023	27	None	Native American/Alaska Native	Admitted
180-73-9658	A Bewlay	Not_Considered	25	07 February 2024	59	None	Two or More Races	Not Admitted