

Credit card Transaction

Q4

Q3

Q2

Q1

Week_Start_Date

All

F

M

Low

Medium

High

Gold

Silver

Blue

Platinum

Revenue
56.5M

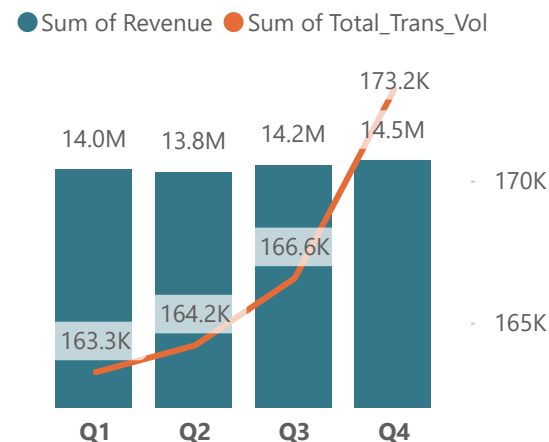
Total Interest
8M

Amount
45.5M

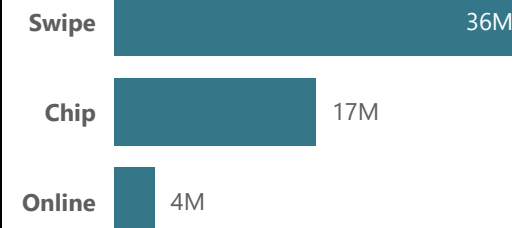
Count
667.23K

Card_Category	Sum of Revenue	Sum of Total_Trans_Amt	Sum of Interest_Earned
Blue	47188611.6	37840749.0	6614173
Silver	5659109.0	4647596.0	821923
Gold	2533682.2	2091362.0	384755
Platinum	1135608.1	953314.0	161629
Total	56517010.8	45533021.0	7982480

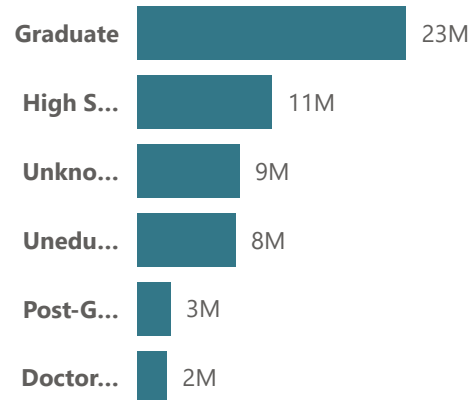
Revenue and total trans count



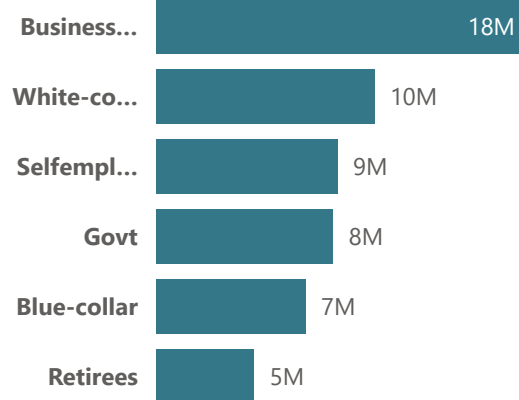
Revenue by card type



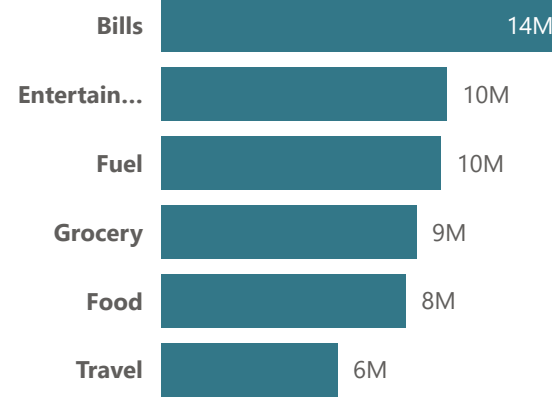
Revenue by education Type



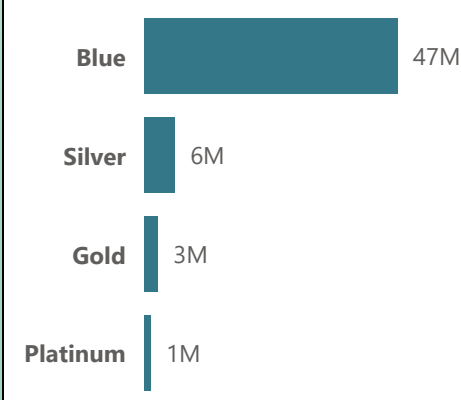
Revenue by job



Revenue by Exp Type



Revenue by card Category



Credit card Customer Report

Revenue
56.5M

Total Interest
8M

Income
588M

Css
3.19

Q4

Q3

Q2

Q1

Week_Start_Date

All

M

30.9M

F

25.6M

Swipe

Online

Chip

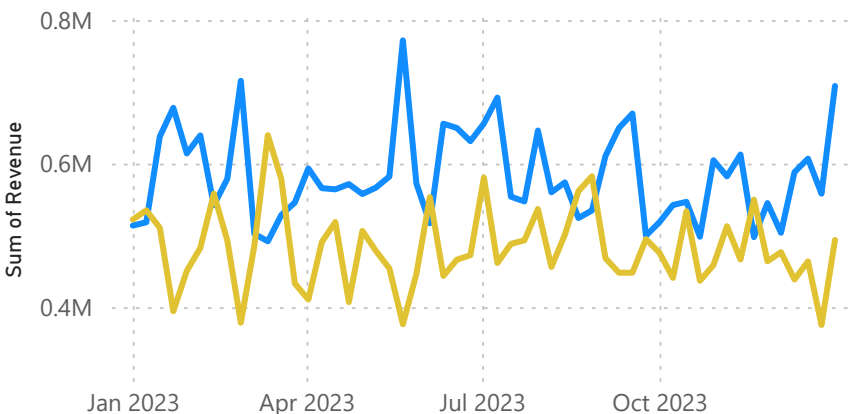
Gold

Silver

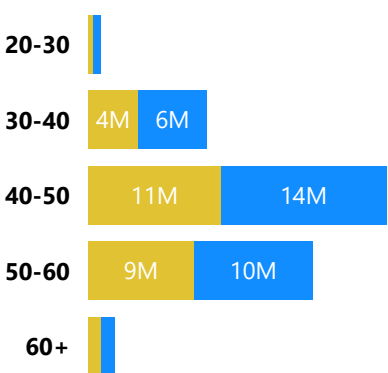
Blue

Platinum

Revenue by Week

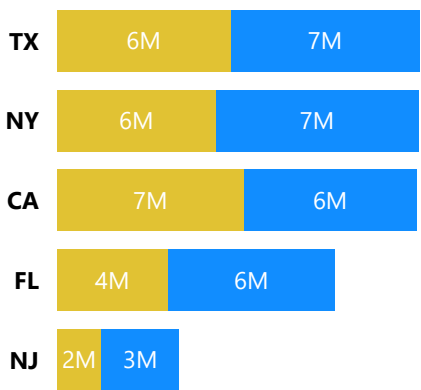


Revenue by Age Group

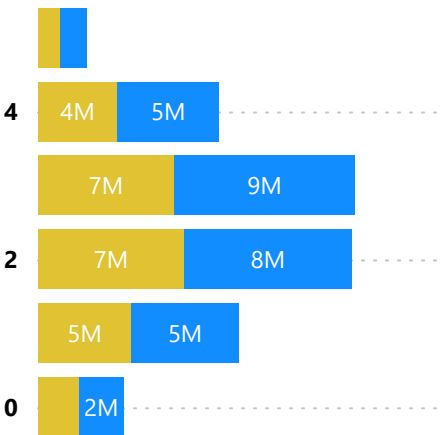


Customer_Job	Sum of Revenue	Sum of Income	Sum of Interest_Earned
Blue-collar	7040606.4	73516911	967751
Businessman	17697472.0	190350431	2584604
Govt	8335533.8	90834727	1182231
Retirees	4617448.2	49619308	641692
Selfemployed	8542826.4	77659931	1141510
Total	56517010.8	587599783	7982480

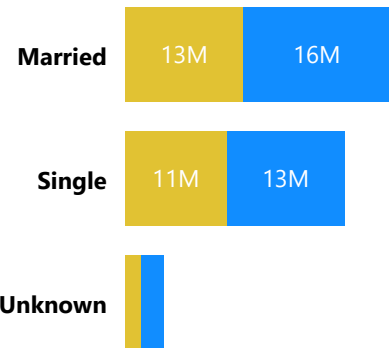
Top 5 State



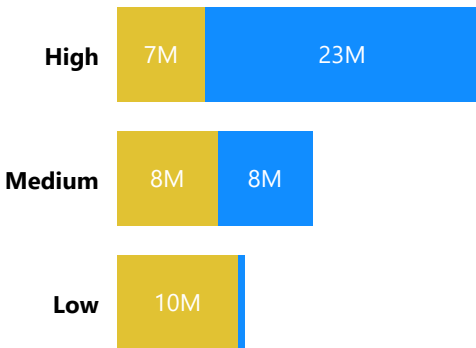
Dependent



Revenue by Marital Status



Income Group



Revenue by Education

