

# Data Spark Dashboard

Continent

All

Country

All

State

All

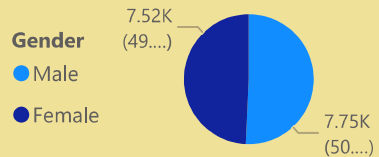
City

All

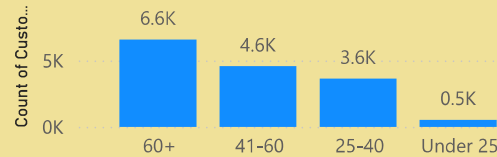
Total Customers

15.27K

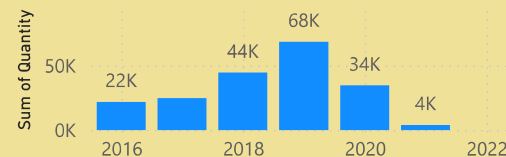
## Customers Gender



## Customer Count by Age



## Sales Trend



## Average Order Value

357

## Total Cost

2517

## Total Sales

198K

## Total Revenue

55.76M

## Most Popular Product

Product\_Name

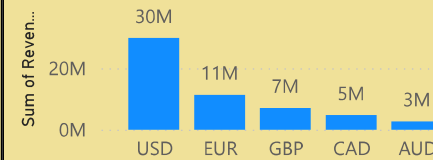
Adventure Works Desktop PC1.60 ED160 Black  
Adventure Works Desktop PC1.80 ED180 Black  
Adventure Works Desktop PC2.30 MD230 White

## Least Popular Product

Product\_Name

Adventure Works Chandelier M8150 Black  
Adventure Works Chandelier M8150 Silver  
Adventure Works Desk Lamp E1300 Black  
Litware 16" White Oscillating Stand Fan E701 White

## Currency Wise Revenue



## Sales By Store Area

Square\_Meters Sum of Quantity

245.00	2
310.00	13
350.00	26
Total	2650

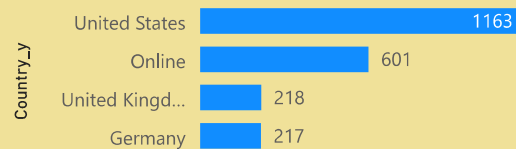
## Product Revenue

Product\_Name

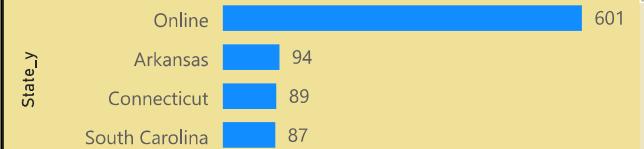
Sum of Revenue

WWI Desktop PC2.33 X2330 Black	5,05,450.00
Adventure Works Desktop PC2.33 XD233 Silver	4,66,089.00
Adventure Works Desktop PC2.33 XD233 Brown	4,64,151.00
Total	5,57,55,479.59

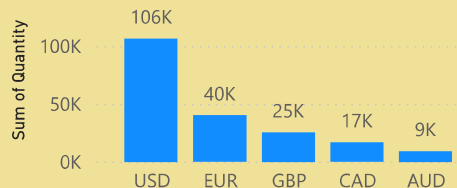
## Country wise Sales



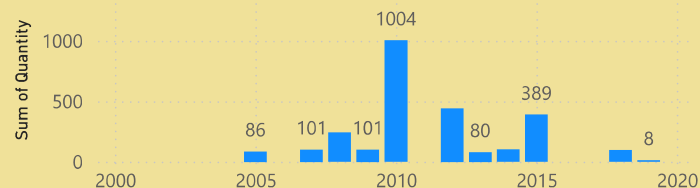
## State wise Sales



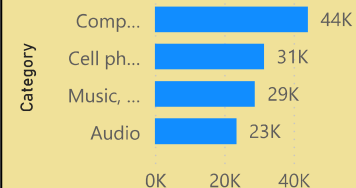
## Currency Wise Sales



## Sales By Operation Date



## Category wise Sales



## Subcategory wise Sales

