

Presence Insights

MONTH

Apr 22

May 22

Jun 22

91.8%

10.00%

1.10%

presence %

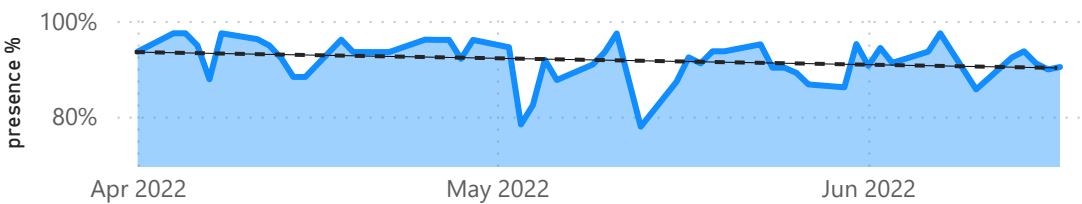
WFH %

SL %

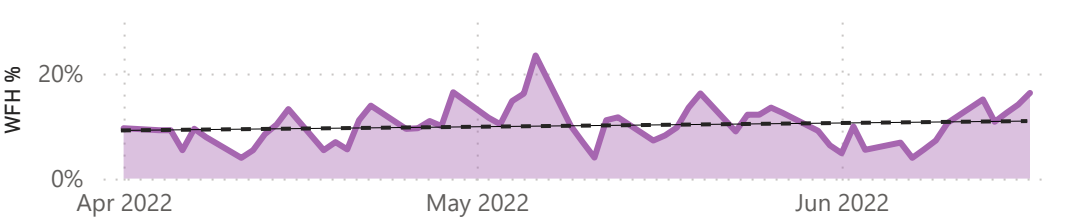
| Name | presence % | WFH % | SL % |
|---------------------|------------|---------|-------|
| Aditya Walls | 93.3% | 7.14% | 0.00% |
| Adriel Pace | 98.2% | 5.45% | 0.00% |
| Adyson Moyer | 98.2% | 10.91% | 0.00% |
| Alexander Davenport | 100.0% | 100.00% | 0.00% |
| Alyson Huber | 100.0% | 0.00% | 0.00% |
| Ana Little | 76.4% | 0.00% | 1.82% |
| Andrew Cummings | 95.2% | 40.00% | 0.00% |
| Total | 91.8% | 10.00% | 1.10% |

| Name | 1 April, 2022 | 4 April, 2022 | 5 |
|---------------------|---------------|---------------|---|
| Aditya Walls | | | |
| Adriel Pace | P | P | P |
| Adyson Moyer | P | P | P |
| Alexander Davenport | | | |
| Alyson Huber | | | |
| Ana Little | P | P | H |
| Andrew Cummings | P | P | P |
| Total | HML | HPL | H |

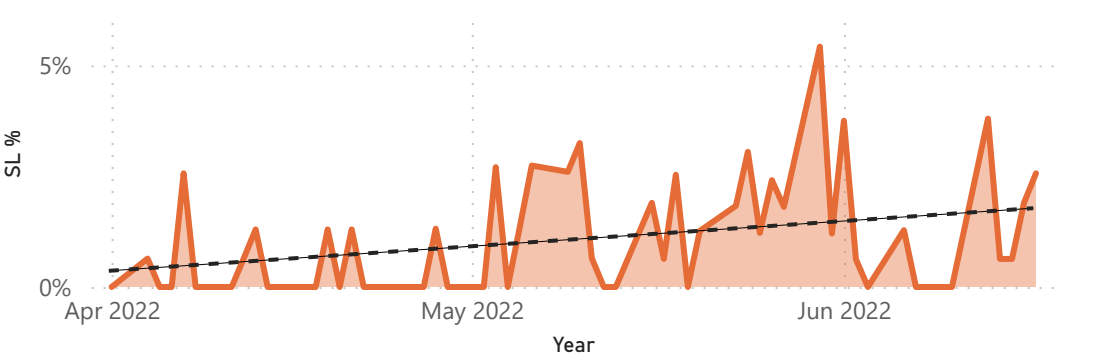
presence % by Year, Quarter, Month and Day



WFH % by Year, Quarter, Month and Day



SL % by Year, Quarter, Month and Day



| day of week | presence % |
|-------------|------------|
| Wed | 92.1% |
| Tue | 93.0% |
| Thu | 90.7% |
| Mon | 93.2% |
| Total | 91.8% |

| day of week | WFH % |
|-------------|--------|
| Fri | 13.01% |
| Mon | 8.77% |
| Thu | 11.51% |
| Tue | 8.11% |
| Total | 10.00% |

| day of week | SL % |
|-------------|-------|
| Fri | 0.70% |
| Mon | 1.62% |
| Thu | 1.05% |
| Tue | 1.22% |
| Total | 1.10% |

Presence Insights

MONTH

Apr 22

May 22

Jun 22

94.1%

presence %

9.08%

WFH %

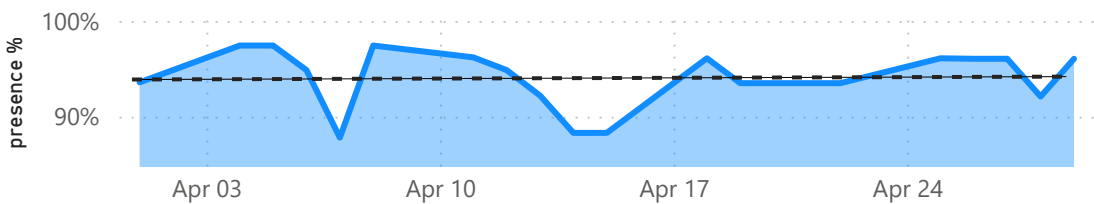
0.43%

SL %

| Name | presence % | WFH % | SL % |
|-----------------|------------|--------|-------|
| Adriel Pace | 100.0% | 0.00% | 0.00% |
| Adyson Moyer | 100.0% | 4.76% | 0.00% |
| Ana Little | 71.4% | 0.00% | 4.76% |
| Andrew Cummings | 95.2% | 40.00% | 0.00% |
| April Ayers | 95.2% | 0.00% | 0.00% |
| Ayanna Atkins | 95.2% | 5.00% | 0.00% |
| Bo Cordova | 66.7% | 21.43% | 0.00% |
| Total | 94.1% | 9.08% | 0.43% |

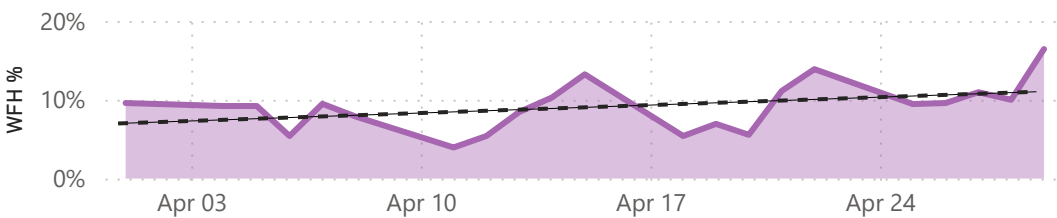
| Name | 1 April, 2022 | 4 April, 2022 | 5 |
|-----------------|---------------|---------------|----|
| Adriel Pace | P | P | P |
| Adyson Moyer | P | P | P |
| Ana Little | P | P | HI |
| Andrew Cummings | P | P | P |
| April Ayers | P | P | P |
| Ayanna Atkins | WFH | P | P |
| Bo Cordova | P | P | P |
| Total | HML | HPL | H |

presence % by Year, Quarter, Month and Day



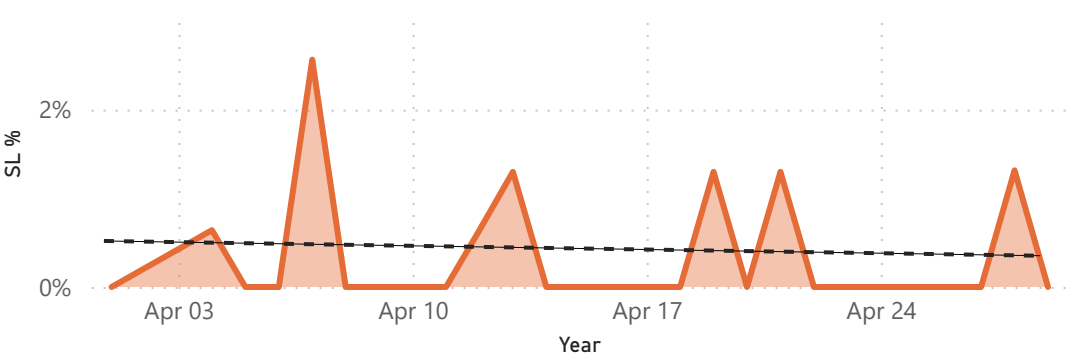
| day of week | presence % |
|-------------|------------|
| Fri | 93.8% |
| Mon | 96.5% |
| Thu | 90.4% |
| Tue | 95.5% |
| Total | 94.1% |

WFH % by Year, Quarter, Month and Day



| day of week | WFH % |
|-------------|--------|
| Fri | 12.15% |
| Mon | 7.00% |
| Thu | 10.23% |
| Tue | 7.80% |
| Total | 9.08% |

SL % by Year, Quarter, Month and Day



| day of week | SL % |
|-------------|-------|
| Fri | 0.00% |
| Mon | 0.16% |
| Thu | 1.30% |
| Tue | 0.49% |
| Total | 0.43% |

Presence Insights

MONTH

Apr 22

May 22

Jun 22

89.7%

11.23%

1.68%

presence %

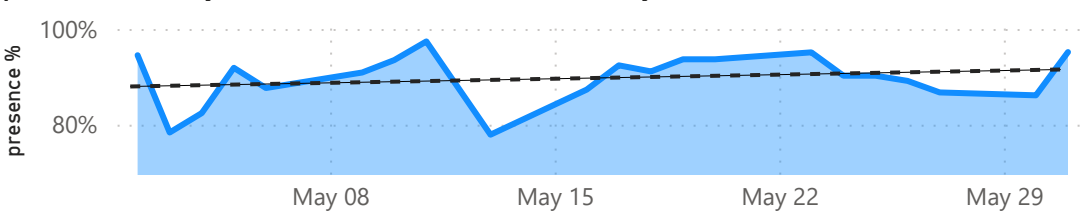
WFH %

SL %

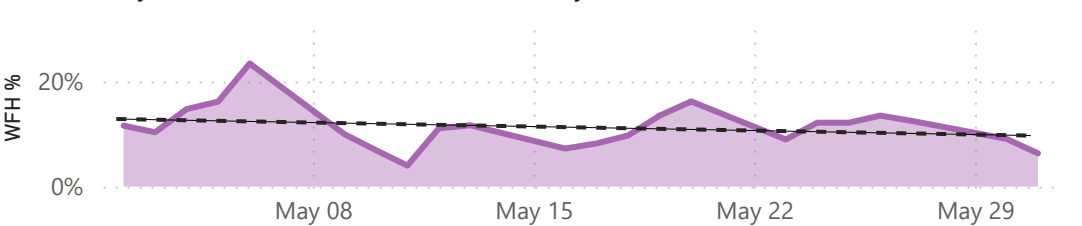
| Name | presence % | WFH % | SL % |
|---------------|------------|--------|--------|
| Aditya Walls | 88.2% | 13.33% | 0.00% |
| Adriel Pace | 95.5% | 9.52% | 0.00% |
| Adyson Moyer | 95.5% | 23.81% | 0.00% |
| Ana Little | 86.4% | 0.00% | 0.00% |
| April Ayers | 95.5% | 0.00% | 4.55% |
| Athena Rios | 94.1% | 6.25% | 0.00% |
| Ayanna Atkins | 59.1% | 15.38% | 22.73% |
| Total | 89.7% | 11.23% | 1.68% |

| Name | 2 May, 2022 | 3 May, 2022 | 4 May, 2022 |
|---------------|-------------|-------------|-------------|
| Aditya Walls | | | |
| Adriel Pace | P | P | P |
| Adyson Moyer | P | P | P |
| Ana Little | P | P | PL |
| April Ayers | P | P | P |
| Athena Rios | | | |
| Ayanna Atkins | P | P | P |
| Total | HPL | FFL | HP |

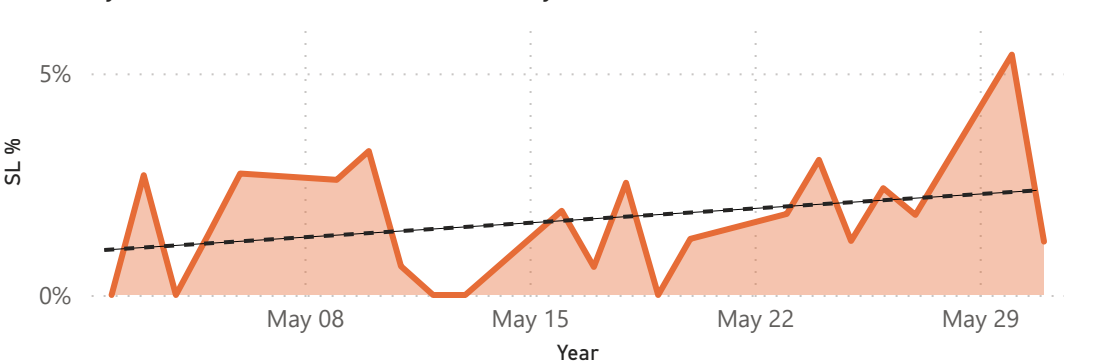
presence % by Year, Quarter, Month and Day



WFH % by Year, Quarter, Month and Day



SL % by Year, Quarter, Month and Day



day of week presence %

| | |
|-------|-------|
| Fri | 86.5% |
| Mon | 90.7% |
| Thu | 90.6% |
| Tue | 90.1% |
| Total | 89.7% |

day of week WFH %

| | |
|-------|--------|
| Fri | 15.93% |
| Mon | 9.37% |
| Thu | 13.58% |
| Tue | 8.71% |
| Total | 11.23% |

day of week SL %

| | |
|-------|-------|
| Fri | 1.44% |
| Mon | 2.41% |
| Thu | 0.96% |
| Tue | 2.15% |
| Total | 1.68% |

Presence Insights

MONTH

Apr 22

May 22

Jun 22

91.8%

presence %

9.44%

WFH %

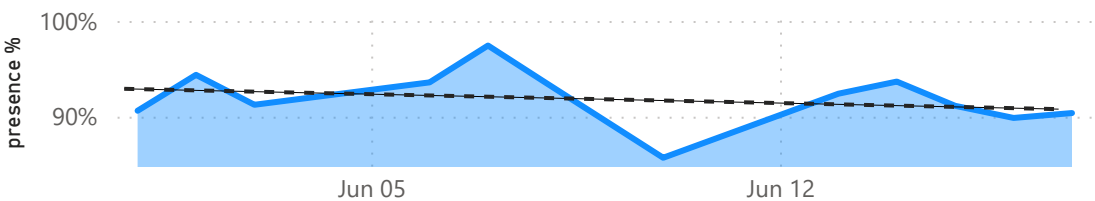
1.18%

SL %

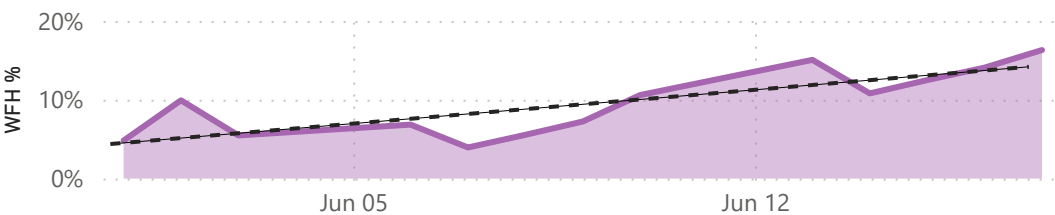
| Name | presence % | WFH % | SL % |
|---------------------|------------|---------|-------|
| Aditya Walls | 100.0% | 0.00% | 0.00% |
| Adriel Pace | 100.0% | 7.69% | 0.00% |
| Adyson Moyer | 100.0% | 0.00% | 0.00% |
| Alexander Davenport | 100.0% | 100.00% | 0.00% |
| Alyson Huber | 100.0% | 0.00% | 0.00% |
| Ana Little | 66.7% | 0.00% | 0.00% |
| April Ayers | 100.0% | 0.00% | 0.00% |
| Total | 91.8% | 9.44% | 1.18% |

| Name | 1 June, 2022 | 2 June, 2022 | 3 June, 2022 |
|---------------------|--------------|--------------|--------------|
| Aditya Walls | P | P | P |
| Adriel Pace | P | P | P |
| Adyson Moyer | P | P | P |
| Alexander Davenport | WFH | WFH | WFH |
| Alyson Huber | P | P | P |
| Ana Little | PL | P | P |
| April Ayers | P | P | P |
| Total | HSL | HLWP | BI |

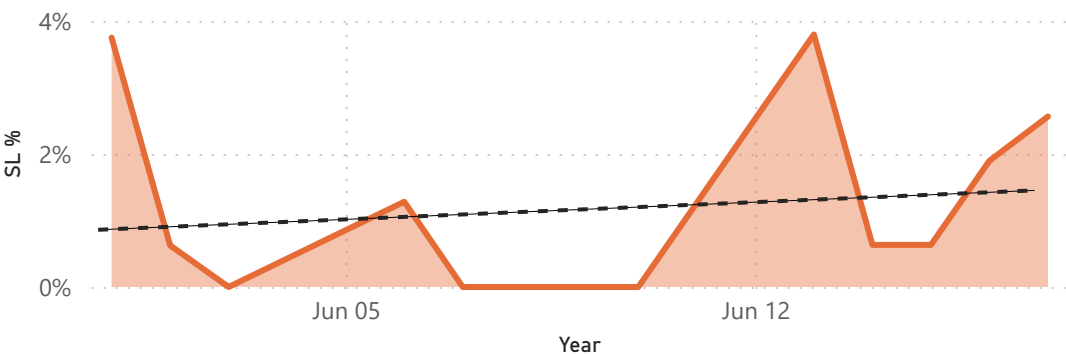
presence % by Year, Quarter, Month and Day



WFH % by Year, Quarter, Month and Day



SL % by Year, Quarter, Month and Day



| day of week | presence % |
|-------------|------------|
| Fri | 89.1% |
| Mon | 93.0% |
| Thu | 91.3% |
| Tue | 95.5% |
| Total | 91.8% |

| day of week | WFH % |
|-------------|--------|
| Fri | 10.74% |
| Mon | 10.96% |
| Thu | 10.44% |
| Tue | 7.33% |
| Total | 9.44% |

| day of week | SL % |
|-------------|-------|
| Fri | 0.85% |
| Mon | 2.55% |
| Thu | 0.85% |
| Tue | 0.32% |
| Total | 1.18% |