

Covid-19 Dashboard

India

Asia

Asia
Demographics

2020

2021

2022

2023

45M

Total Cases

532K

Total Deaths

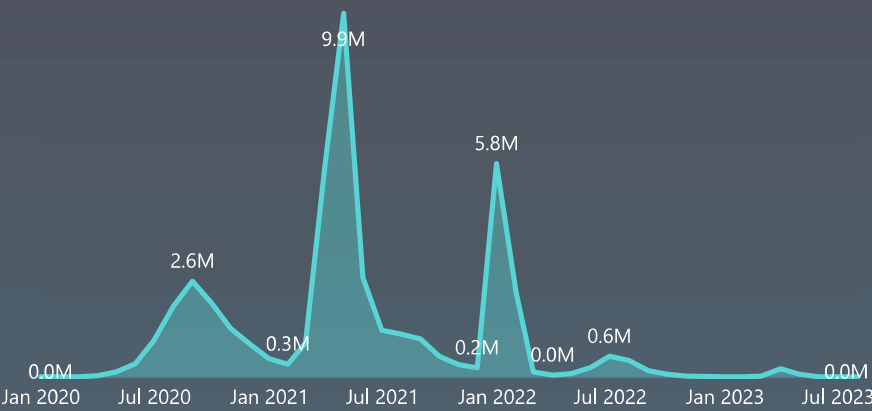
2207M

Total Vaccinations

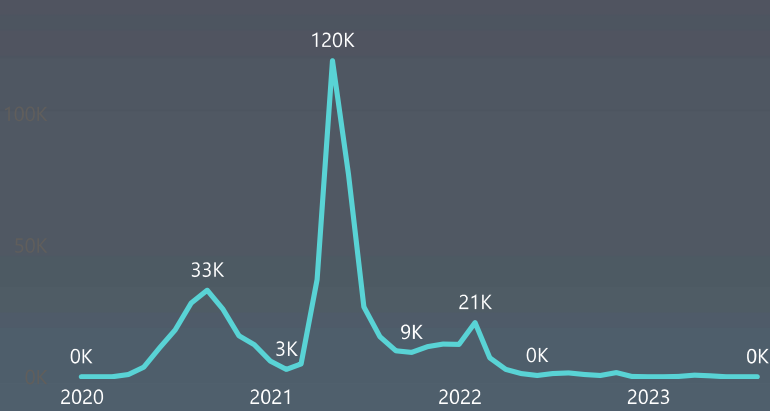
1.18%

Fatality Rate

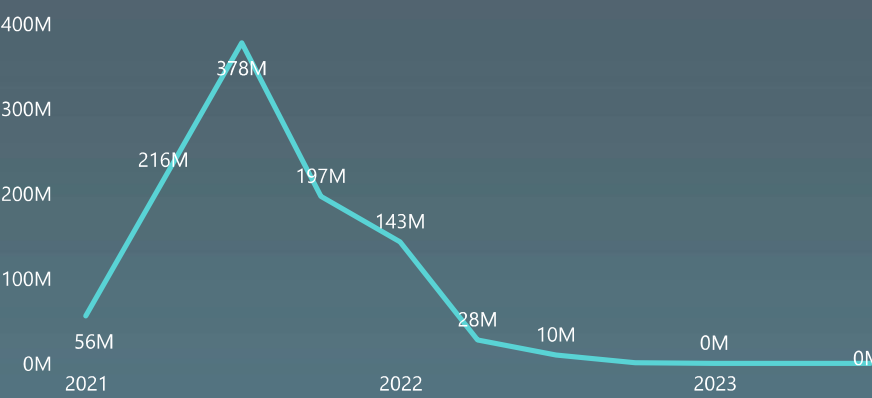
Cases in India



Deaths in India



Vaccinations in India



Total Cases in India



Covid -19 Dashboard

India

Asia

Asia
Demographics

5bn

Total Population

3.67bn

Total People Vaccinated

8.90bn

Total Vaccinations

300M

Total Cases

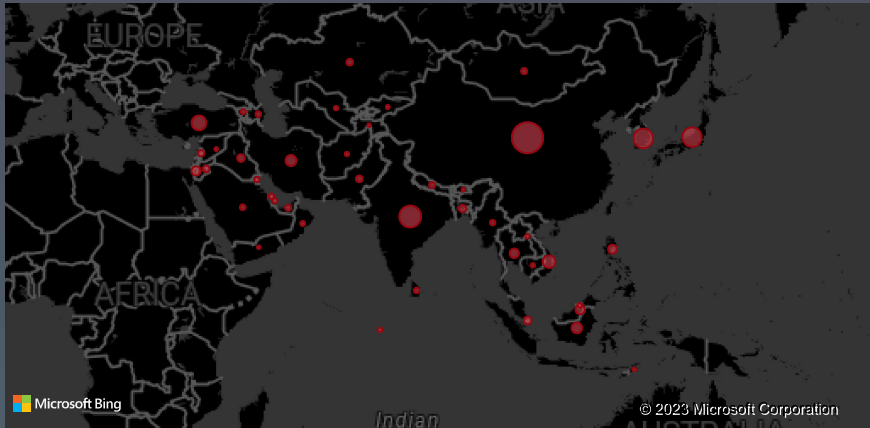
1.63M

Total Deaths

0.54%

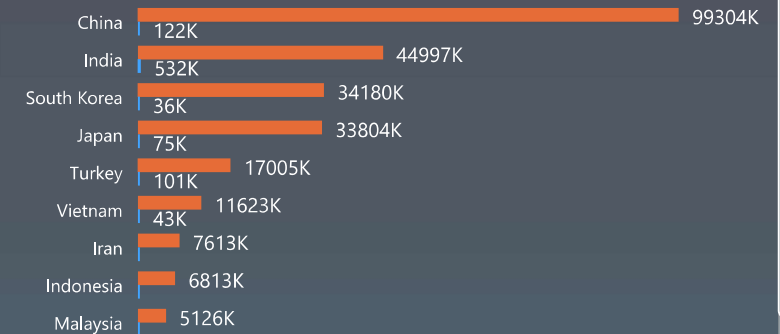
Fatality Rate

Cases by Location



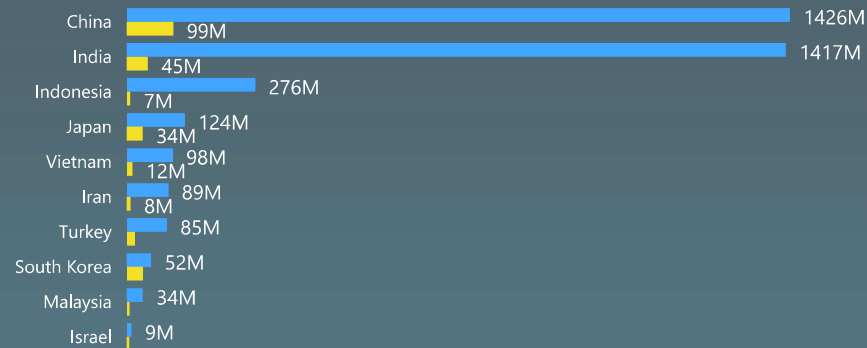
Total Cases vs Total Deaths

Total_cases Total_Deaths



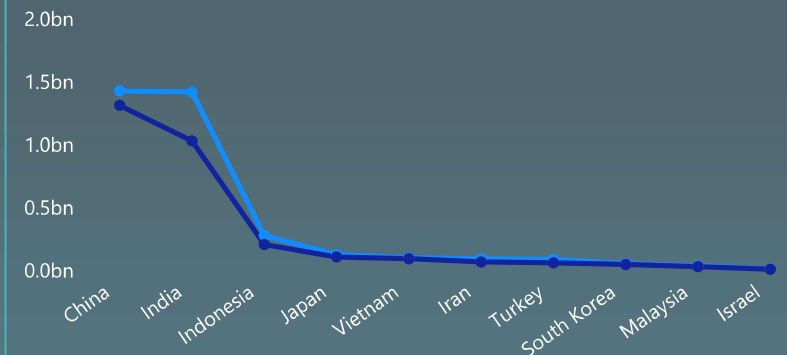
Total Population vs Total Cases

Population Total_Cases



Population vs People Vaccinated

Population People_vaccinated



Covid -19 Dashboard

India

Asia

Asia Demographics

location	total_cases	total_deaths	total_vaccinations	people_vaccinated	hospital_beds_per_thousand	population	population_density	gdp_per_capita	extreme_poverty	median_age	aged_65_older
China	9,93,04,445.00	1,21,671.00	3,49,10,77,000.00	1,31,02,92,000.00	4.34	1425887360	147.67	15,308.71	0.70	38.70	10.64
India	4,49,96,963.00	5,31,928.00	2,20,67,40,693.00	1,02,74,16,928.00	0.53	1417173120	450.42	6,426.67	21.20	28.20	5.99
South Korea	3,41,79,800.00	35,812.00	4,47,84,499.00	4,43,72,679.00	12.27	51815808	527.97	35,938.37	0.20	43.40	13.91
Japan	3,38,03,572.00	74,694.00	38,37,47,738.00	10,47,05,133.00	13.05	123951696	347.78	39,002.22	0.00	48.20	27.05
Turkey	1,70,04,677.00	1,01,419.00	15,25,43,341.00	5,79,41,051.00	2.81	85341248	104.91	25,129.34	0.20	31.60	8.15
Vietnam	1,16,22,683.00	43,206.00	26,64,92,149.00	9,02,72,853.00	2.60	98186856	308.13	6,171.88	2.00	32.60	7.15
Iran	76,13,468.00	1,46,321.00	15,54,45,801.00	6,51,94,977.00	1.50	88550568	49.83	19,082.62	0.20	32.40	5.44
Indonesia	68,13,095.00	1,61,916.00	44,75,95,845.00	20,38,45,350.00	1.04	275501344	145.73	11,188.74	5.70	29.30	5.32
Malaysia	51,25,799.00	37,187.00	7,25,36,430.00	2,80,99,534.00	1.90	33938216	96.25	26,808.16	0.10	29.90	6.29
Israel	48,33,983.00	12,635.00	1,86,49,248.00	67,23,119.00	2.99	9449000	402.61	33,132.32	0.50	30.60	11.73
Thailand	47,56,406.00	34,459.00	14,26,35,014.00	5,70,05,497.00	2.10	71697024	135.13	16,277.67	0.10	40.10	11.37
Philippines	41,08,894.00	66,656.00	18,93,17,158.00	8,26,84,774.00	1.00	115559008	351.87	7,599.19	0.00	25.20	4.80
Singapore	25,55,372.00	1,872.00	51,60,551.00	51,20,969.00	2.40	5637022	7,915.73	85,535.38	0.00	42.40	12.92
Iraq	24,65,545.00	25,375.00	1,95,57,364.00	1,13,32,925.00	1.40	44496124	88.13	15,663.99	2.50	20.00	3.19
Bangladesh	20,45,286.00	29,476.00	36,16,48,573.00	15,15,02,622.00	0.80	171186368	1,265.04	3,523.98	14.80	27.50	5.10
Jordan	17,46,997.00	14,122.00	1,00,57,975.00	48,21,579.00	1.40	11285875	109.29	8,337.49	0.10	23.20	3.81
Pakistan	15,80,631.00	30,656.00	33,99,67,103.00	16,55,67,890.00	0.60	235824864	255.57	5,034.71	4.00	23.50	4.50
Kazakhstan	15,02,857.00	19,072.00	1,08,58,101.00	1,06,29,063.00	6.70	19397998	6.68	24,055.59	0.10	30.60	6.99
Lebanon	12,39,904.00	10,947.00	58,14,699.00	27,40,227.00	2.90	5489744	594.56	13,367.57	0.00	31.10	8.51
United Arab Emirates	10,67,030.00	2,349.00	2,49,22,054.00	99,91,089.00	1.20	9441138	112.44	67,293.48	0.00	34.00	1.14
Mongolia	10,10,975.00	2,284.00	54,91,917.00	22,72,965.00	7.00	3398373	1.98	11,840.85	0.50	28.60	4.03
Nepal	10,03,428.00	12,031.00	6,20,86,946.00	2,78,04,935.00	0.30	30547586	204.43	2,442.80	15.00	25.00	5.81
Saudi Arabia	8,41,469.00	9,646.00	6,85,34,631.00	2,70,41,364.00	2.70	36408824	15.32	49,045.41	0.00	31.90	3.30
Azerbaijan	8,32,071.00	10,295.00	1,38,57,111.00	53,73,253.00	4.70	10358078	119.31	15,847.42	0.00	32.40	6.02
Bahrain	6,96,614.00	1,536.00	34,76,633.00	12,41,174.00	2.00	1472237	1,935.91	43,290.71	0.00	32.40	2.37