



# Car Market Insights Dashboard

Brand

All

Year

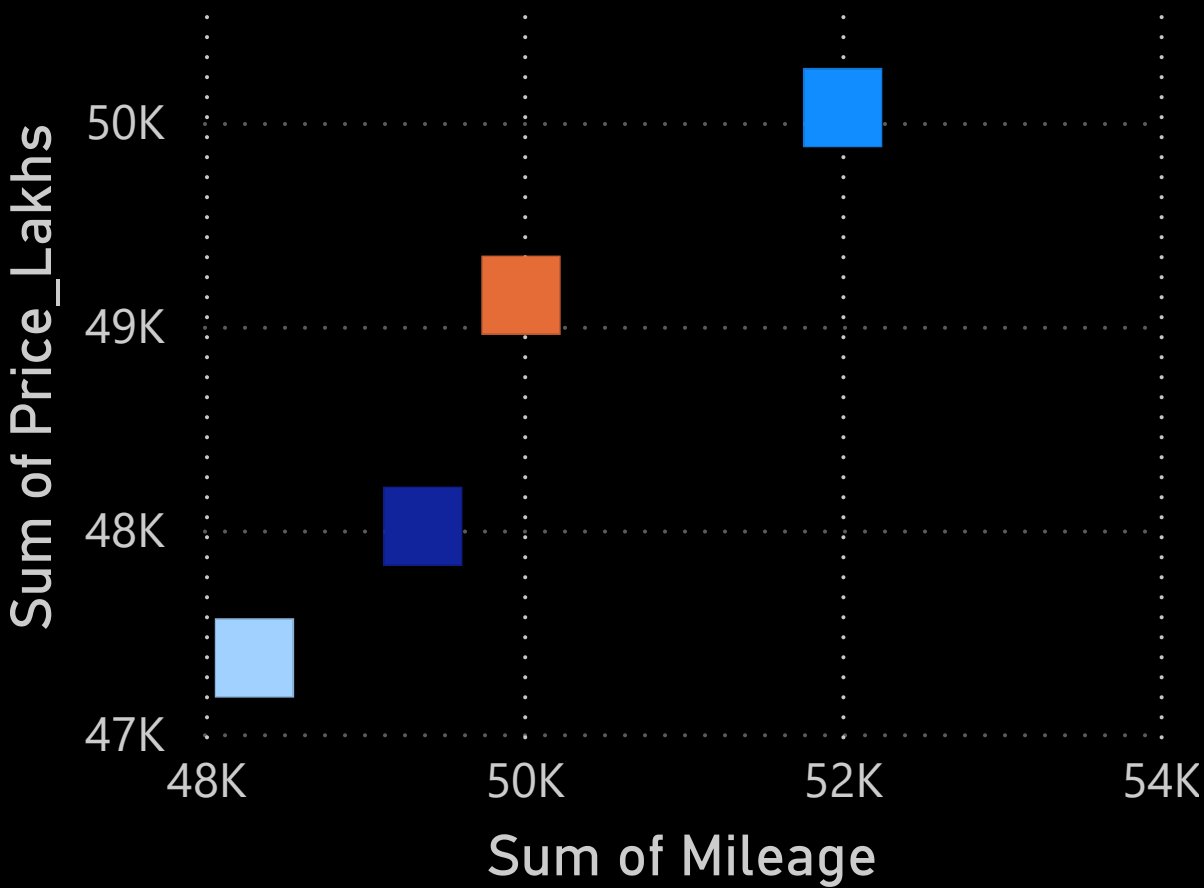
All

Fuel\_Type

All

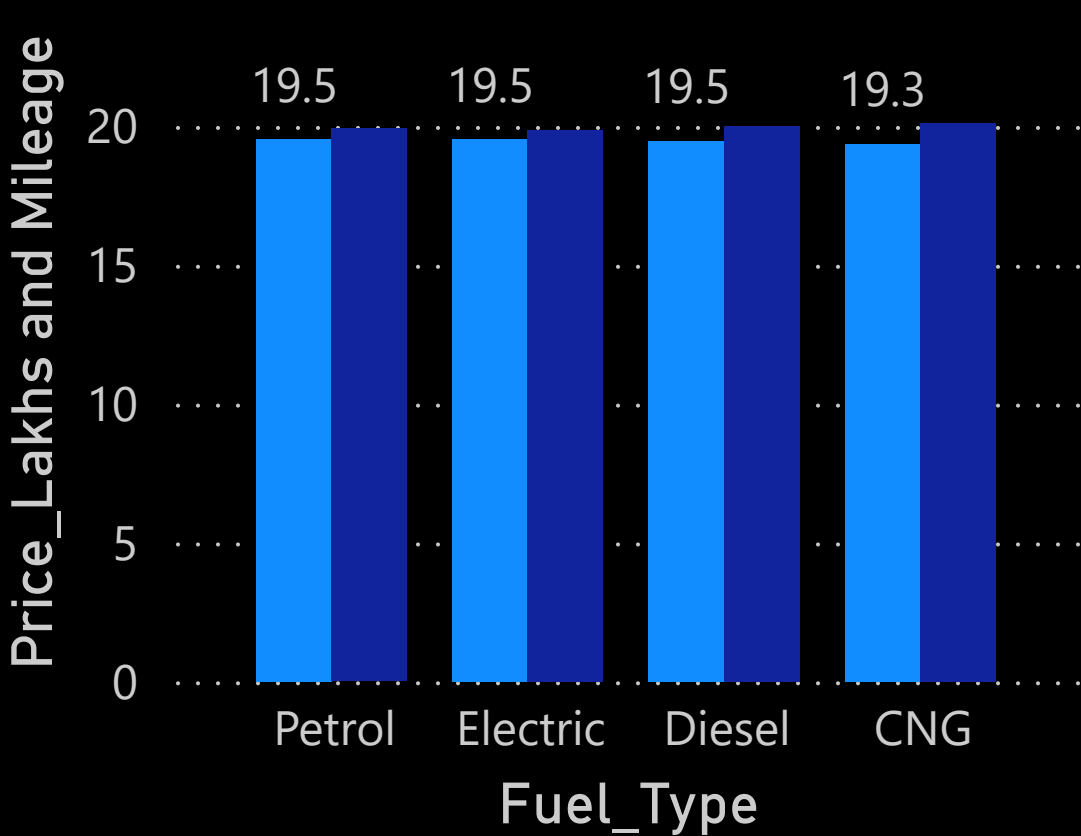
## Cost vs Efficiency: Mileage vs Price

Fuel\_Type CNG Diesel Electric Petrol



## Fuel Type Comparison: Price & Efficiency

Price\_Lakhs Mileage



## Brand Performance: Cost, Mileage & Maintenance

Model	Brand	Price_Lakhs	Mileage
WR-V	Honda	3,265.40	3,251.20
Glanza	Toyota	3,409.90	3,757.40
Kwid	Renault	3,432.90	3,444.50
Carens	Kia	3,474.60	3,569.90
Urban Cruiser	Toyota	3,533.40	3,676.90
Nexon	Tata Motors	3,546.80	3,734.70
Triber	Renault	3,553.60	3,691.50
City	Honda	3,560.90	3,749.60
Seltos	Kia	3,583.10	3,530.70
Camry	Toyota	3,607.40	3,727.00

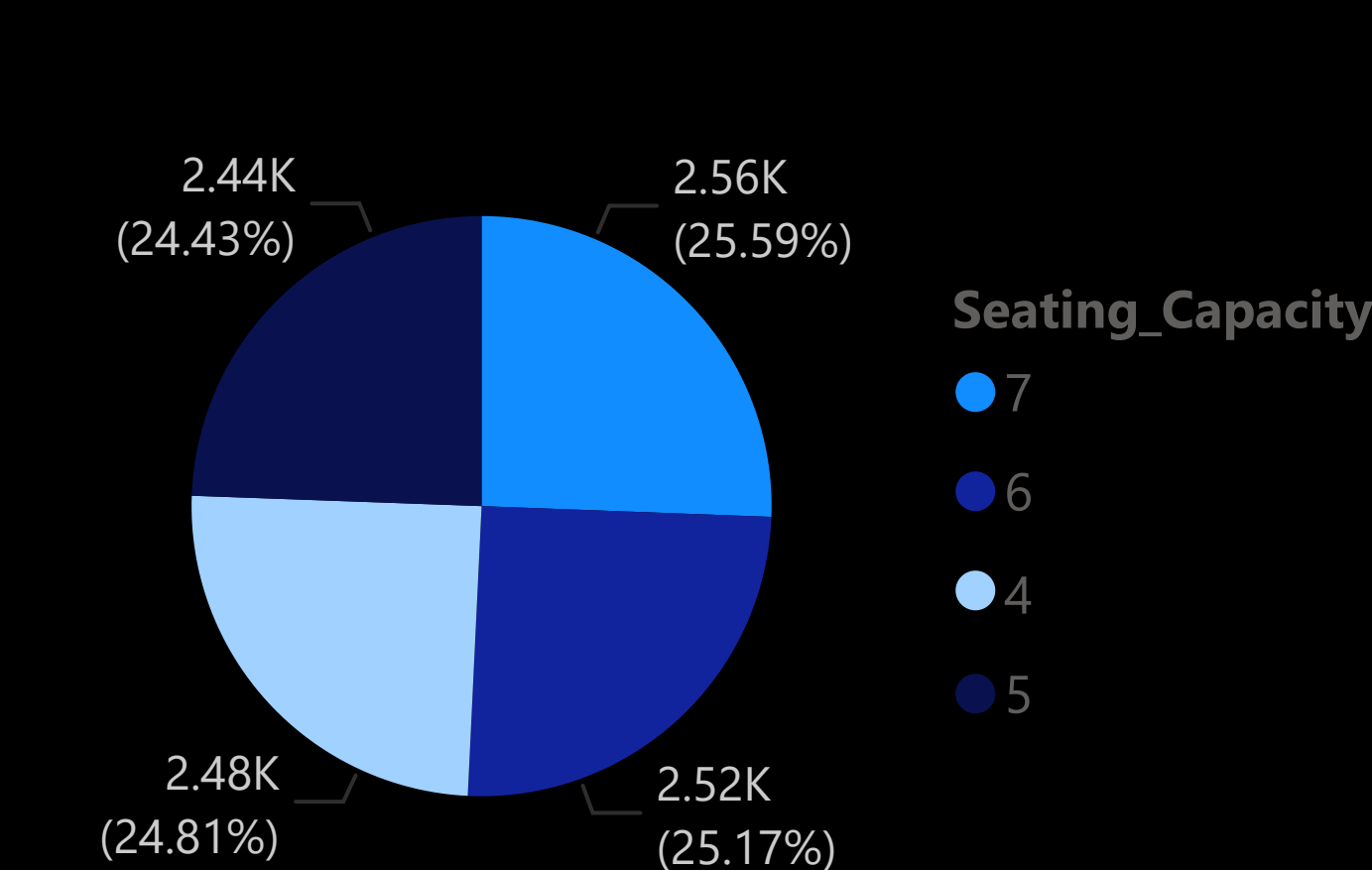
## Luxury vs Budget: Top 10 Cars


Brand	Price_Lakhs	Mileage	Service_Cost
Tata Motors	19.16	19.92	14983.42
Kia	19.17	19.76	15008.22
Maruti Suzuki	19.18	20.18	15094.43
Hyundai	19.33	19.90	14711.52
Toyota	19.40	20.05	15065.93
Renault	19.51	20.10	15218.27
Skoda	19.56	19.96	14957.17
Volkswagen	19.61	19.84	14992.07
Honda	19.72	20.02	14644.70
Mahindra	19.96	19.95	15027.05

## Car Price Trends : Yearly Analysis



## Car Market Overview: Seating Capacity





# Car Market Insights Dashboard

Interactive Report By  
[Rohini Kadam](#)

## Key Insights

- 1 **CNG and Diesel cars** offer the best mileage and cost-efficiency.
- 2 **Petrol cars** are priced higher but provide moderate mileage.
- 3 **Honda and Toyota** have higher prices but good mileage.
- 4 **Tata, Kia, and Maruti Suzuki** offer budget-friendly options.
- 5 **Manual cars** likely have better fuel efficiency than Automatic ones.
- 6 **Car prices fluctuated**, with a recent decline in trends.
- 7 **5-seater cars dominate** the market, followed by 7-seaters.