

HR ANALYTICS DASHBOARD

Associates Degree

Bachelor's Degree

Doctoral Degree

High School

Master's Degree

Overall Employee

398

Attrition Count

58

Attrition

14.57%

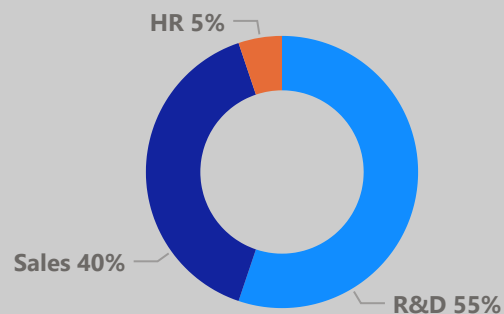
Active Employee

340

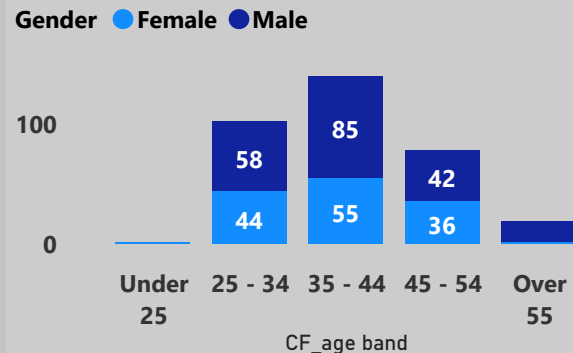
Average age

39

Department wise Attrition



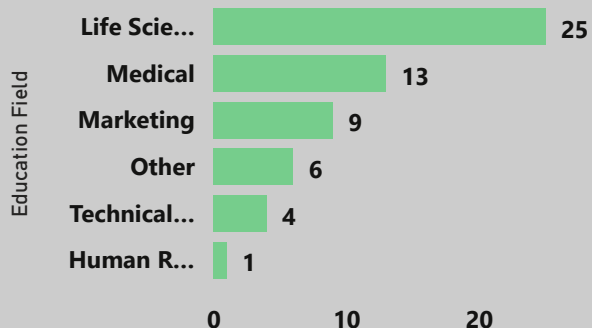
No of Employee by Age Group



Job Satisfaction Rating

Job Role	1	2	3	4	Total
Healthcare Representative	13	21	40	31	105
Human Resources	1	5	7	3	16
Laboratory Technician	15	10	29	17	71
Manager	33	33	28	32	126
Manufacturing Director	18	13	31	27	89
Total	157	156	266	270	849

Education Field by Attrition



Attrition Rate By Gender For Different Age Group

