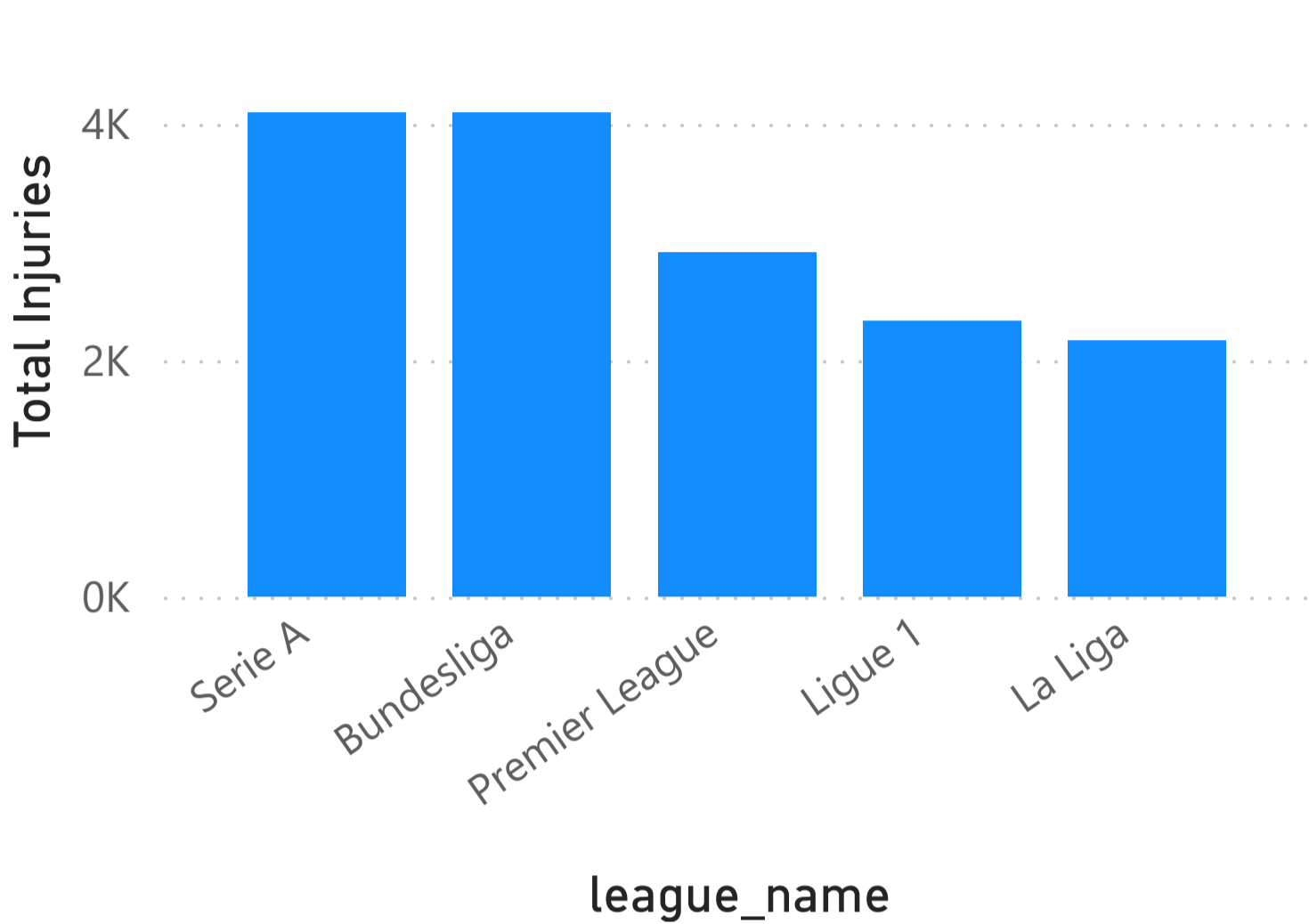


Injury burden varies across leagues; overall impact is driven by both injury frequency and recovery duration.

Total Injuries by League



Top 10 Clubs by Total Days Missed



Total Injuries

15602

Total Days Missed

563271

Average Days Per Injury

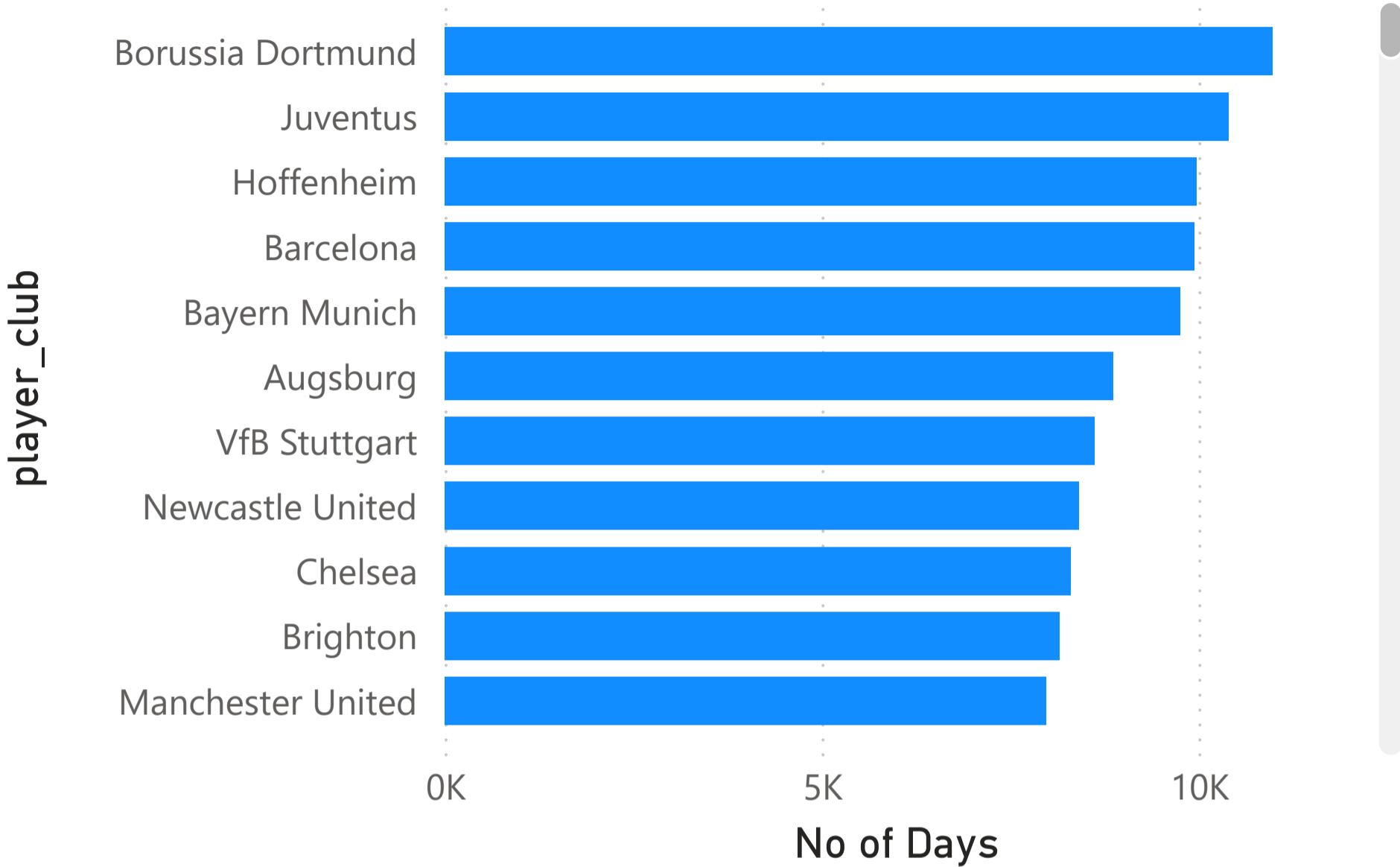
36.10

Top 20 High-Risk Players by Injury Impact

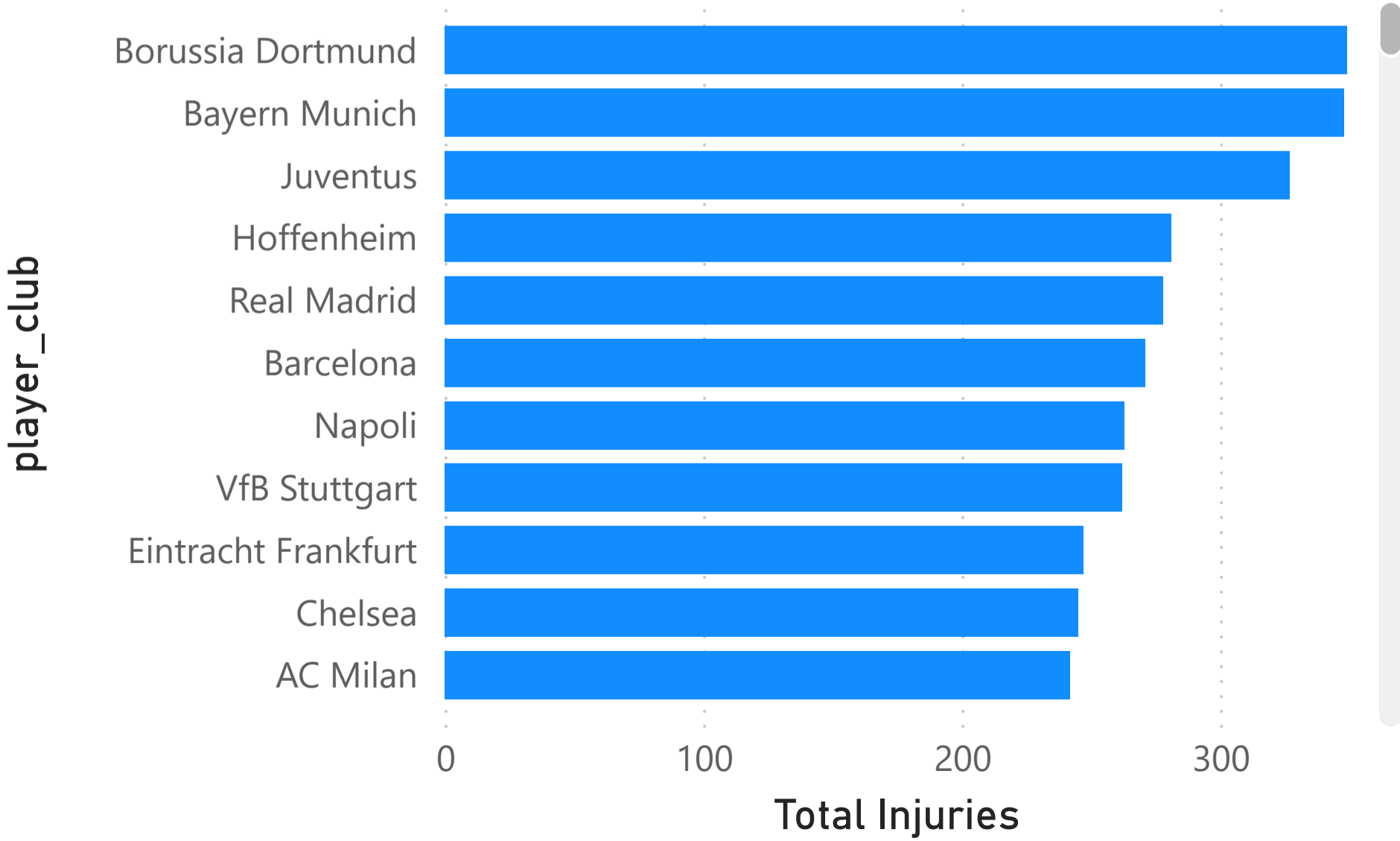
player_name	player_club	player_position	league_name	Total Days Missed	Average of days_int	Injury Count
Kortney Hause	Aston Villa	Centre-Back	Premier League	1174	234.80	5
Jack O'Connell	Sheffield United	Centre-Back	Premier League	1013	1013.00	1
Solly March	Brighton	Right Winger	Premier League	922	102.44	9
Mateu Morey	Borussia Dortmund	Right-Back	Bundesliga	904	100.44	9
Martín Merquelandz	Rayo Vallecano	Left Winger	La Liga	874	874.00	1
Presnel Kimpembe	Paris Saint-Germain	Centre-Back	Ligue 1	827	91.89	9
Benjamin Hübner	Hoffenheim	Centre-Back	Bundesliga	826	137.67	6
Sasa Kalajdzic	Wolves	Forward	Premier League	775	193.75	4
Nikolas Nartey	VfB Stuttgart	Central Midfield	Bundesliga	746	106.57	7
Wesley Fofana	Chelsea	Centre-Back	Premier League	656	131.20	5
Enes Ünal	Bournemouth	Forward	Premier League	632	210.67	3
Timothy Fosu-Mensah	Bayer Leverkusen	Right-Back	Bundesliga	570	142.50	4
Total				19489	121.81	160

Some clubs experience fewer injuries but lose significantly more player availability, indicating higher severity per injury.

Total Days Missed by Players in each Club



Total Injuries by Club



player_club	player_name	Injury Count	Total Days Missed
Aston Villa	Kortney Hause	5	1174
Sheffield United	Jack O'Connell	1	1013
Brighton	Solly March	9	922
Borussia Dortmund	Mateu Morey	9	904
Rayo Vallecano	Martín Merquelandz	1	874
Paris Saint-Germain	Presnel Kimpembe	9	827
Hoffenheim	Benjamin Hübner	6	826
Wolves	Sasa Kalajdzic	4	775
Brentford	Josh Dasilva	3	768
VfB Stuttgart	Nikolas Nartey	7	746
Borussia Dortmund	Marcel Schmelzer	1	716
Manchester United	Luke Shaw	12	713
Leeds United	Stuart Dallas	1	712
Total		15602	563271

Player Availability Impact by Club (Total Games Missed ≈ Avg Players Unavailable per Match)

player_club	Total Games Missed
Borussia Dortmund	1777
Juventus	1742
Barcelona	1730
Bayern Munich	1655
Chelsea	1557
Manchester United	1468
Liverpool	1422
Real Madrid	1415
Hoffenheim	1383
Newcastle United	1350
Arsenal	1320
Total	85919

player_club

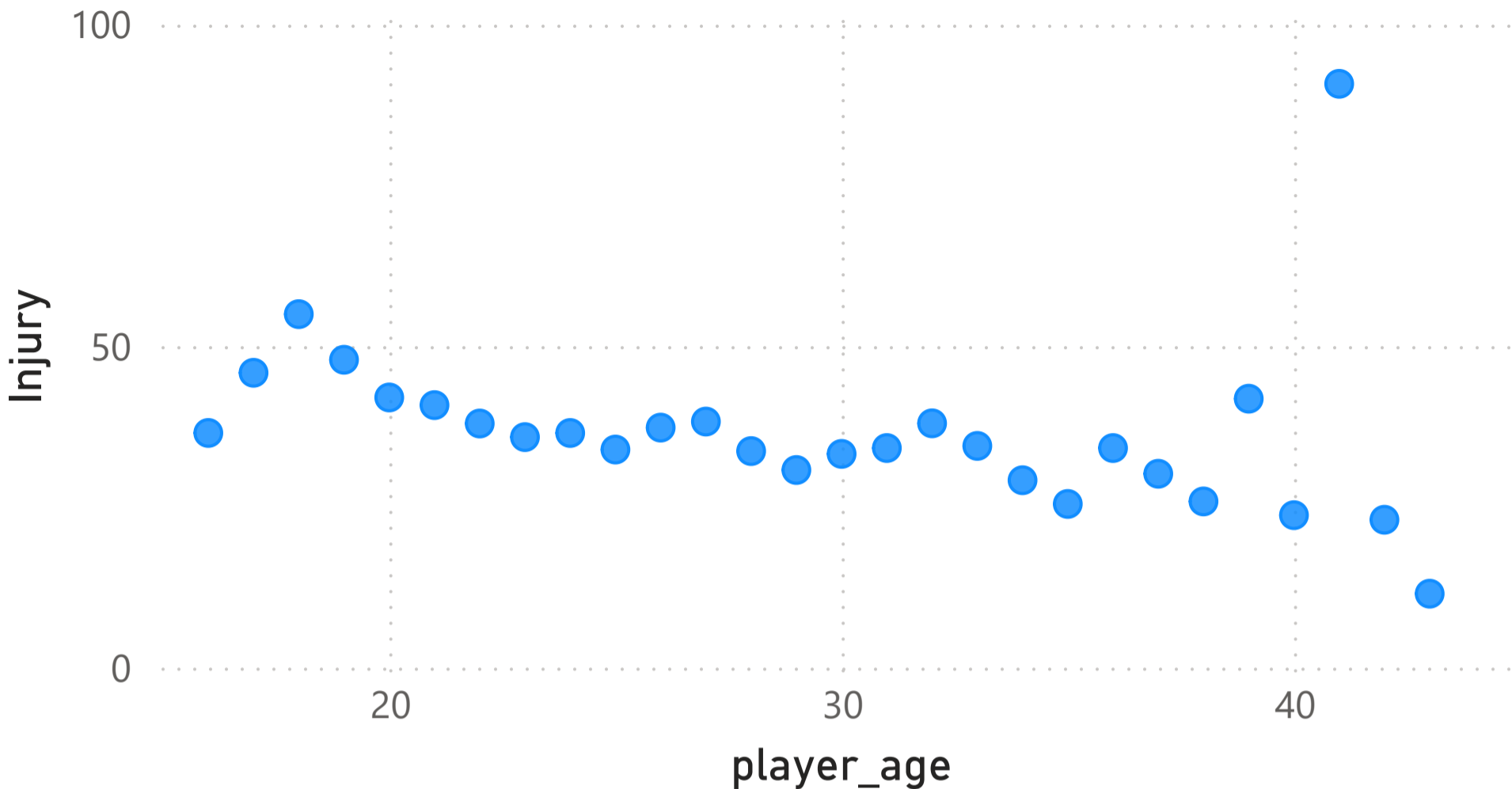
- AC Milan
- Ajaccio
- Almeria
- Angers
- Arminia Bielefeld
- Arsenal
- AS Roma
- Aston Villa
- Atalanta
- Athletic Bilbao
- Atletico Madrid
- Augsburg
- Auxerre
- Barcelona
- Bayer Leverkusen
- Bayern Munich
- Benevento
- Bochum
- Bologna
- Bordeaux
- Borussia Dortmund
- Borussia Mönchengladbach
- Borussia Monchengladbach
- Bournemouth
- Brentford
- Brest
- Brighton
- Burnley
- Cadiz
- Cagliari
- Celta Vigo
- Chelsea

High-risk players are characterized by either frequent minor injuries or fewer but long recovery periods.

Top 20 High-Risk Players (Across All Clubs)

player_name	Injury Count	Total Days Missed	Average Days Missed
Sasa Kalajdzic	11	1672	152.00
Kortney Hause	5	1174	234.80
Rob Holding	5	1113	222.60
Wesley Fofana	14	1102	78.71
Enes Ünal	9	1017	113.00
Jack O'Connell	1	1013	1013.00
Jeff Reine-Adélaïde	12	981	81.75
Ronaldo Vieira	8	958	119.75
Mateu Morey	10	930	93.00
Total	160	19489	121.81

Average Injury Duration by Player Age



Injury Severity by Position and Age

player_position	16	17	18	19	20	21	22	23	24	25	26	27	28	29	30	31	32	33	34	35	36	37	38	39	40
Attacking Midfield	58.00	38.00	49.65	43.70	45.23	38.16	35.15	38.48	27.16	21.81	32.64	40.61	32.05	33.40	25.98	27.59	29.46	32.22	19.95	21.96	16.50	20.25			
Central Midfield		40.67	44.73	48.09	43.22	46.41	33.30	34.86	32.68	33.73	36.39	35.56	31.09	28.29	30.08	32.40	39.78	35.07	26.83	20.09	19.32	13.71	56.25	126.00	
Centre-Back			49.97	40.99	43.07	37.85	41.66	33.07	40.47	36.29	31.55	45.70	33.68	29.00	34.57	39.26	49.87	40.90	34.48	33.60	27.83	40.19	33.50	20.00	17.00
Defensive Midfield		82.00	88.24	52.00	36.06	44.31	33.84	33.94	30.80	35.83	24.36	33.29	30.61	30.13	33.90	21.95	43.72	40.21	27.28	42.87	28.94	12.80	10.25	31.33	8.00
Forward	44.50	30.43	50.32	47.81	42.31	42.37	46.09	29.93	38.83	39.66	54.67	39.33	31.05	29.99	34.06	38.96	28.79	26.13	37.15	19.83	39.97	11.20	13.33	36.43	25.00
Goalkeeper		48.67	80.00	62.94	50.88	54.26	68.68	52.28	46.41	42.42	39.28	30.38	34.00	33.30	35.82	23.39	36.92	34.71	25.40	25.47	48.84	54.74	25.00	61.00	17.00
Left Midfield				8.00	25.50	13.00	35.65	27.77	36.40	22.36	52.63	14.80	25.80	17.88	18.00	164.00	24.67	30.50							
Left Winger		66.00	61.15	46.00	50.53	31.88	35.55	40.49	43.61	31.72	44.41	34.92	36.27	22.57	21.63	27.51	15.11	23.88	12.64	57.00		18.50	13.00	12.40	64.00
Left-Back		138.00	55.10	68.08	31.77	45.52	27.84	33.39	36.29	32.04	47.92	38.88	38.93	33.13	38.76	30.41	31.95	63.56	19.29	25.79	122.67	43.00	43.50		
Midfielder														15.00											
Right Midfield			71.00	11.50	14.00	29.00	25.00	22.50	29.50	32.50	53.00	29.00	43.50	104.50	80.40	45.38	19.25	27.40	12.00	17.33	37.80	17.75			
Right Winger	7.00	26.75	39.00	44.07	37.17	41.97	33.07	31.56	32.03	30.63	28.23	31.78	37.63	34.47	43.96	38.11	41.89	24.24	23.87	16.61	15.75		24.00	14.00	
Right-Back			47.38	60.13	38.59	43.15	39.44	51.79	33.36	31.17	38.81	34.50	37.20	31.41	29.42	35.60	35.33	29.58	38.76	19.68	20.77	29.00	27.50	8.00	
Second Striker		15.00	60.00	55.00	54.00	11.57	23.55	23.07	13.67	42.50	11.80	20.29	19.21	20.14	38.19	34.50	22.82	25.18	13.57	41.20		13.33			
Total	36.50	45.86	54.98	47.88	42.02	40.83	37.97	35.85	36.49	33.92	37.33	38.27	33.68	30.74	33.24	34.15	38.00	34.48	29.15	25.46	34.15	30.15	25.85	41.83	23.70