

ATLIQ HOSPITALITY

Filter by City

All



Clear all slicers

May, 2022

June, 2022

July, 2022

W
19

W
20

W
21

W
22

W
23

W
24

W
25

W
26

W
27

W
28

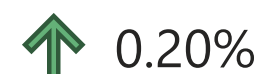
W
29

W
30

W
31

Revenue

1.69bn



0.20%

RevPar

7,337



0.20%

DSRN

2,528



0.00%

Occupancy %

57.79%



0.01%

ADR

12,696



0.19%

Realisation %

70.14%

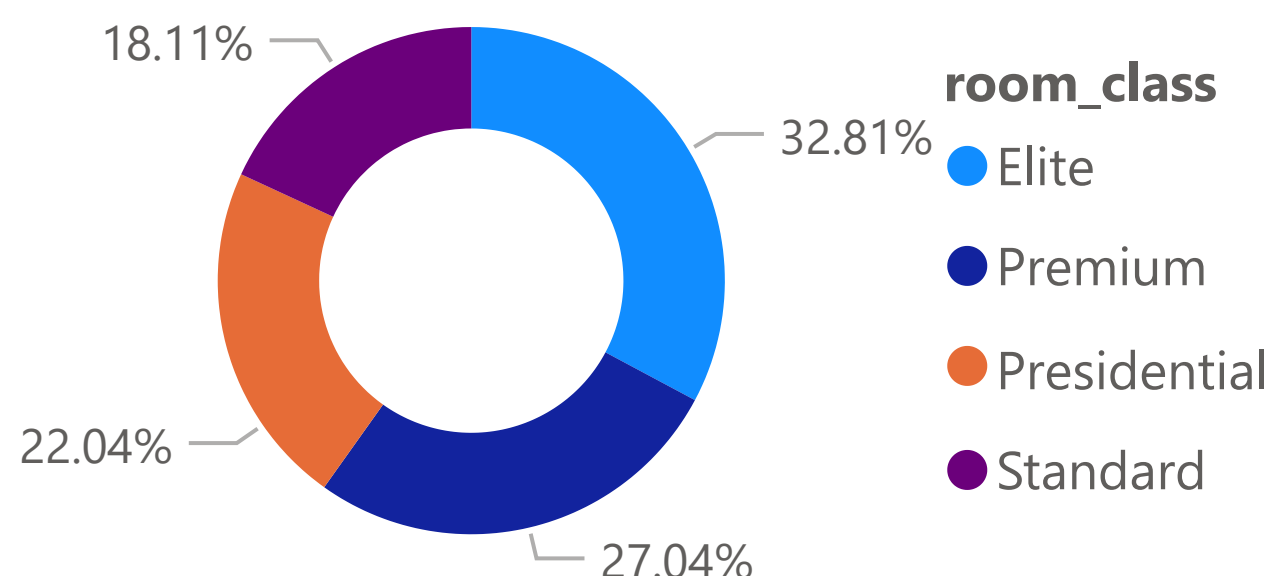


0.00%

Revenue by

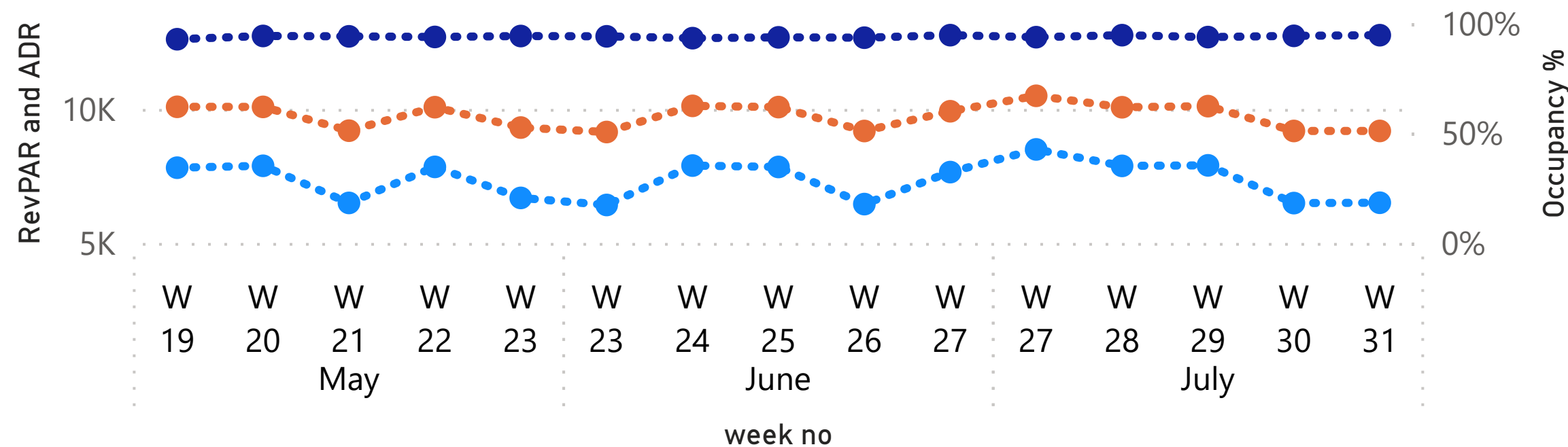
Category

Class



Trends by Key Matrix

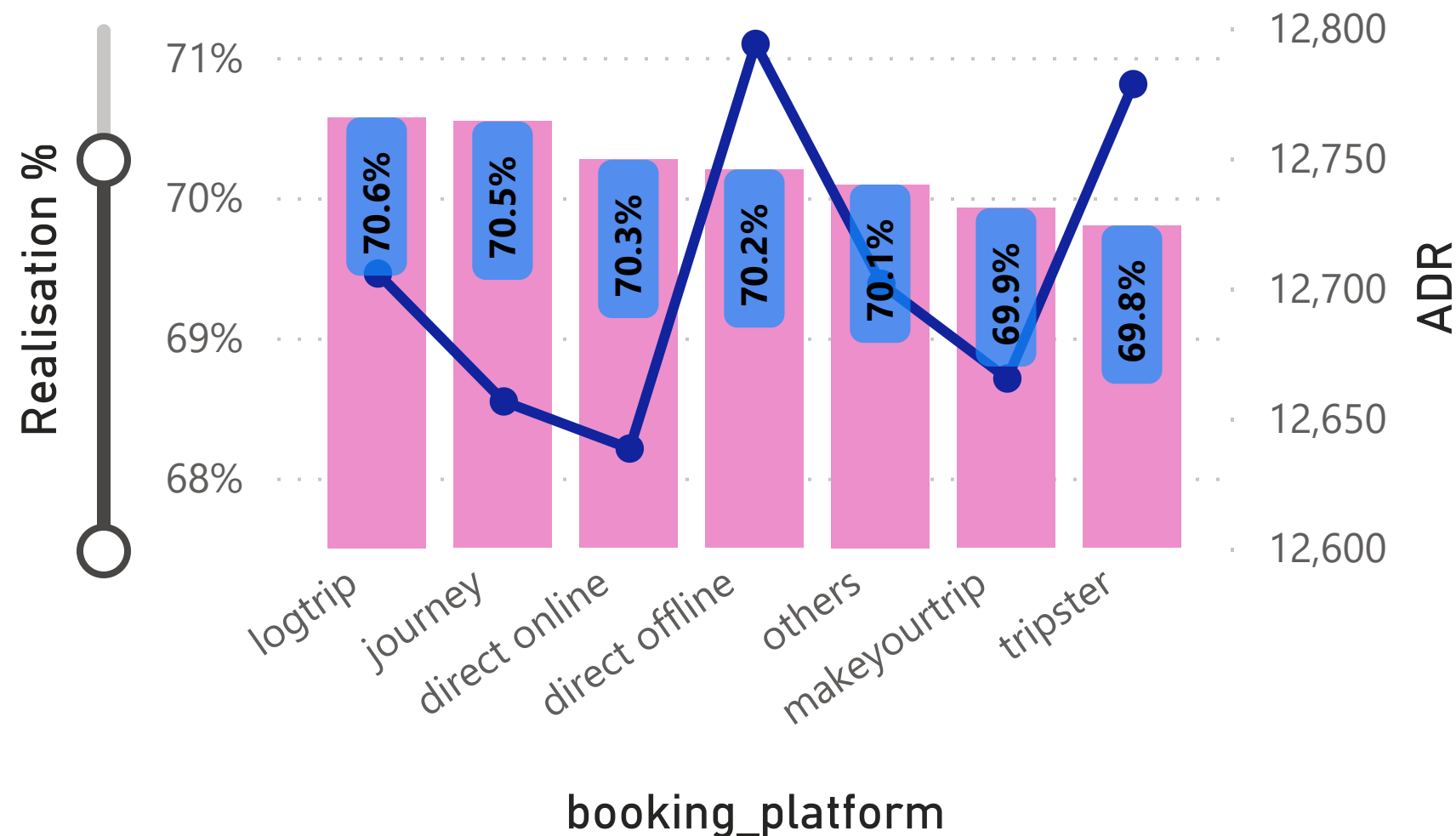
● RevPAR ● ADR ● Occupancy %



Week Type	RevPAR	Occupancy %	ADR
weekday	7,082.53	55.85%	12,682.41
weekend	7,971.63	62.64%	12,725.49
Total	7,336.56	57.79%	12,695.75

Realisation % and ADR by booking_platform

● Realisation % ● ADR



property_id	property name	city	Revenue	RevPAR	Occupancy %	ADR	DSRN	DBRN	DURN	Realisation %	Cancellation %	Average rating
16562	Atliq Bay	Delhi	56M	6,253.81	53.40%	11,712	98.00	52.33	36.29	69.34%	25.24%	3.07
17562	Atliq Bay	Mumbai	51M	6,803.24	44.86%	15,167	83.00	37.23	25.91	69.60%	25.44%	2.37
18562	Atliq Bay	Hyderabad	68M	6,216.08	65.81%	9,446	121.00	79.63	55.90	70.20%	24.68%	4.31
19562	Atliq Bay	Bangalore	81M	9,312.48	65.66%	14,183	96.00	63.03	44.42	70.47%	24.29%	4.28
16561	Atliq Blu	Delhi	57M	8,611.61	65.66%	13,115	73.00	47.93	33.48	69.85%	25.56%	4.28
17561	Atliq Blu	Mumbai	73M	9,446.54	66.19%	14,271	85.00	56.26	39.46	70.14%	24.41%	4.30
18561	Atliq Blu	Hyderabad	55M	5,679.44	65.46%	8,676	107.00	70.04	49.29	70.36%	24.27%	4.25
19561	Atliq Blu	Bangalore	72M	6,773.87	53.25%	12,722	117.00	62.30	43.48	69.80%	24.64%	3.08
16560	Atliq City	Delhi	54M	6,280.66	53.61%	11,714	95.00	50.93	36.26	71.20%	24.03%	3.01
17560	Atliq City	Mumbai	87M	7,763.25	53.07%	14,629	123.00	65.27	45.37	69.51%	25.12%	3.04
18560	Atliq City	Hyderabad	60M	6,068.36	66.07%	9,185	109.00	72.01	51.07	70.91%	24.13%	4.26
19560	Atliq City	Bangalore	81M	8,964.92	65.53%	13,680	99.00	64.88	44.77	69.00%	26.46%	4.28
16559	Atliq Exotica	Mumbai	117M	10,629.46	65.85%	16,141	121.00	79.68	56.09	70.39%	24.63%	4.32
17559	Atliq Exotica	Mumbai	93M	10,106.67	66.09%	15,293	101.00	66.75	47.26	70.81%	24.04%	4.32
18559	Atliq Exotica	Hyderabad	47M	4,061.33	44.57%	9,111	128.00	57.05	40.26	70.57%	24.33%	2.33
19559	Atliq Exotica	Bangalore	59M	6,851.26	53.73%	12,751	95.00	51.04	36.12	70.76%	24.54%	3.04
16558	Atliq Grands	Delhi	36M	7,525.47	65.81%	11,436	52.00	34.22	23.96	70.01%	25.08%	4.25
17558	Atliq Grands	Mumbai	74M	7,953.33	53.60%	14,839	102.00	54.67	38.22	69.91%	25.67%	3.05
18558	Atliq Grands	Hyderabad	46M	5,513.93	53.38%	10,331	91.00	48.57	33.87	69.73%	25.07%	3.06
Total			1688M	7,336.56	57.79%	12,696	2,528.00	1,460.87	1,024.64	70.14%	24.84%	3.62