

# Cucumber Report

May 2, 2024, 1:05:00 AM

Start : May 02, 12:46:55.353 AM

End : May 02, 1:04:59.577 AM

Duration : 18 m 4.224 s

Features

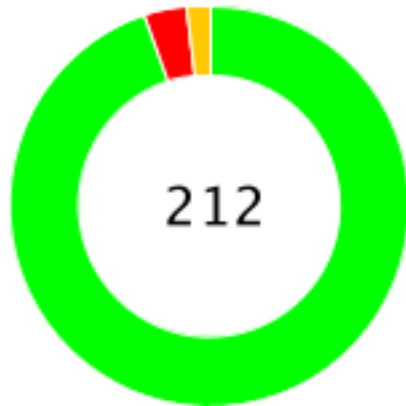
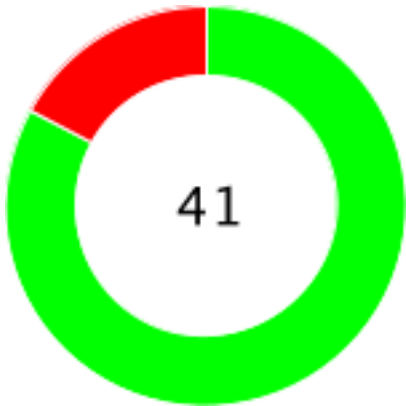
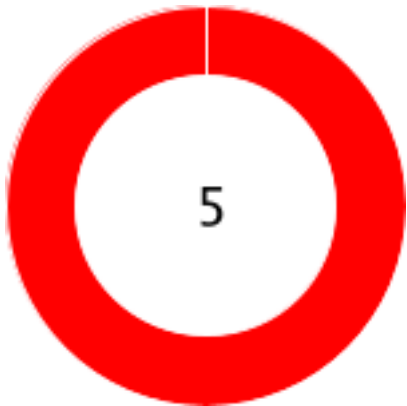
Scenarios

Steps

PASSED - 0  
FAILED - 5  
SKIPPED - 0

PASSED - 34  
FAILED - 7  
SKIPPED - 0

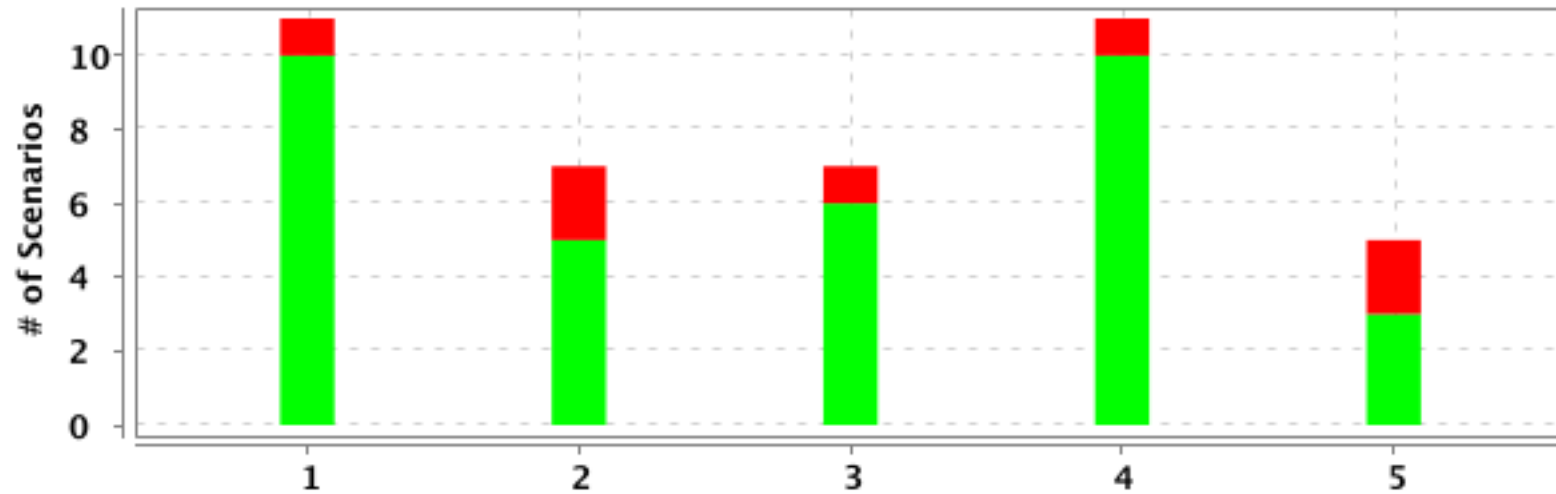
PASSED - 201  
FAILED - 7  
SKIPPED - 4



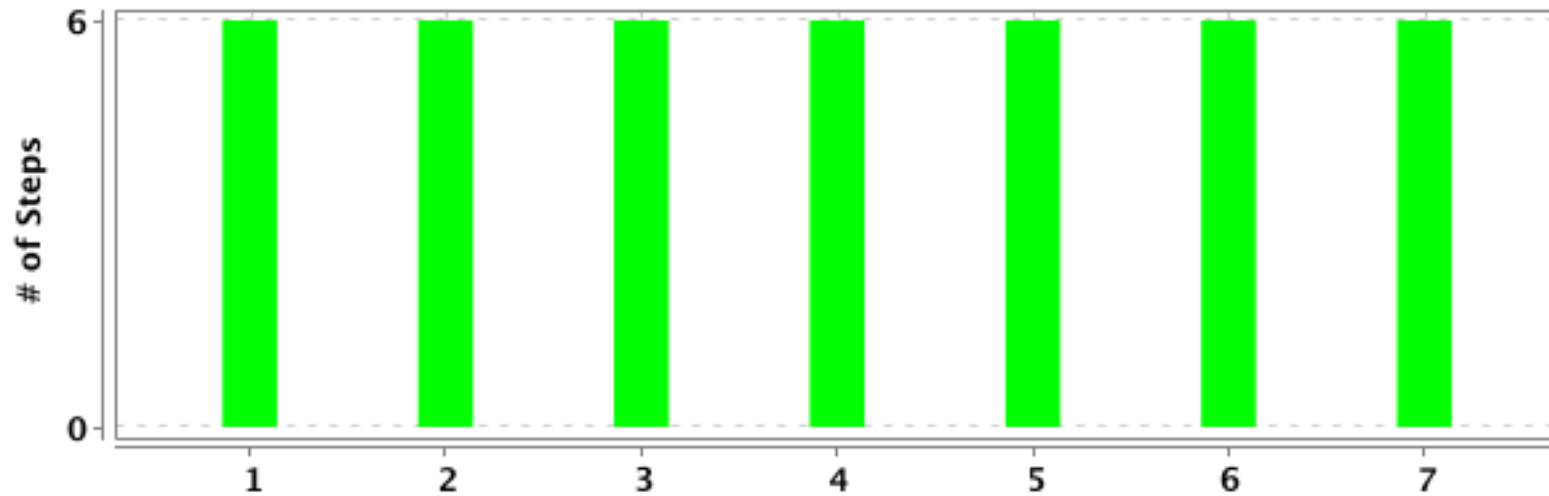
Feature		Scenario				Step			
Name	Duration	T	P	F	S	T	P	F	S
<u>Batch Management</u>	6 m 36.484 s	11	10	1	0	66	64	1	1
<u>Dashboard Page</u>	2 m 15.319 s	7	5	2	0	28	26	2	0
<u>Login page validation</u>	1 m 41.192 s	7	6	1	0	20	18	1	1
<u>Manage program Validation</u>	4 m 59.567 s	11	10	1	0	67	65	1	1
<u>User Page validation</u>	2 m 31.595 s	5	3	2	0	31	28	2	1

#	Feature Name	Scenario Name
1	<u>Batch Management</u>	<u>Validate row-level editicon</u>
2	<u>Dashboard Page</u>	<u>Verify LMS title alignment</u>
3		<u>Validate navigation bar text and allignment</u>
4	<u>Login page validation</u>	<u>Verify logo is present</u>
5	<u>Manage program Validation</u>	<u>Validating Delete Functionality row level delete and alert options</u>
6	<u>User Page validation</u>	<u>Validate Search Field in the User Page</u>
7		<u>Validate Fields without entering data in User page</u>

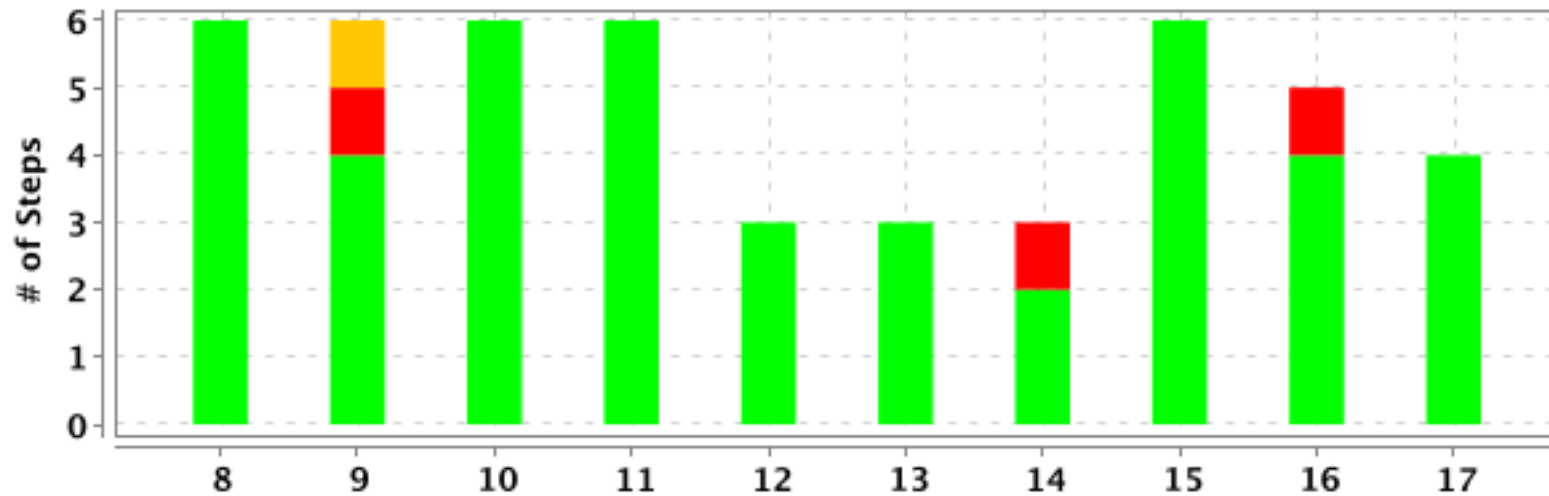
<b>TAG</b>	<b>Scenario</b>				<b>Feature</b>			
<b>Name</b>	<b>T</b>	<b>P</b>	<b>F</b>	<b>S</b>	<b>T</b>	<b>P</b>	<b>F</b>	<b>S</b>
@tag1	2	2	0	0	2	0	2	0
@tag2	8	8	0	0	2	0	2	0
@tag3	2	0	2	0	2	0	2	0
@tag4	2	2	0	0	2	0	2	0
@tag5	2	1	1	0	2	0	2	0
@tag6	1	1	0	0	1	0	1	0
@tag7	1	1	0	0	1	0	1	0
@LMSModule	7	6	1	0	1	0	1	0
@UserModule	5	3	2	0	1	0	1	0



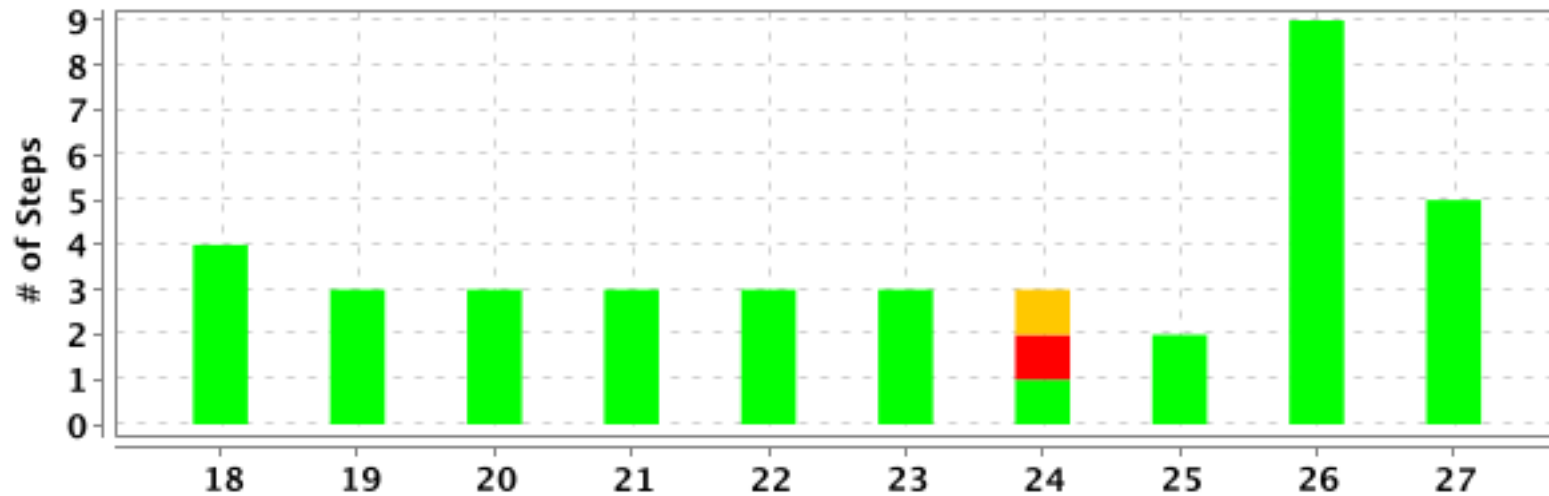
#	Feature Name	T	P	F	S	Duration
1	<u>Batch Management</u>	11	10	1	0	6 m 36.484 s
2	<u>Dashboard Page</u>	7	5	2	0	2 m 15.319 s
3	<u>Login page validation</u>	7	6	1	0	1 m 41.192 s
4	<u>Manage program Validation</u>	11	10	1	0	4 m 59.567 s
5	<u>User Page validation</u>	5	3	2	0	2 m 31.595 s



#	Feature Name	Scenario Name	T	P	F	S	Duration
1	<u>Batch Management</u>	<u>Validate header, data table header, footer, pagination, and default state of delete button in the Batch Page</u>	6	6	0	0	25.036 s
2		<u>Comprehensive validation and submission of the new batch form in the popup</u>	6	6	0	0	34.034 s
3		<u>Comprehensive validation and submission of the new batch form in the popup</u>	6	6	0	0	35.396 s
4		<u>Comprehensive validation and submission of the new batch form in the popup</u>	6	6	0	0	30.601 s
5		<u>Comprehensive validation and submission of the new batch form in the popup</u>	6	6	0	0	34.080 s
6		<u>Comprehensive validation and submission of the new batch form in the popup</u>	6	6	0	0	34.936 s
7		<u>Comprehensive validation and submission of the new batch form in the popup</u>	6	6	0	0	35.334 s

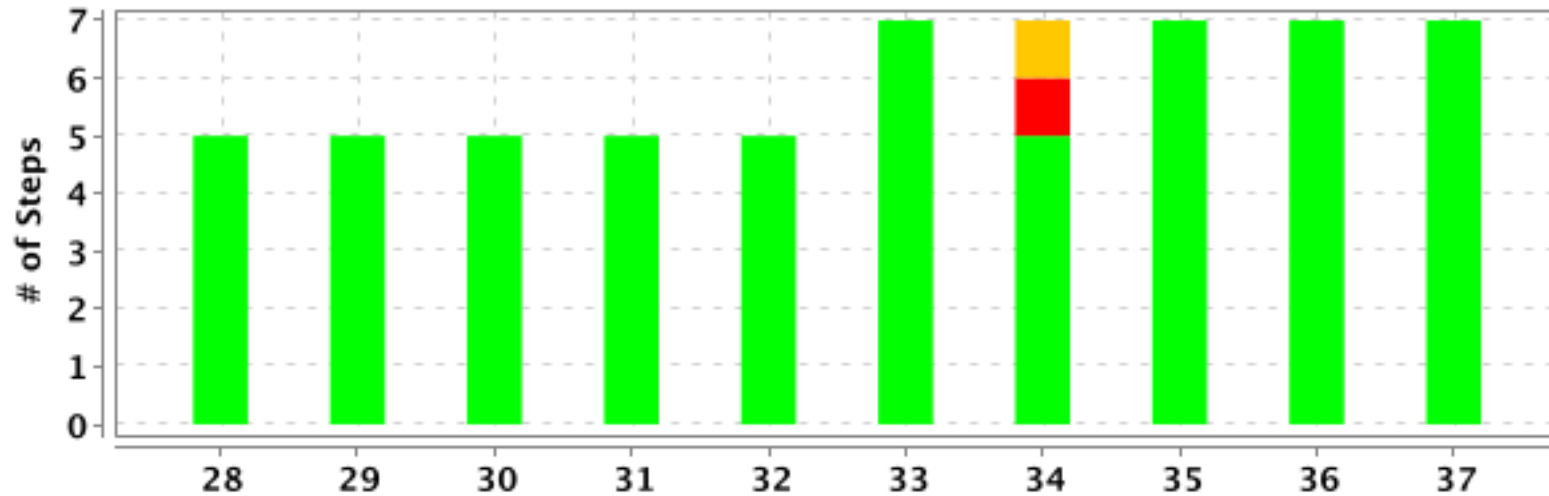


#	Feature Name	Scenario Name	T	P	F	S	Duration
8	<u>Batch Management</u>	<u>Comprehensive validation and submission of the new batch form in the popup</u>	6	6	0	0	35.458 s
9		<u>Validate row-level editicon</u>	6	4	1	1	45.193 s
10		<u>Validate row-level delete and alert options</u>	6	6	0	0	37.766 s
11		<u>Validate the delete functionality with multiple selections</u>	6	6	0	0	48.403 s
12	<u>Dashboard Page</u>	<u>Verify after login admin lands on manage program as dashboard page</u>	3	3	0	0	19.586 s
13		<u>Verify LMS title</u>	3	3	0	0	19.328 s
14		<u>Verify LMS title alignment</u>	3	2	1	0	19.209 s
15		<u>Validate navigation bar by order</u>	6	6	0	0	17.774 s
16		<u>Validate navigation bar text and alignment</u>	5	4	1	0	20.116 s
17		<u>Verify the response time</u>	4	4	0	0	19.262 s

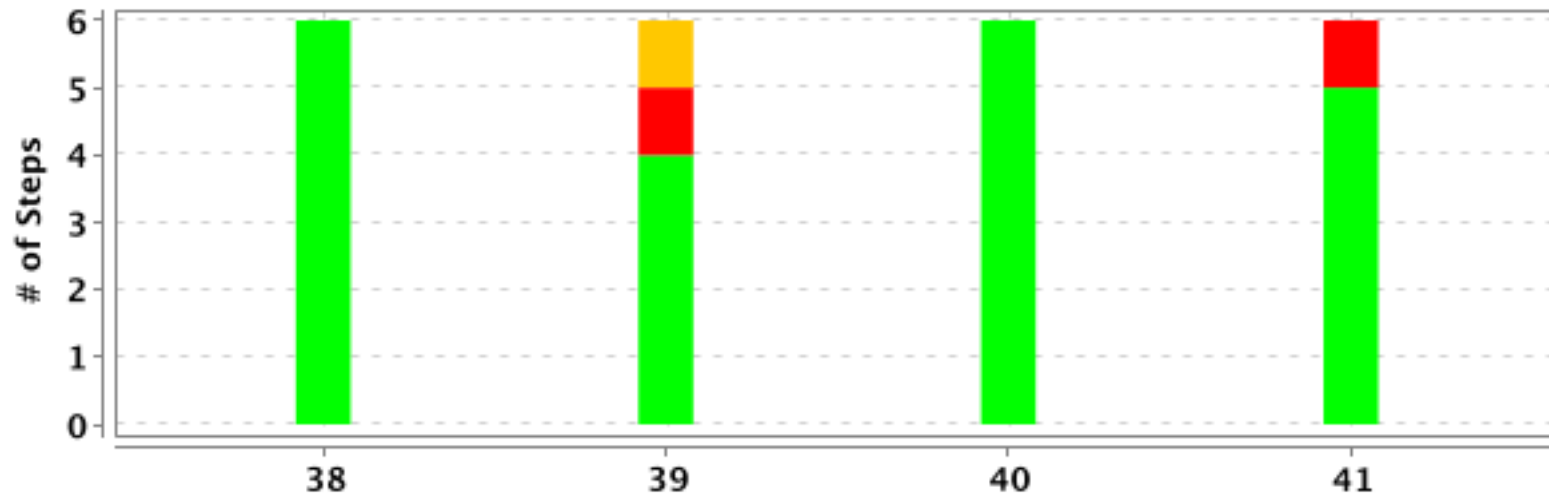


#	Feature Name	Scenario Name	T	P	F	S	Duration
18	<u>Dashboard Page</u>	<u>Verify Logout button function</u>	4	4	0	0	19.964 s
19	<u>Login page validation</u>	<u>Validating Login process for User with valid data</u>	3	3	0	0	16.864 s
20		<u>Validating Login process for User with valid data</u>	3	3	0	0	14.844 s
21		<u>Validating Login process for User with valid data</u>	3	3	0	0	14.736 s
22		<u>Validating Login process for User with valid data</u>	3	3	0	0	15.325 s
23		<u>Verify text field is present</u>	3	3	0	0	13.518 s
24		<u>Verify logo is present</u>	3	1	1	1	14.899 s
25		<u>Verify elements in login screen</u>	2	2	0	0	10.947 s
26	<u>Manage program Validation</u>	<u>Validate header,footer,pagination and default state of delete button in the Program page</u>	9	9	0	0	22.262 s
27		<u>Data Table</u>	5	5	0	0	24.622 s





#	Feature Name	Scenario Name	T	P	F	S	Duration
28	<u>Manage program Validation</u>	<u>Data Table</u>	5	5	0	0	31.095 s
29		<u>Data Table</u>	5	5	0	0	31.126 s
30		<u>Data Table</u>	5	5	0	0	30.833 s
31		<u>Data Table</u>	5	5	0	0	25.882 s
32		<u>Data Table</u>	5	5	0	0	28.889 s
33		<u>Validating Edit functionality</u>	7	7	0	0	27.630 s
34		<u>Validating Delete Functionality row level delete and alert options</u>	7	5	1	1	25.501 s
35		<u>Validate the delete functionality with multiple selections</u>	7	7	0	0	24.784 s
36	<u>User Page validation</u>	<u>sorting prgName progDescriptio Status</u>	7	7	0	0	26.798 s
37		<u>Validate header, footer, pagination, and default state of delete button in the User Page</u>	7	7	0	0	25.826 s

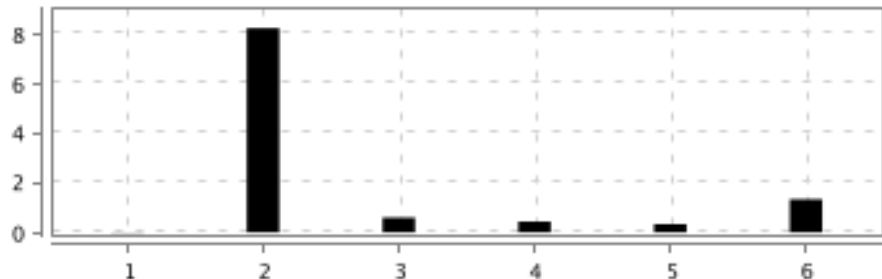



#	Feature Name	Scenario Name	T	P	F	S	Duration
38	<u>User Page validation</u>	<u>Validate data table Elements in the User Page</u>	6	6	0	0	25.771 s
39		<u>Validate Search Field in the User Page</u>	6	4	1	1	24.319 s
40		<u>Validate popup on New User Window</u>	6	6	0	0	30.194 s
41		<u>Validate Fields without entering data in User page</u>	6	5	1	0	45.411 s

## Batch Management

<div>FAILED</div> <div>DURATION - 6 m 36.484 s</div>		<div>Scenarios</div> <div>Total - 11</div> <div>Pass - 10</div> <div>Fail - 1</div> <div>Skip - 0</div>		<div><div></div></div>	<div>Steps</div> <div>Total - 66</div> <div>Pass - 64</div> <div>Fail - 1</div> <div>Skip - 1</div>		<div><div></div></div>
<div>/ 12:46:55.353 AM // 12:53:31.837 AM /</div>							

### Validate header,data table header, footer, pagination, and default state of delete button in the Batch Page

<div>PASSED</div>	<div>DURATION - 25.036 s</div>	<div></div>	<div>Steps</div> <div>Total - 6</div> <div>Pass - 6</div> <div>Fail - 0</div> <div>Skip - 0</div>	<div></div>
<div>/ 12:46:55.354 AM // 12:47:20.390 AM /</div>				
<div>Batch Management</div>				
<div>@tag1</div>				

#	Step / Hook Details	Status	Duration
1	Given Admin is logged into the LMS portal and on the dashboard page	PASSED	0.018 s
2	And Admin navigates to the 'Batch' page from the navigation bar clicking "Batch icon"	PASSED	8.238 s
3	Then Admin should see 'Manage Batch' in the header and the total number of records in the footer in the Batch Page	PASSED	0.598 s
4	And the data table should show headers "Batch name", "Batch Description", "Batch Status", "No. of classes", "Program Name", "Edit/Delete"	PASSED	0.442 s
5	And Admin should see pagination controls under the data table and the multipedelete button should be disabled	PASSED	0.324 s
6	And the checkbox edit ,delete icons for each row should be enabled	PASSED	1.330 s

### Comprehensive validation and submission of the new batch form in the popup

<b>PASSED</b>	<b>DURATION - 34.034 s</b>		<b>Steps</b> Total - 6 Pass - 6 Fail - 0 Skip - 0	
/ 12:47:20.488 AM // 12:47:54.522 AM /				
<b>Batch Management</b>				
@tag2				

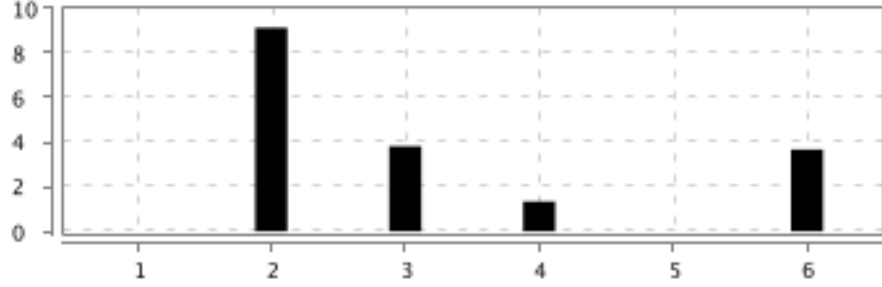

#	Step / Hook Details	Status	Duration
1	Given Admin is logged into the LMS portal and on the dashboard page	PASSED	0.002 s
2	And Admin navigates to the 'Batch' page from the navigation bar clicking "Batch icon"	PASSED	8.445 s
3	When Admin clicks on "+ A New Batch" button to open the Batch details popup with all necessary fields	PASSED	4.322 s
4	And Admin attempts to enter "", "SDET", "ACTIVE", "34", and "JAVA" in the popup and clicks "save"	PASSED	1.168 s
5	Then Admin should see valid inputs or error messages corresponding to each field in the popup	PASSED	0.000 s
6	And the outcome should be ""Batch Name is required.""	PASSED	7.520 s

### Comprehensive validation and submission of the new batch form in the popup

<b>PASSED</b>	<b>DURATION - 35.396 s</b>		<b>Steps</b> Total - 6 Pass - 6 Fail - 0 Skip - 0	
/ 12:47:54.548 AM // 12:48:29.944 AM /				
<b>Batch Management</b>				
@tag2				

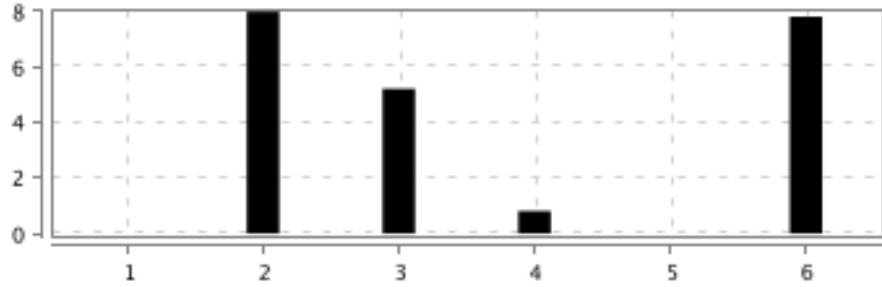

#	Step / Hook Details	Status	Duration
1	Given Admin is logged into the LMS portal and on the dashboard page	PASSED	0.003 s
2	And Admin navigates to the 'Batch' page from the navigation bar clicking "Batch icon"	PASSED	8.837 s
3	When Admin clicks on "+ A New Batch" button to open the Batch details popup with all necessary fields	PASSED	5.112 s
4	And Admin attempts to enter "B01", "SDET", "ACTIVE", "", and "PYTHON" in the popup and clicks "save"	PASSED	0.766 s
5	Then Admin should see valid inputs or error messages corresponding to each field in the popup	PASSED	0.000 s
6	And the outcome should be ""Number of Classes is required.""	PASSED	7.697 s

### Comprehensive validation and submission of the new batch form in the popup

<div>PASSED</div> <div>DURATION - 30.601 s</div>	<div></div>	<div>Steps</div> <div>Total - 6</div> <div>Pass - 6</div> <div>Fail - 0</div> <div>Skip - 0</div>	<div></div>
<div>/ 12:48:29.961 AM // 12:49:00.562 AM /</div>			
<div>Batch Management</div>			
<div>@tag2</div>			

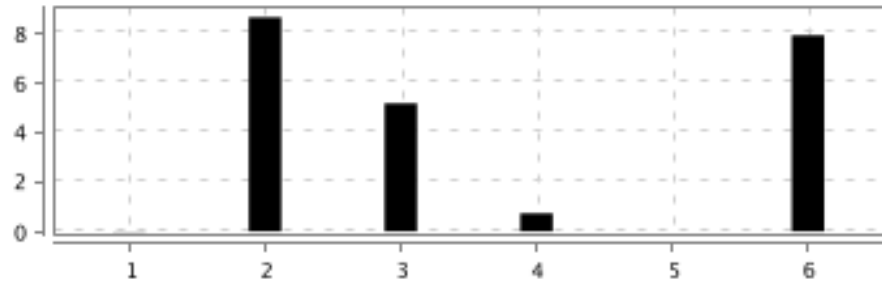

#	Step / Hook Details	Status	Duration
1	Given Admin is logged into the LMS portal and on the dashboard page	PASSED	0.006 s
2	And Admin navigates to the 'Batch' page from the navigation bar clicking "Batch icon"	PASSED	9.118 s
3	When Admin clicks on "+ A New Batch" button to open the Batch details popup with all necessary fields	PASSED	3.817 s
4	And Admin attempts to enter "B02", "SDET", "ACTIVE", "88", and "" in the popup and clicks "save"	PASSED	1.332 s
5	Then Admin should see valid inputs or error messages corresponding to each field in the popup	PASSED	0.001 s
6	And the outcome should be ""Program Name is required.""	PASSED	3.669 s

### Comprehensive validation and submission of the new batch form in the popup

<div>PASSED</div> <div>DURATION - 34.080 s</div>	<div></div>	<div>Steps</div> <div>Total - 6</div> <div>Pass - 6</div> <div>Fail - 0</div> <div>Skip - 0</div>	<div></div>
<div>/ 12:49:00.578 AM // 12:49:34.658 AM /</div>			
<div>Batch Management</div>			
<div>@tag2</div>			

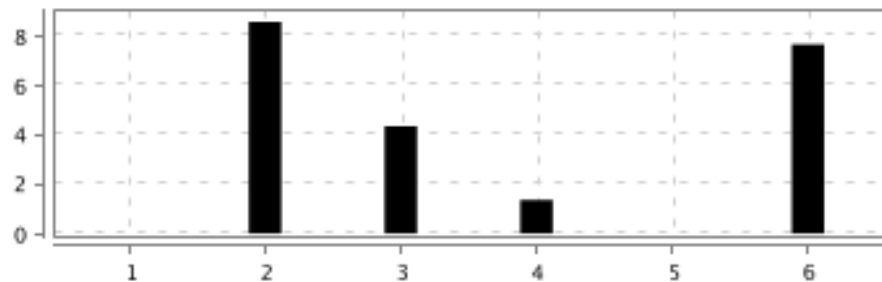

#	Step / Hook Details	Status	Duration
1	Given Admin is logged into the LMS portal and on the dashboard page	PASSED	0.004 s
2	And Admin navigates to the 'Batch' page from the navigation bar clicking "Batch icon"	PASSED	7.978 s
3	When Admin clicks on "+ A New Batch" button to open the Batch details popup with all necessary fields	PASSED	5.213 s
4	And Admin attempts to enter "B09", "", "ACTIVE", "44", and "JAVA" in the popup and clicks "save"	PASSED	0.810 s
5	Then Admin should see valid inputs or error messages corresponding to each field in the popup	PASSED	0.000 s
6	And the outcome should be ""Batch Description is required.""	PASSED	7.795 s

## Comprehensive validation and submission of the new batch form in the popup

<div>PASSED</div> <div>DURATION - 34.936 s</div>	<div></div>	<div>Steps</div> <div>Total - 6</div> <div>Pass - 6</div> <div>Fail - 0</div> <div>Skip - 0</div>	<div></div>
<div>/ 12:49:34.671 AM // 12:50:09.607 AM /</div>			
<div>Batch Management</div>			
<div>@tag2</div>			

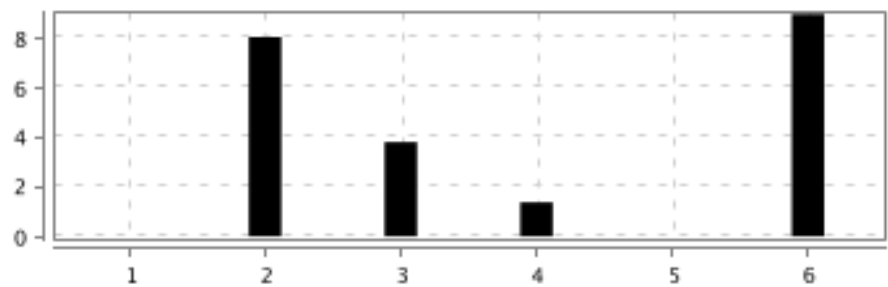

#	Step / Hook Details	Status	Duration
1	Given Admin is logged into the LMS portal and on the dashboard page	PASSED	0.008 s
2	And Admin navigates to the 'Batch' page from the navigation bar clicking "Batch icon"	PASSED	8.626 s
3	When Admin clicks on "+ A New Batch" button to open the Batch details popup with all necessary fields	PASSED	5.163 s
4	And Admin attempts to enter "B01", "SDET", "ACTIVE", "56", and "PLAYWRIGHT" in the popup and clicks "save"	PASSED	0.723 s
5	Then Admin should see valid inputs or error messages corresponding to each field in the popup	PASSED	0.000 s
6	And the outcome should be ""Batch already exists with given Batch Name""	PASSED	7.907 s

## Comprehensive validation and submission of the new batch form in the popup

<div>PASSED</div>	<div>DURATION - 35.334 s</div>	<div></div>	<div><div>Steps</div><div>Total - 6</div><div>Pass - 6</div><div>Fail - 0</div><div>Skip - 0</div></div>	<div></div>
/ 12:50:09.617 AM // 12:50:44.951 AM /				
Batch Management				
@tag2				

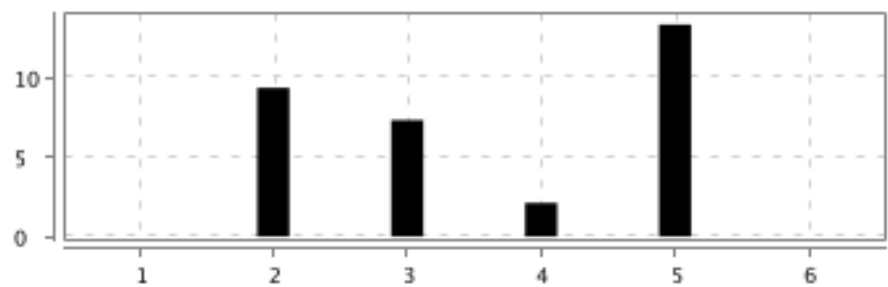

#	Step / Hook Details	Status	Duration
1	Given Admin is logged into the LMS portal and on the dashboard page	PASSED	0.004 s
2	And Admin navigates to the 'Batch' page from the navigation bar clicking "Batch icon"	PASSED	8.566 s
3	When Admin clicks on "+ A New Batch" button to open the Batch details popup with all necessary fields	PASSED	4.344 s
4	And Admin attempts to enter "B09", "SDET", "", "10", and "playwright" in the popup and clicks "save"	PASSED	1.363 s
5	Then Admin should see valid inputs or error messages corresponding to each field in the popup	PASSED	0.000 s
6	And the outcome should be ""status is required""	PASSED	7.648 s

## Comprehensive validation and submission of the new batch form in the popup

<div>PASSED</div> <div>DURATION - 35.458 s</div>	<div></div>	<div>Steps</div> <div>Total - 6</div> <div>Pass - 6</div> <div>Fail - 0</div> <div>Skip - 0</div>	<div></div>
<div>/ 12:50:44.967 AM // 12:51:20.425 AM /</div>			
<div>Batch Management</div>			
<div>@tag2</div>			

#	Step / Hook Details	Status	Duration
1	Given Admin is logged into the LMS portal and on the dashboard page	PASSED	0.002 s
2	And Admin navigates to the 'Batch' page from the navigation bar clicking "Batch icon"	PASSED	8.038 s
3	When Admin clicks on "+ A New Batch" button to open the Batch details popup with all necessary fields	PASSED	3.800 s
4	And Admin attempts to enter "SURFER", "SDET", "ACTIVE", "6", and "SELENIUM" in the popup and clicks "save"	PASSED	1.367 s
5	Then Admin should see valid inputs or error messages corresponding to each field in the popup	PASSED	0.000 s
6	And the outcome should be ""Successfully batch created""	PASSED	8.963 s

## Validate row-level editicon

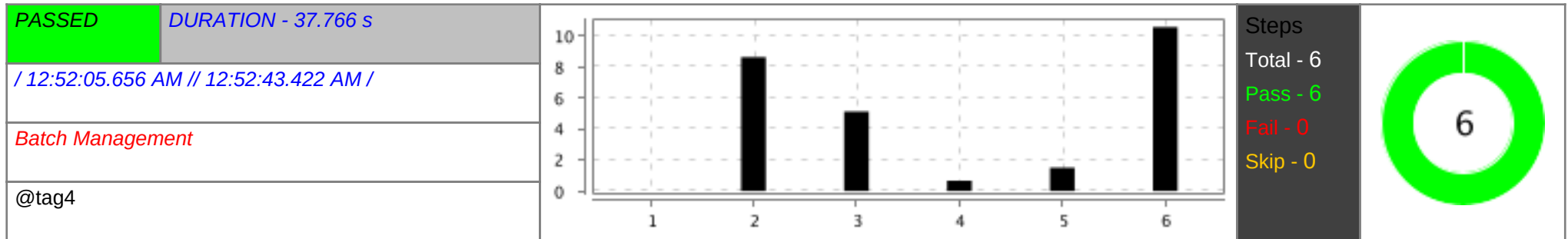
<div>FAILED</div> <div>DURATION - 45.193 s</div>		<div></div>	<div>Steps</div> <div>Total - 6</div> <div>Pass - 4</div> <div>Fail - 1</div> <div>Skip - 1</div>	<div></div>
/ 12:51:20.441 AM // 12:52:05.634 AM /				
Batch Management				
@tag3				

#	Step / Hook Details	Status	Duration
1	Given Admin is logged into the LMS portal and on the dashboard page	PASSED	0.007 s
2	And Admin navigates to the 'Batch' page from the navigation bar clicking "Batch icon"	PASSED	9.367 s
3	When Admin clicks the edit icon on a specific batch row and batch details popup appears	PASSED	7.326 s
4	And Admin clicks "save" and the successfully batch updated is displayed	PASSED	2.108 s
5	When Admin erase the mandatory field error message appear	FAILED	13.351 s
	org.openqa.selenium.NoSuchElementException: no such element: Unable to locate element: {"method":"xpath","selector":"//*[@id="text-		

#	Step / Hook Details	Status	Duration
	<p>danger"]") (Session info: chrome=124.0.6367.118) For documentation on this error, please visit: <a href="https://selenium.dev/exceptions/#no_such_element">https://selenium.dev/exceptions/#no_such_element</a> Build info: version: '4.9.1', revision: 'eb2032df7f' System info: os.name: 'Mac OS X', os.arch: 'aarch64', os.version: '14.3.1', java.version: '17.0.2' Driver info: org.openqa.selenium.chrome.ChromeDriver Command: [c2151dec251fa95d28874c411c4b66ca, findElement {using=xpath, value=//*[@id="text-danger"]} Capabilities {acceptInsecureCerts: false, browserName: chrome, browserVersion: 124.0.6367.118, chrome: {chromedriverVersion: 124.0.6367.91 (51df0e5e17a8..., userDataDir: /var/folders/g0/62b0kvjj04b...}, fedcm:accounts: true, goog:chromeOptions: {debuggerAddress: localhost:50945}, networkConnectionEnabled: false, pageLoadStrategy: normal, platformName: mac, proxy: Proxy(), se:cdp: ws://localhost:50945/devtoo..., se:cdpVersion: 124.0.6367.118, setWindowRect: true, strictFileInteractability: false, timeouts: {implicit: 0, pageLoad: 300000, script: 30000}, unhandledPromptBehavior: dismiss and notify, webauthn:extension:credBlob: true, webauthn:extension:largeBlob: true, webauthn:extension:minPinLength: true, webauthn:extension:prf: true, webauthn:virtualAuthenticators: true} Session ID: c2151dec251fa95d28874c411c4b66ca</p> <p>at java.base/jdk.internal.reflect.NativeConstructorAccessorImpl.newInstance0(Native Method)  at java.base/jdk.internal.reflect.NativeConstructorAccessorImpl.newInstance(NativeConstructorAccessorImpl.java:77)  at java.base/jdk.internal.reflect.DelegatingConstructorAccessorImpl.newInstance(DelegatingConstructorAccessorImpl.java:45)  at java.base/java.lang.reflect.Constructor.newInstanceWithCaller(Constructor.java:499)  at java.base/java.lang.reflect.Constructor.newInstance(Constructor.java:480)  at org.openqa.selenium.remote.codec.w3c.W3CHttpResponseCodec.createException(W3CHttpResponseCodec.java:200)  at org.openqa.selenium.remote.codec.w3c.W3CHttpResponseCodec.decode(W3CHttpResponseCodec.java:133)  at org.openqa.selenium.remote.codec.w3c.W3CHttpResponseCodec.decode(W3CHttpResponseCodec.java:53)  at org.openqa.selenium.remote.HttpCommandExecutor.execute(HttpCommandExecutor.java:193)  at org.openqa.selenium.remote.service.DriverCommandExecutor.invokeExecute(DriverCommandExecutor.java:183)  at org.openqa.selenium.remote.service.DriverCommandExecutor.execute(DriverCommandExecutor.java:158)  at org.openqa.selenium.remote.RemoteWebDriver.execute(RemoteWebDriver.java:543)  at org.openqa.selenium.remote.ElementLocation\$ElementFinder\$2.findElement(ElementLocation.java:162)  at org.openqa.selenium.remote.ElementLocation.findElement(ElementLocation.java:60)  at org.openqa.selenium.remote.RemoteWebDriver.findElement(RemoteWebDriver.java:352)  at org.openqa.selenium.remote.RemoteWebDriver.findElement(RemoteWebDriver.java:344)  at pageObject.BatchPage.noofclasseserror(BatchPage.java:439)  at pageObject.BatchPage.clearMandatoryField(BatchPage.java:651)  at stepDefinition.BatchSteps.admin_erase_the_mandatory_field_error_message_appear(BatchSteps.java:186)  at ?.Admin erase the mandatory field error message appear(file:///Users/ark/eclipse-workspace/Team19_SeleniumSurfers_LMSHackathon/src/test/resources/features/BatchPage.feature:34)  * Not displayable characters are replaced by '?'. </p>		
6	Then Admin tries erase description field which is optional error message appears	SKIPPED	0.002 s

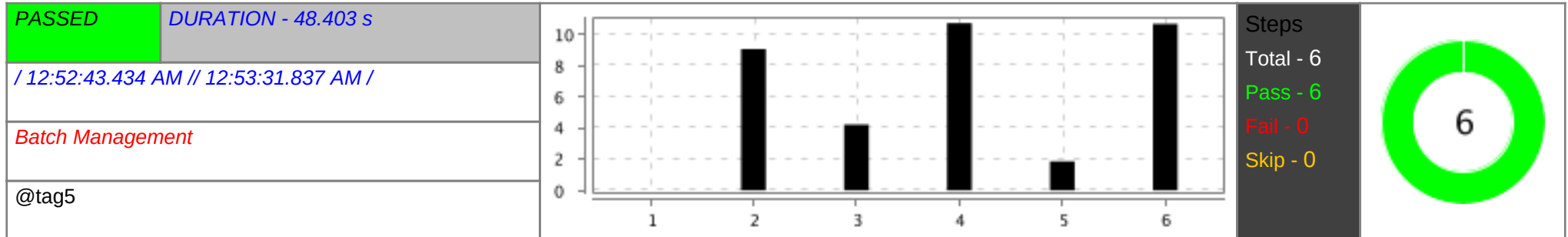
## Validate row-level delete and alert options







#	Step / Hook Details	Status	Duration
1	Given Admin is logged into the LMS portal and on the dashboard page	PASSED	0.004 s
2	And Admin navigates to the 'Batch' page from the navigation bar clicking "Batch icon"	PASSED	8.610 s
3	When Admin clicks the delete icon on a specific batch row alert with 'yes' and 'no' appears and validating and clicks yes	PASSED	5.113 s
4	Then success message appears	PASSED	0.665 s
5	When Admin clicks the delete icon on specific row alert with yes and no appears clicks "No"	PASSED	1.498 s
6	Then batch should still be listed in the data table	PASSED	10.549 s

### Validate the delete functionality with multiple selections

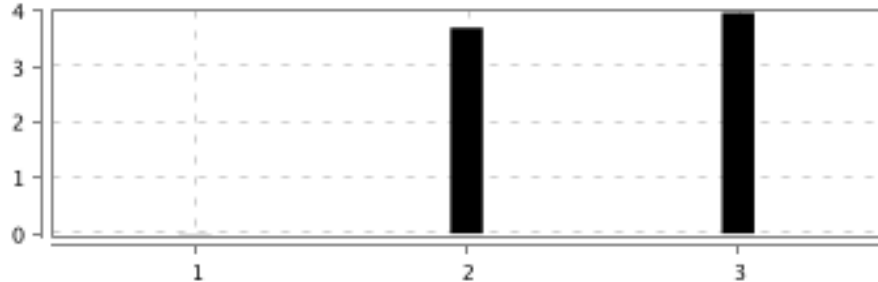



#	Step / Hook Details	Status	Duration
1	Given Admin is logged into the LMS portal and on the dashboard page	PASSED	0.006 s
2	And Admin navigates to the 'Batch' page from the navigation bar clicking "Batch icon"	PASSED	9.049 s
3	When Admin selects one batch row and clicks the delete icon under the "Manage Batch" header	PASSED	4.209 s
4	Then selected batch row is deleted from the data table	PASSED	10.705 s
5	When Admin selects multiple batch rows and clicks the delete icon under the "Manage Batch" header	PASSED	1.855 s
6	Then selected batch rows are deleted from the data table	PASSED	10.656 s

## Dashboard Page

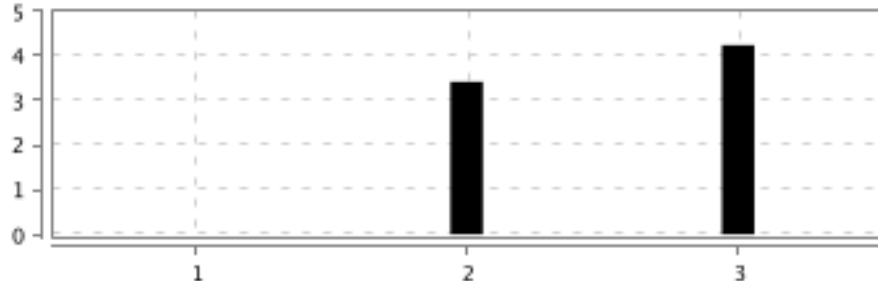

<b>FAILED</b>	DURATION - 2 m 15.319 s	Scenarios Total - 7 Pass - 5 Fail - 2 Skip - 0		Steps Total - 28 Pass - 26 Fail - 2 Skip - 0	
/ 12:53:31.857 AM // 12:55:47.176 AM /					

## Verify after login admin lands on manage program as dashboard page

<div>PASSED</div> <div>DURATION - 19.586 s</div>	<div></div>	<div>Steps</div> <div>Total - 3</div> <div>Pass - 3</div> <div>Fail - 0</div> <div>Skip - 0</div>	<div></div>
<div>/ 12:53:31.857 AM // 12:53:51.443 AM /</div>			
<div>Dashboard Page</div>			
<div>@tag1</div>			

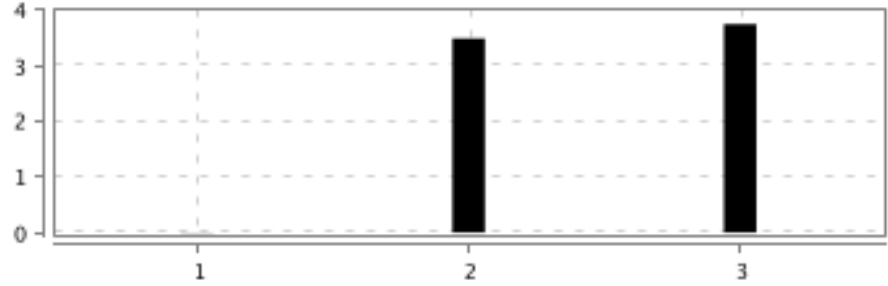

#	Step / Hook Details	Status	Duration
1	Given Admin starts from Home Page	PASSED	0.004 s
2	When Admin enters valid credentials and click login button	PASSED	3.698 s
3	Then Admin should see manage program as header	PASSED	3.968 s

## Verify LMS title

<div>PASSED</div>	<div>DURATION - 19.328 s</div>	<div></div>	<div>Steps</div> <div>Total - 3</div> <div>Pass - 3</div> <div>Fail - 0</div> <div>Skip - 0</div>	<div></div>
<div>/ 12:53:51.452 AM // 12:54:10.780 AM /</div>				
<div>Dashboard Page</div>				
<div>@tag2</div>				

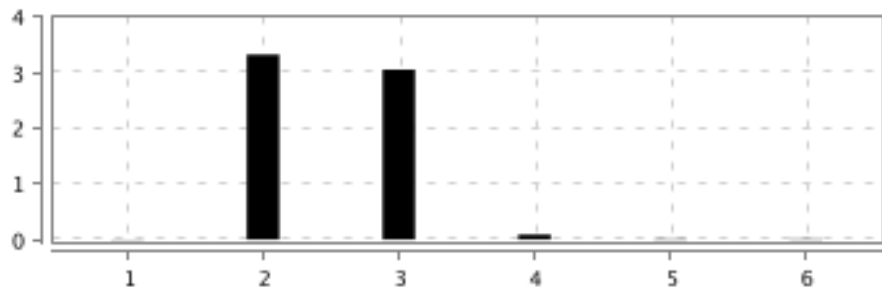

#	Step / Hook Details	Status	Duration
1	Given Admin starts from Home Page	PASSED	0.001 s
2	When Admin enters valid credentials and click login button	PASSED	3.414 s
3	Then Admin should see LMS -Learning management system as title	PASSED	4.240 s

### Verify LMS title alignment

FAILED	DURATION - 19.209 s		<div>Steps</div> <div>Total - 3</div> <div>Pass - 2</div> <div>Fail - 1</div> <div>Skip - 0</div>	
/ 12:54:10.791 AM // 12:54:30.000 AM /				
Dashboard Page				
@tag3				

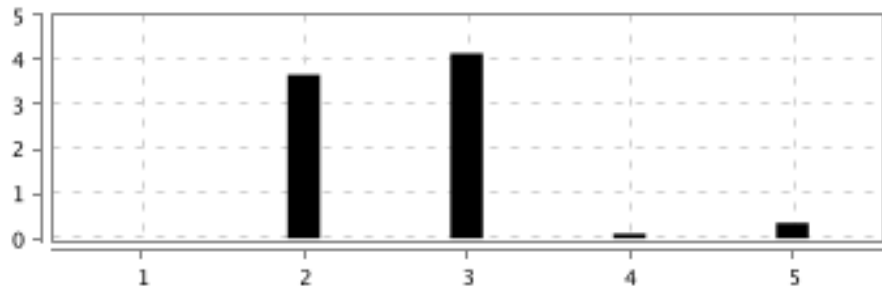

#	Step / Hook Details	Status	Duration
1	Given Admin starts from Home Page	PASSED	0.004 s
2	When Admin enters valid credentials and click login button	PASSED	3.490 s
3	Then LMS title should be on the top left corner of page <pre>java.lang.AssertionError: expected [top left] but found [start]     at org.testng.Assert.fail(Assert.java:110)     at org.testng.Assert.failNotEquals(Assert.java:1577)     at org.testng.Assert.assertEqualsImpl(Assert.java:149)     at org.testng.Assert.assertEquals(Assert.java:131)     at org.testng.Assert.assertEquals(Assert.java:655)     at org.testng.Assert.assertEquals(Assert.java:665)     at pageObject.DashboardPageObj.LMS_TitleAlignment(DashboardPageObj.java:87)     at stepDefinition.DashboardStepDef.lms_title_should_be_on_the_top_left_corner_of_page(DashboardStepDef.java:67)     at ?.LMS title should be on the top left corner of page(file:///Users/ark/eclipse-workspace/Team19_SeleniumSurfers_LMSHackathon/src/test/resources/features/Dashboard.feature:21)     * Not displayable characters are replaced by '?'. </pre>	FAILED	3.750 s

### Validate navigation bar by order

<div>PASSED</div> <div>DURATION - 17.774 s</div>		<div></div>	<div>Steps</div> <div>Total - 6</div> <div>Pass - 6</div> <div>Fail - 0</div> <div>Skip - 0</div>	<div></div>
<div>/ 12:54:30.011 AM // 12:54:47.785 AM /</div>				
<div>Dashboard Page</div>				
<div>@tag4</div>				

#	Step / Hook Details	Status	Duration
1	Given Admin starts from Home Page	PASSED	0.004 s
2	When Admin enters valid credentials and click login button	PASSED	3.323 s
3	Then Admin should see program in the 1st place	PASSED	3.054 s
4	And Admin should see batch in the 2nd place	PASSED	0.088 s
5	And Admin should see user in the 3rd place	PASSED	0.011 s
6	And Admin should see logout in the 4th place	PASSED	0.011 s

### Validate navigation bar text and allignment

<div>FAILED</div> <div>DURATION - 20.116 s</div>		<div></div>	<div>Steps</div> <div>Total - 5</div> <div>Pass - 4</div> <div>Fail - 1</div> <div>Skip - 0</div>	<div></div>
/ 12:54:47.797 AM // 12:55:07.913 AM /				
Dashboard Page				
@tag5				

#	Step / Hook Details	Status	Duration
1	Given Admin starts from Home Page	PASSED	0.003 s
2	When Admin enters valid credentials and click login button	PASSED	3.668 s
3	Then Admin should see correct spelling in navigation bar text	PASSED	4.142 s
4	And Admin should see correct spelling and space in LMS title	PASSED	0.101 s
5	And Admin should see the navigation bar text on the top right side	FAILED	0.346 s
	java.lang.AssertionError: expected [right] but found [center] at org.testng.Assert.fail(Assert.java:110)		

#	Step / Hook Details	Status	Duration
	<pre> at org.testng.Assert.failNotEquals(Assert.java:1577) at org.testng.Assert.assertEqualsImpl(Assert.java:149) at org.testng.Assert.assertEquals(Assert.java:131) at org.testng.Assert.assertEquals(Assert.java:655) at org.testng.Assert.assertEquals(Assert.java:665) at pageObject.DashboardPageObj.navigation_BarText_Topright(DashboardPageObj.java:250) at stepDefinition.DashboardStepDef.admin_should_see_the_navigation_bar_text_on_the_top_right_side(DashboardStepDef.java:125) at ?.Admin should see the navigation bar text on the top right side(file:///Users/ark/eclipse-workspace/Team19_SeleniumSurfers_LMSHackathon/src/test/resources/features/Dashboard.feature:38) * Not displayable characters are replaced by '?'. </pre>		

### Verify the response time

<b>PASSED</b>	DURATION - 19.262 s		Steps Total - 4 Pass - 4 Fail - 0 Skip - 0	
/ 12:55:07.927 AM // 12:55:27.189 AM /				
Dashboard Page				
@tag6				



#	Step / Hook Details	Status	Duration
1	Given Admin starts from Home Page	PASSED	0.003 s
2	When Admin enters valid credentials and click login button	PASSED	3.432 s
3	Then Maximum navigation time in milliseconds, defaults to 30 seconds	PASSED	0.002 s
4	And HTTP response >= 400. Then the link is broken	PASSED	3.895 s

### Verify Logout button function

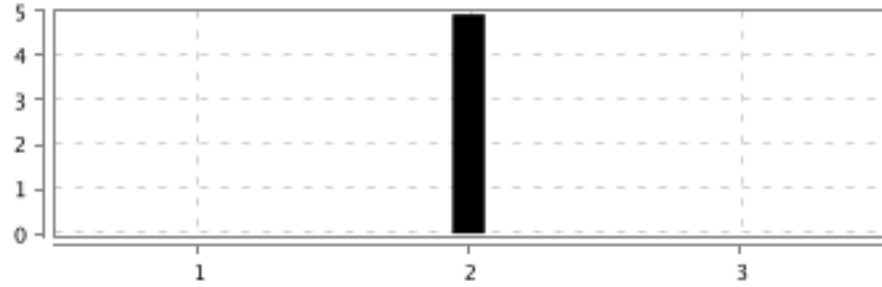

<b>PASSED</b>	DURATION - 19.964 s		Steps Total - 4 Pass - 4 Fail - 0 Skip - 0	
/ 12:55:27.212 AM // 12:55:47.176 AM /				
Dashboard Page				
@tag7				

#	Step / Hook Details	Status	Duration
1	Given Admin starts from Home Page	PASSED	0.005 s
2	When Admin enters valid credentials and click login button	PASSED	3.594 s
3	And Admin click Logout button on navigation bar	PASSED	4.063 s
4	Then Admin should land on login in page	PASSED	0.240 s

## Login page validation

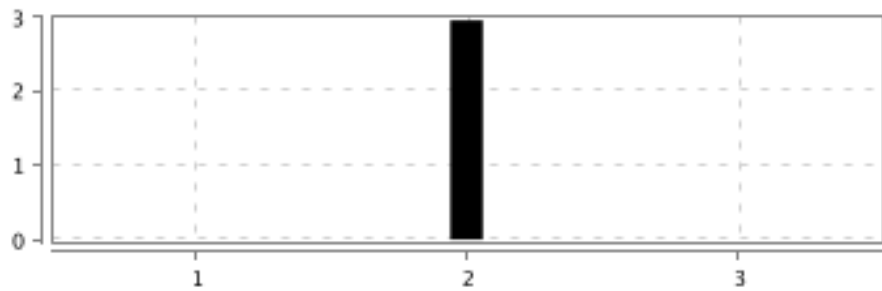

FAILED	DURATION - 1 m 41.192 s	Scenarios		Steps	
/ 12:55:47.188 AM // 12:57:28.380 AM /		Total - 7		Total - 20	
		Pass - 6		Pass - 18	
		Fail - 1		Fail - 1	
		Skip - 0		Skip - 1	

## Validating Login process for User with valid data

PASSED	DURATION - 16.864 s		Steps	
/ 12:55:47.188 AM // 12:56:04.052 AM /			Total - 3	
Login page validation			Pass - 3	
@LMSModule			Fail - 0	
			Skip - 0	

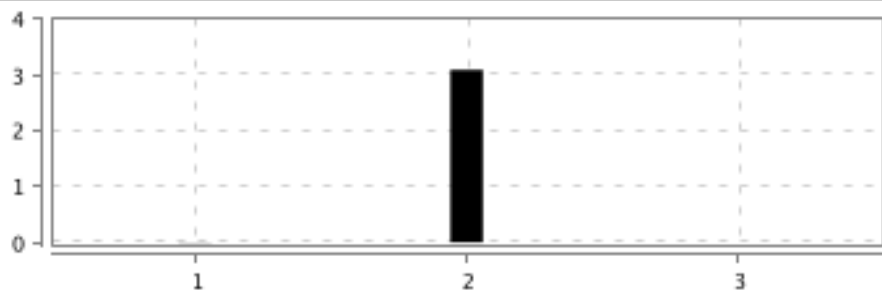

#	Step / Hook Details	Status	Duration
1	Given User is on login page	PASSED	0.002 s
2	When User clicks on Login button with entering valid Username "LoginPage" and rownumber 0	PASSED	4.930 s
3	Then User click submit and display "Login Successful"	PASSED	0.000 s

## Validating Login process for User with valid data

<b>PASSED</b>	DURATION - 14.844 s		<b>Steps</b> Total - 3 Pass - 3 Fail - 0 Skip - 0	
/ 12:56:04.059 AM // 12:56:18.903 AM /				
Login page validation				
@LMSModule				

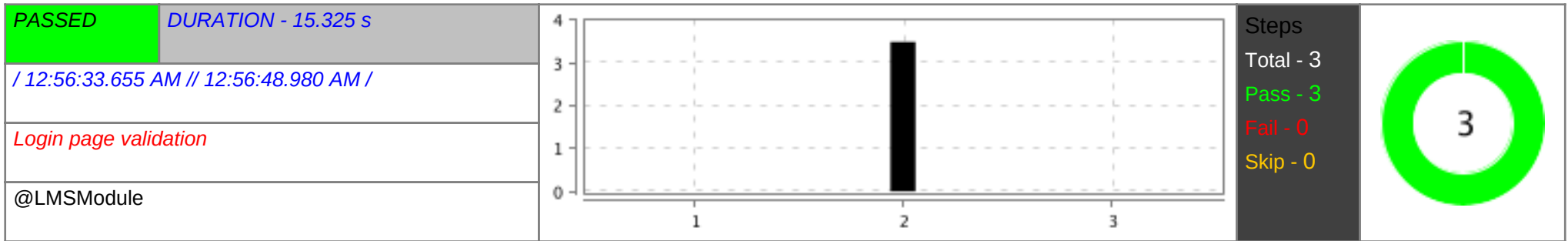
#	Step / Hook Details	Status	Duration
1	Given User is on login page	PASSED	0.002 s
2	When User clicks on Login button with entering valid Username "LoginPage" and rownumber 1	PASSED	2.956 s
3	Then User click submit and display "User"	PASSED	0.000 s

### Validating Login process for User with valid data

<div>PASSED</div>	<div>DURATION - 14.736 s</div>		<div>Steps</div> <div>Total - 3</div> <div>Pass - 3</div> <div>Fail - 0</div> <div>Skip - 0</div>	
/ 12:56:18.911 AM // 12:56:33.647 AM /				
Login page validation				
@LMSModule				

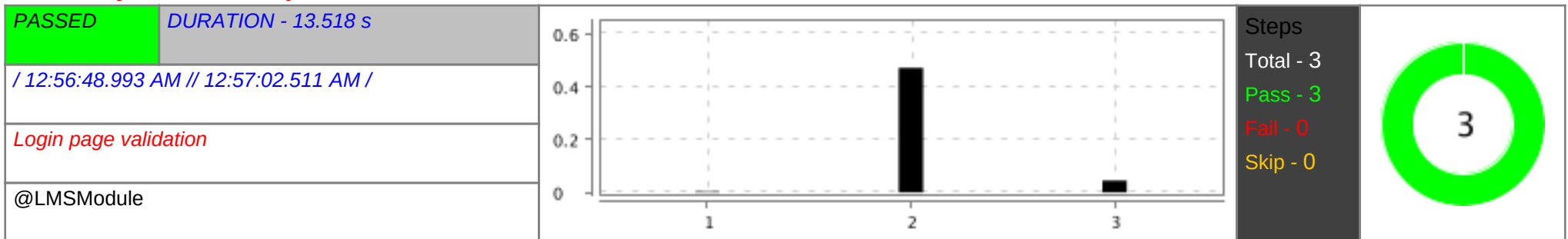
#	Step / Hook Details	Status	Duration
1	Given User is on login page	PASSED	0.004 s
2	When User clicks on Login button with entering valid Username "LoginPage" and rownumber 2	PASSED	3.089 s
3	Then User click submit and display "Pasword"	PASSED	0.000 s

### Validating Login process for User with valid data



#	Step / Hook Details	Status	Duration
1	Given User is on login page	PASSED	0.002 s
2	When User clicks on Login button with entering valid Username "LoginPage" and rownumber 3	PASSED	3.490 s
3	Then User click submit and display "Invalid Username and Password"	PASSED	0.003 s

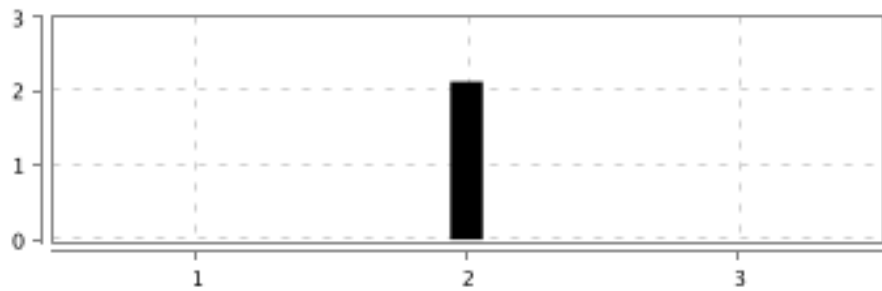

### Verify text field is present



#	Step / Hook Details	Status	Duration
1	Given User is on login page	PASSED	0.003 s
2	When Admin should user and password in the text field and "asterik" symbol	PASSED	0.472 s
3	Then Admin should see login button	PASSED	0.045 s



### Verify logo is present



FAILED	DURATION - 14.899 s		<div>Steps</div> <div>Total - 3</div> <div>Pass - 1</div> <div>Fail - 1</div> <div>Skip - 1</div>	
/ 12:57:02.524 AM // 12:57:17.423 AM /				
Login page validation				
@LMSModule				

#	Step / Hook Details	Status	Duration
1	Given User is on login page	PASSED	0.001 s
2	Then Admin should see logo on the leftside and Admin should see LMS - Learning Management System with company name below  org.junit.ComparisonFailure: expected:<[center]> but was:<[top left]> at org.junit.Assert.assertEquals(Assert.java:117) at org.junit.Assert.assertEquals(Assert.java:146) at pageObject.LoginPage.LMS_TitleAlignmentlp(LoginPage.java:160) at stepDefinition.LoginPageStepDef. admin_should_see_logo_on_the_leftside_and_admin_should_see_lms_learning_management_system_with_company_name_below(LoginPageStepDef.java:77) at ?.Admin should see logo on the leftside and Admin should see LMS - Learning Management System with company name below(file:///Users/ark/eclipse-workspace/Team19_SeleniumSurfers_LMSHackathon/src/test/resources/features/LoginPage.feature:27) * Not displayable characters are replaced by '?'.	FAILED	2.130 s
3	Then Admin should see "Please login to LMS application"	SKIPPED	0.001 s

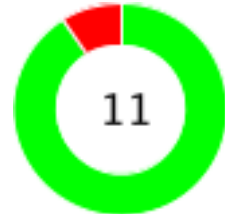

### Verify elements in login screen

<div>PASSED</div>	<div>DURATION - 10.947 s</div>	<div></div>	<div>Steps</div> <div>Total - 2</div> <div>Pass - 2</div> <div>Fail - 0</div> <div>Skip - 0</div>	<div></div>
<div>/ 12:57:17.433 AM // 12:57:28.380 AM /</div>				
<div>Login page validation</div>				
<div>@LMSModule</div>				

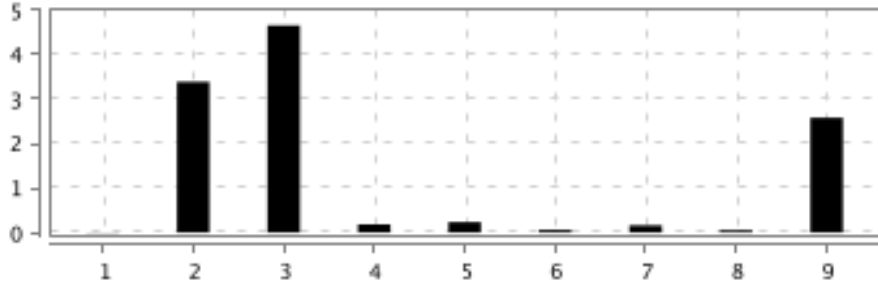

#	Step / Hook Details	Status	Duration
1	Given User is on login page	PASSED	0.001 s

#	Step / Hook Details	Status	Duration
2	Then Admin should see user and Password in gray color	PASSED	0.290 s

## Manage program Validation

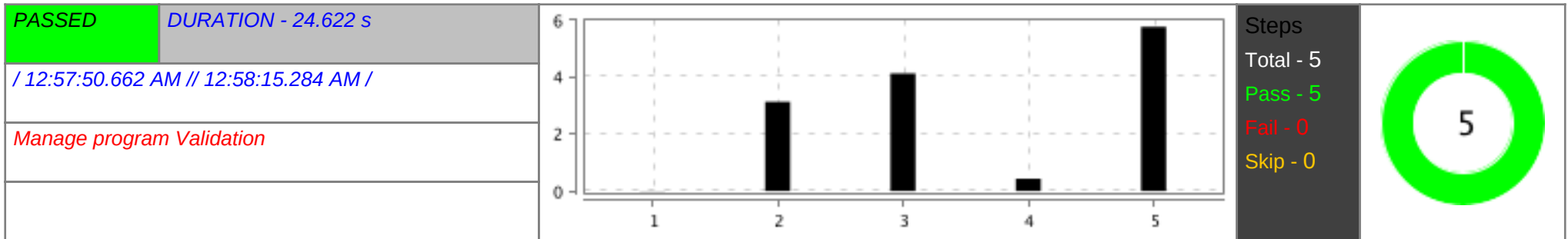
FAILED	DURATION - 4 m 59.567 s	Scenarios Total - 11 Pass - 10 Fail - 1 Skip - 0		Steps Total - 67 Pass - 65 Fail - 1 Skip - 1	
/ 12:57:28.393 AM // 1:02:27.960 AM /					

## Validate header,footer,pagination and default state of delete button in the Program page

PASSED	DURATION - 22.262 s		Steps Total - 9 Pass - 9 Fail - 0 Skip - 0	
/ 12:57:28.393 AM // 12:57:50.655 AM /				
Manage program Validation				

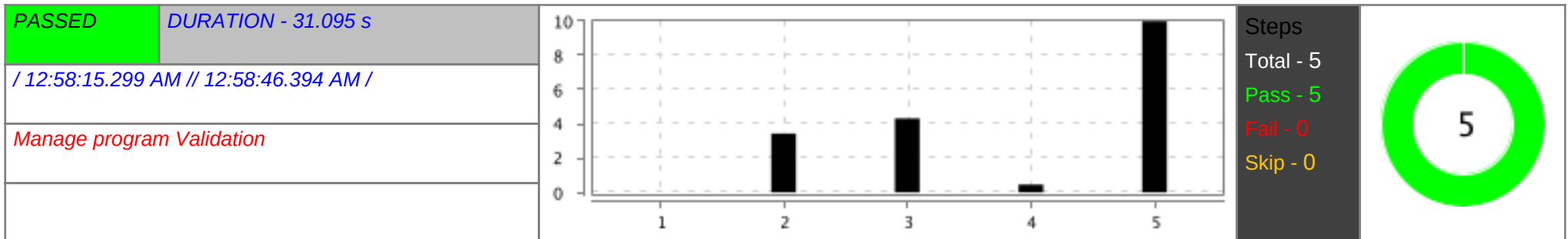
#	Step / Hook Details	Status	Duration
1	Given Admin is logged into the LMS portal	PASSED	0.009 s
2	When Admin navigates to the Program page giving 'username' and 'password'	PASSED	3.390 s
3	Then click Program	PASSED	4.655 s
4	Then Admin should see 'Manage Program' in the header and the total number of records in the footer in Program	PASSED	0.180 s
5	And Admin should see pagination controls under the data table in Program	PASSED	0.232 s
6	And the delete button should be disabled in Program	PASSED	0.058 s
7	And the edit and delete icons for each row should be enabled in Program	PASSED	0.160 s
8	And the sorticon check box and searchbox should be validated	PASSED	0.049 s
9	And Add New program	PASSED	2.581 s

## Data Table



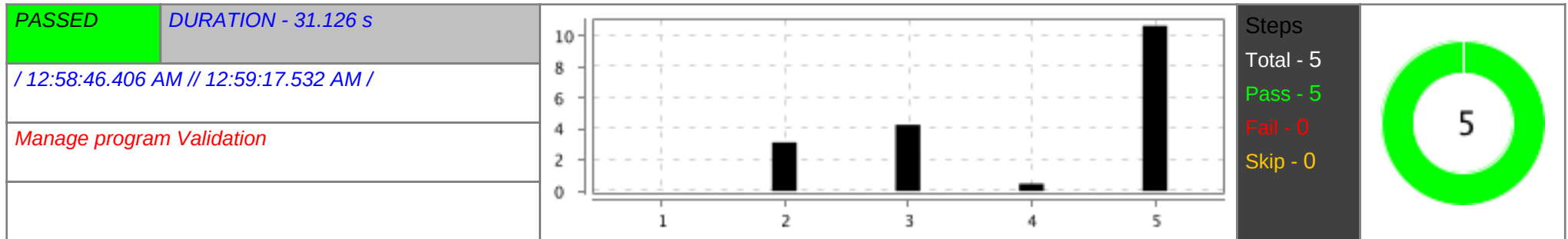
#	Step / Hook Details	Status	Duration
1	Given Admin is logged into the LMS portal	PASSED	0.005 s
2	When Admin navigates to the Program page giving 'username' and 'password'	PASSED	3.131 s
3	Then click Program	PASSED	4.122 s
4	Given Admins clicks on the addprogram	PASSED	0.434 s
5	When Enter "" and ""	PASSED	5.761 s

### Data Table



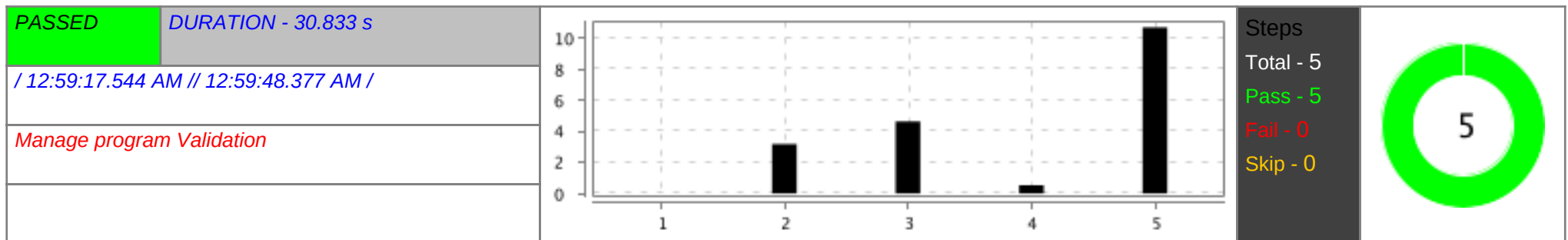
#	Step / Hook Details	Status	Duration
1	Given Admin is logged into the LMS portal	PASSED	0.004 s
2	When Admin navigates to the Program page giving 'username' and 'password'	PASSED	3.426 s
3	Then click Program	PASSED	4.315 s
4	Given Admins clicks on the addprogram	PASSED	0.451 s
5	When Enter "Team19 Selen SurfS" and "Future Course"	PASSED	9.974 s

### Data Table



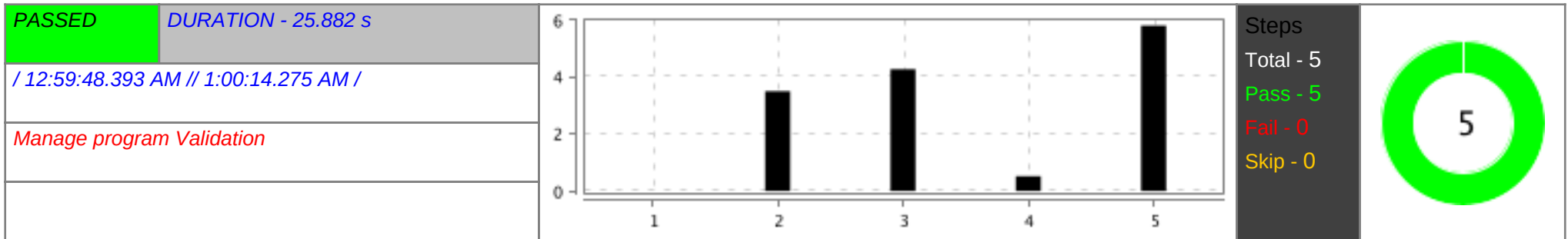
#	Step / Hook Details	Status	Duration
1	Given Admin is logged into the LMS portal	PASSED	0.001 s
2	When Admin navigates to the Program page giving 'username' and 'password'	PASSED	3.123 s
3	Then click Program	PASSED	4.263 s
4	Given Admins clicks on the addprogram	PASSED	0.464 s
5	When Enter "Team19Selen SUPERSTAR" and "Future Study"	PASSED	10.635 s

### Data Table



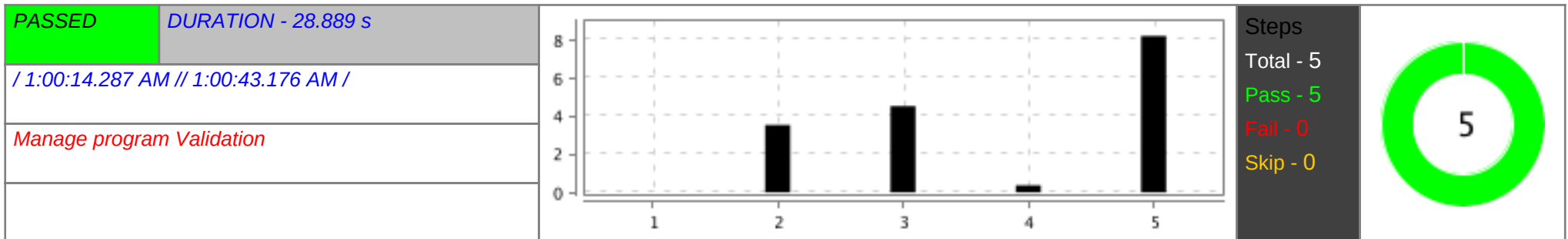
#	Step / Hook Details	Status	Duration
1	Given Admin is logged into the LMS portal	PASSED	0.001 s
2	When Admin navigates to the Program page giving 'username' and 'password'	PASSED	3.170 s
3	Then click Program	PASSED	4.628 s
4	Given Admins clicks on the addprogram	PASSED	0.531 s
5	When Enter "Team19Selen StarS" and "Happy Learning"	PASSED	10.679 s

### Data Table



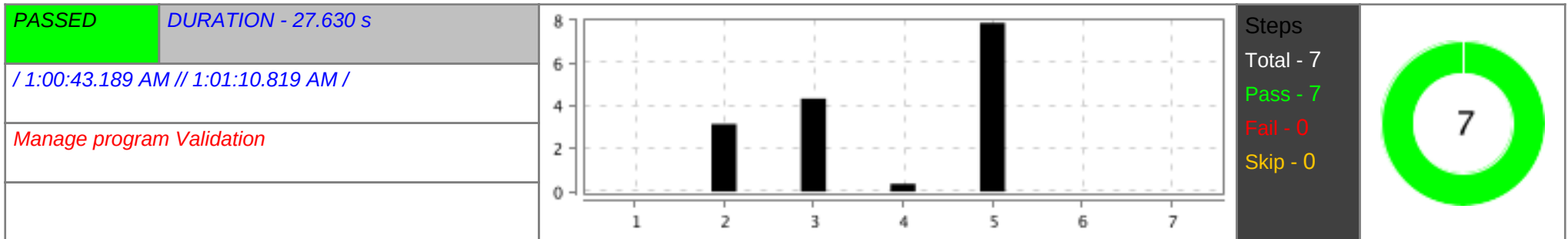
#	Step / Hook Details	Status	Duration
1	Given Admin is logged into the LMS portal	PASSED	0.002 s
2	When Admin navigates to the Program page giving 'username' and 'password'	PASSED	3.499 s
3	Then click Program	PASSED	4.272 s
4	Given Admins clicks on the addprogram	PASSED	0.517 s
5	When Enter "12qw" and "qwerty"	PASSED	5.805 s

### Data Table



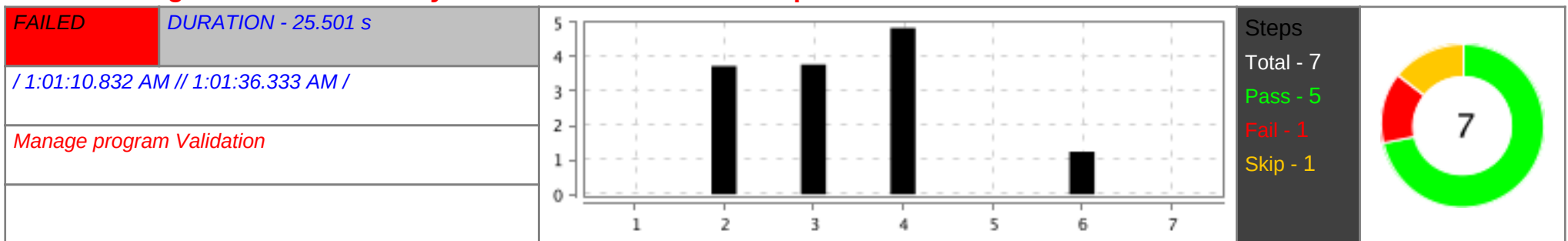
#	Step / Hook Details	Status	Duration
1	Given Admin is logged into the LMS portal	PASSED	0.002 s
2	When Admin navigates to the Program page giving 'username' and 'password'	PASSED	3.542 s
3	Then click Program	PASSED	4.530 s
4	Given Admins clicks on the addprogram	PASSED	0.374 s
5	When Enter "Team19" and "12qwewe"	PASSED	8.210 s

### Validating Edit functionality



#	Step / Hook Details	Status	Duration
1	Given Admin is logged into the LMS portal	PASSED	0.002 s
2	When Admin navigates to the Program page giving 'username' and 'password'	PASSED	3.154 s
3	Then click Program	PASSED	4.343 s
4	Given Admin is in Program Page	PASSED	0.362 s
5	When Admin clicks Edit button	PASSED	7.868 s
6	When Admin updates with data	PASSED	0.002 s
7	Then Admin should see Updated message.	PASSED	0.001 s

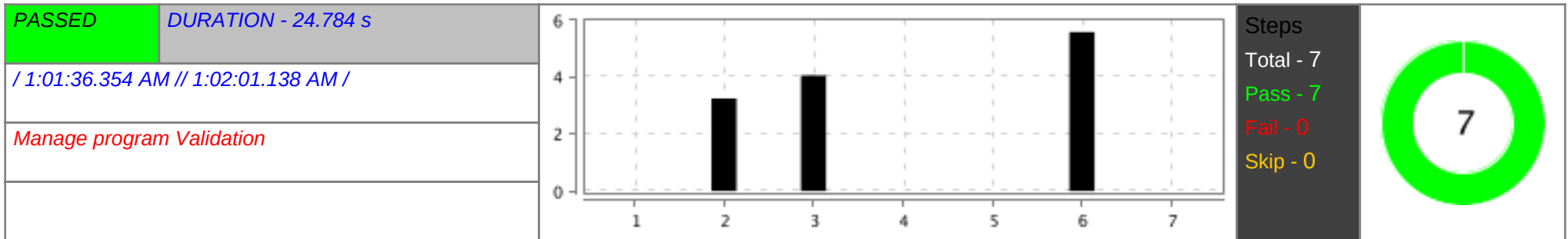
### Validating Delete Functionality row level delete and alert options



#	Step / Hook Details	Status	Duration
1	Given Admin is logged into the LMS portal	PASSED	0.003 s
2	When Admin navigates to the Program page giving 'username' and 'password'	PASSED	3.734 s
3	Then click Program	PASSED	3.773 s
4	When Admin clicks the delete icon on a specific program row alert with 'yes' and 'no' appears clicks yes for deletion	PASSED	4.839 s
5	Then success message appears in Program	PASSED	0.000 s
6	When Admin clicks the delete icon on specific program row alert with yes and no appears clicks "No"	FAILED	1.241 s

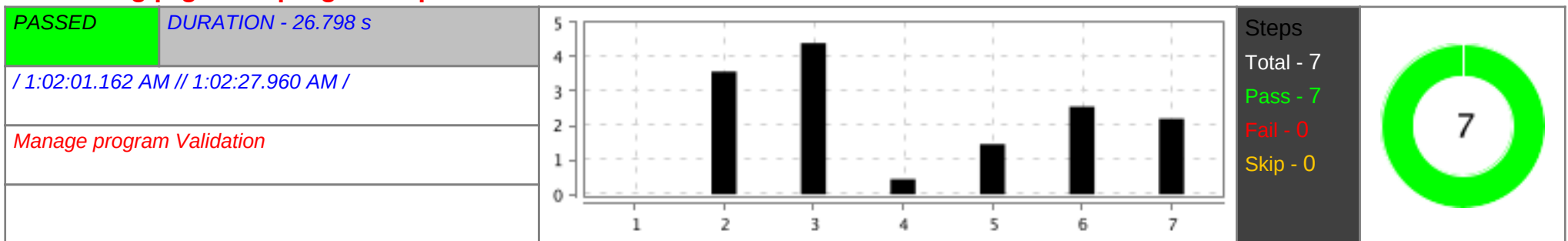
#	Step / Hook Details	Status	Duration
	<p>org.openqa.selenium.ElementClickInterceptedException: element click intercepted: Element &lt;span class="mat-button-wrapper"&gt;...&lt;/span&gt; is not clickable at point (1174, 31). Other element would receive the click: &lt;div role="alert" aria-live="assertive" aria-atomic="true" class="p-toast-message-content ng-tns-c90-5"&gt;...&lt;/div&gt; (Session info: chrome=124.0.6367.118) Build info: version: '4.9.1', revision: 'eb2032df7f' System info: os.name: 'Mac OS X', os.arch: 'aarch64', os.version: '14.3.1', java.version: '17.0.2' Driver info: org.openqa.selenium.chrome.ChromeDriver Command: [8d049a4e94b132a470df2f4af4e4419d, clickElement {id=f.6E54FB6781CD7F6259A8D23C445AF715.d.69E84E4C969F5B5508855930A8103B1F.e.33}] Capabilities {acceptInsecureCerts: false, browserName: chrome, browserVersion: 124.0.6367.118, chrome: {chromedriverVersion: 124.0.6367.91 (51df0e5e17a8..., userDataDir: /var/folders/g0/62b0kvjj04b...), fedcm:accounts: true, goog:chromeOptions: {debuggerAddress: localhost:51677}, networkConnectionEnabled: false, pageLoadStrategy: normal, platformName: mac, proxy: Proxy(), se.cdp: ws://localhost:51677/devtoo..., se.cdpVersion: 124.0.6367.118, setWindowRect: true, strictFileInteractability: false, timeouts: {implicit: 0, pageLoad: 300000, script: 30000}, unhandledPromptBehavior: dismiss and notify, webauthn:extension:credBlob: true, webauthn:extension:largeBlob: true, webauthn:extension:minPinLength: true, webauthn:extension:prf: true, webauthn:virtualAuthenticators: true} Element: [[ChromeDriver: chrome on mac (8d049a4e94b132a470df2f4af4e4419d)] -&gt; xpath: //*[@id="program"]/span[1]] Session ID: 8d049a4e94b132a470df2f4af4e4419d</p> <p>at java.base/jdk.internal.reflect.NativeConstructorAccessorImpl.newInstance0(Native Method)  at java.base/jdk.internal.reflect.NativeConstructorAccessorImpl.newInstance(NativeConstructorAccessorImpl.java:77)  at java.base/jdk.internal.reflect.DelegatingConstructorAccessorImpl.newInstance(DelegatingConstructorAccessorImpl.java:45)  at java.base/java.lang.reflect.Constructor.newInstanceWithCaller(Constructor.java:499)  at java.base/java.lang.reflect.Constructor.newInstance(Constructor.java:480)  at org.openqa.selenium.remote.codec.w3c.W3CHttpResponseCodec.createException(W3CHttpResponseCodec.java:200)  at org.openqa.selenium.remote.codec.w3c.W3CHttpResponseCodec.decode(W3CHttpResponseCodec.java:133)  at org.openqa.selenium.remote.codec.w3c.W3CHttpResponseCodec.decode(W3CHttpResponseCodec.java:53)  at org.openqa.selenium.remote.HttpCommandExecutor.execute(HttpCommandExecutor.java:193)  at org.openqa.selenium.remote.service.DriverCommandExecutor.invokeExecute(DriverCommandExecutor.java:183)  at org.openqa.selenium.remote.service.DriverCommandExecutor.execute(DriverCommandExecutor.java:158)  at org.openqa.selenium.remote.RemoteWebDriver.execute(RemoteWebDriver.java:543)  at org.openqa.selenium.remote.RemoteWebElement.execute(RemoteWebElement.java:257)  at org.openqa.selenium.remote.RemoteWebElement.click(RemoteWebElement.java:78)  at pageObject.ProgramPage.navigateToProgramPage(ProgramPage.java:96)  at stepDefinition.ProgramPageSteps.  admin_clicks_the_delete_icon_on_specific_program_row_alert_with_yes_and_no_appears_clicks(ProgramPageSteps.java:147)  at ?.Admin clicks the delete icon on specific program row alert with yes and no appears clicks "No"(file:///Users/ark/eclipse-workspace/Team19_SeleniumSurfers_LMSHackathon/src/test/resources/features/ProgramPage.feature:38)  * Not displayable characters are replaced by '?'. </p>		
7	Then program should still be listed in the data table	SKIPPED	0.000 s

## Validate the delete functionality with multiple selections



#	Step / Hook Details	Status	Duration
1	Given Admin is logged into the LMS portal	PASSED	0.001 s
2	When Admin navigates to the Program page giving 'username' and 'password'	PASSED	3.245 s
3	Then click Program	PASSED	4.059 s
4	When Admin selects one program row and clicks the delete icon under the "Manage Program" header	PASSED	0.002 s
5	Then selected program row is deleted from the data table	PASSED	0.000 s
6	When Admin selects multiple program rows and clicks the delete icon under the "Manage Program" header	PASSED	5.579 s
7	Then selected program rows are deleted from the data table	PASSED	0.001 s

### sorting prgName progDescriptio Status


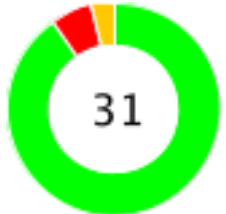


#	Step / Hook Details	Status	Duration
1	Given Admin is logged into the LMS portal	PASSED	0.002 s
2	When Admin navigates to the Program page giving 'username' and 'password'	PASSED	3.572 s
3	Then click Program	PASSED	4.395 s
4	Given Admin is in program page	PASSED	0.443 s
5	When Admin clicks ProgName header	PASSED	1.460 s
6	When Admin clicks ProgDescription header	PASSED	2.552 s

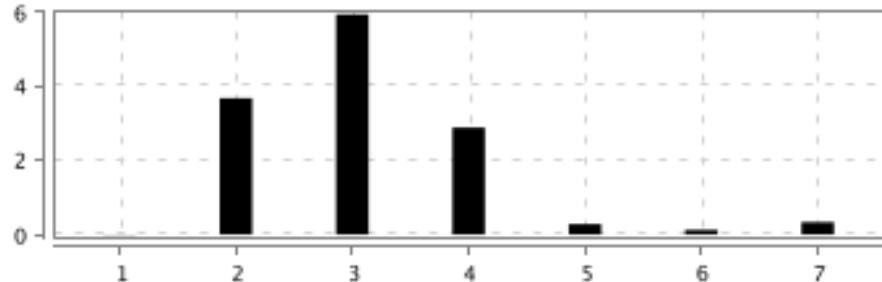



#	Step / Hook Details	Status	Duration
7	When Admin clicks Status	PASSED	2.198 s

### User Page validation

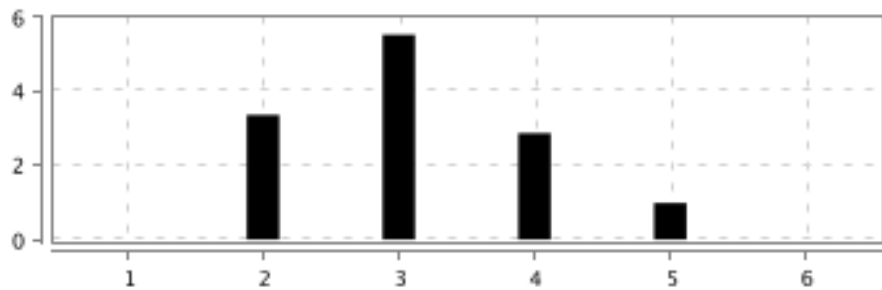

FAILED	DURATION - 2 m 31.595 s	Scenarios Total - 5 Pass - 3 Fail - 2 Skip - 0		Steps Total - 31 Pass - 28 Fail - 2 Skip - 1	
/ 1:02:27.982 AM // 1:04:59.577 AM /					

### Validate header, footer, pagination, and default state of delete button in the User Page

PASSED		DURATION - 25.826 s			Steps Total - 7 Pass - 7 Fail - 0 Skip - 0	
/ 1:02:27.982 AM // 1:02:53.808 AM /						
User Page validation						
@UserModule						

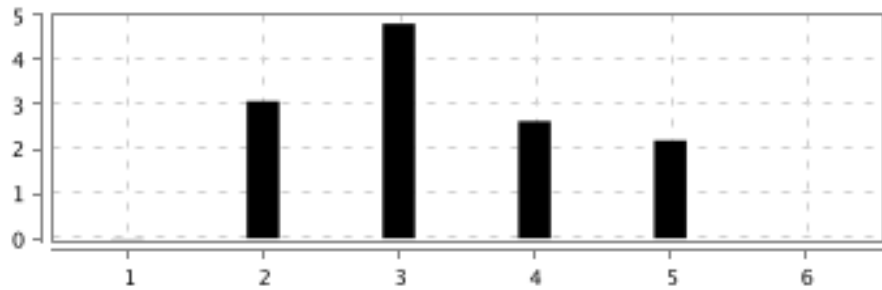

#	Step / Hook Details	Status	Duration
1	Given Logged on the LMS portal as admin	PASSED	0.007 s
2	When Admin is on dashboard page after Login	PASSED	3.681 s
3	Then Admin clicks User button from navigation bar	PASSED	5.937 s
4	Then Admin should see 'Manage User' in the header and the total number of records in the footer	PASSED	2.884 s
5	And Admin should see pagination controls under the data table	PASSED	0.278 s
6	And the delete button should be disabled	PASSED	0.122 s
7	And the edit and delete icons for each row should be enabled	PASSED	0.334 s

### Validate data table Elements in the User Page

<div>PASSED</div> <div>DURATION - 25.771 s</div>		<div></div>	<div>Steps</div> <div>Total - 6</div> <div>Pass - 6</div> <div>Fail - 0</div> <div>Skip - 0</div>	<div></div>
<div>/ 1:02:53.820 AM // 1:03:19.591 AM /</div>				
<div>User Page validation</div>				
<div>@UserModule</div>				

#	Step / Hook Details	Status	Duration
1	Given Logged on the LMS portal as admin	PASSED	0.004 s
2	When Admin is on dashboard page after Login	PASSED	3.364 s
3	Then Admin clicks User button from navigation bar	PASSED	5.526 s
4	Then Admin Should see the data table with headers Id, Name, location, Phone Number, Edit/Delete	PASSED	2.866 s
5	And Admin should be able to see the + A New User , + Assign Student , + Assign Staff button	PASSED	0.989 s
6	And Each row in the data table should have a checkbox	PASSED	0.000 s

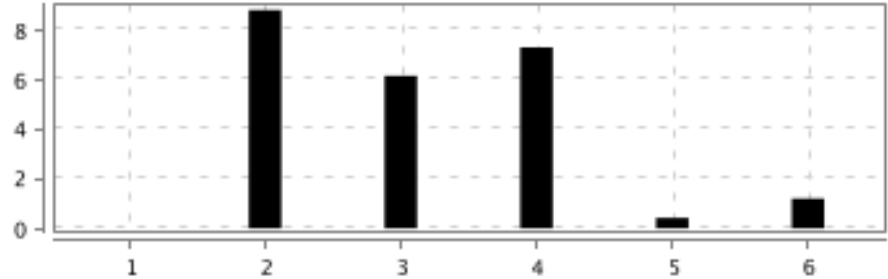

### Validate Search Field in the User Page

<div>FAILED</div> <div>DURATION - 24.319 s</div>	<div></div>	<div>Steps</div> <div>Total - 6</div> <div>Pass - 4</div> <div>Fail - 1</div> <div>Skip - 1</div>	<div></div>
<div>/ 1:03:19.627 AM // 1:03:43.946 AM /</div>			
<div>User Page validation</div>			
<div>@UserModule</div>			

#	Step / Hook Details	Status	Duration
1	Given Logged on the LMS portal as admin	PASSED	0.005 s
2	When Admin is on dashboard page after Login	PASSED	3.074 s
3	Then Admin clicks User button from navigation bar	PASSED	4.808 s
4	Then Admin should be able to see the search text box above the data table	PASSED	2.626 s
5	And Admin should see user displayed with the entered name	FAILED	2.192 s
	org.junit.ComparisonFailure: Search Match expected:<Selenium Sur[efers testing]> but was:<Selenium Sur[fers]> at org.junit.Assert.assertEquals(Assert.java:117)		

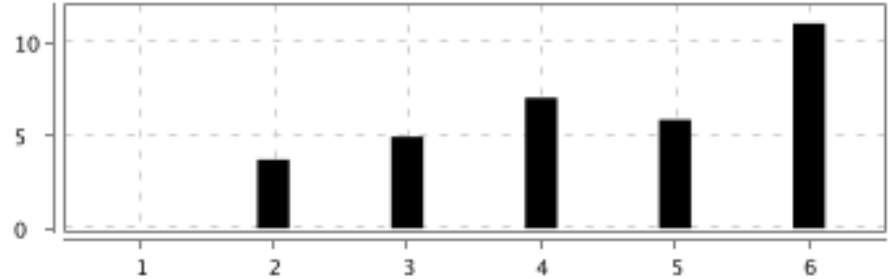

#	Step / Hook Details	Status	Duration
	at pageObject.UserManagePage.searchtxtDisplayed(UserManagePage.java:274) at stepDefinition.UserManageStepDef.admin_should_see_user_displayed_with_the_entered_name(UserManageStepDef.java:137) at ?.Admin should see user displayed with the entered name(file:///Users/ark/eclipse-workspace/Team19_SeleniumSurfers_LMSHackathon/src/test/resources/features/UserPageValidation.feature:23) * Not displayable characters are replaced by '?'.		
6	And Admin enter keyword not present zero enteries must be displayed	SKIPPED	0.000 s

### Validate popup on New User Window

<div>PASSED</div>	<div>DURATION - 30.194 s</div>	<div></div>	<div>Steps</div> <div>Total - 6</div> <div>Pass - 6</div> <div>Fail - 0</div> <div>Skip - 0</div>	<div></div>
<div>/ 1:03:43.959 AM // 1:04:14.153 AM /</div>				
<div>User Page validation</div>				
<div>@UserModule</div>				

#	Step / Hook Details	Status	Duration
1	Given Logged on the LMS portal as admin	PASSED	0.004 s
2	When Admin is on dashboard page after Login	PASSED	8.807 s
3	Then Admin clicks User button from navigation bar	PASSED	6.151 s
4	Given Admin click +A New User button	PASSED	7.297 s
5	When New pop up with user details appears	PASSED	0.429 s
6	Then check all the fields in the pop up page with user details	PASSED	1.204 s

### Validate Fields without entering data in User page

FAILED		DURATION - 45.411 s			Steps Total - 6 Pass - 5 Fail - 1 Skip - 0	
/ 1:04:14.166 AM // 1:04:59.577 AM /						
User Page validation						
@UserModule						

#	Step / Hook Details	Status	Duration
1	Given Logged on the LMS portal as admin	PASSED	0.007 s
2	When Admin is on dashboard page after Login	PASSED	3.700 s
3	Then Admin clicks User button from navigation bar	PASSED	4.934 s
4	Given Admin click +A New User button	PASSED	7.026 s
5	When Admin clicks on submit button without entering data	PASSED	5.844 s
6	Then user willnot be created and Admin gets error message	FAILED	11.009 s
	<p>org.openqa.selenium.NoSuchElementException: no such element: Unable to locate element: {"method":"xpath","selector":"//mat-error[text()='User Comments is ']'"} (Session info: chrome=124.0.6367.118) For documentation on this error, please visit: <a href="https://selenium.dev/exceptions/#no_such_element">https://selenium.dev/exceptions/#no_such_element</a> Build info: version: '4.9.1', revision: 'eb2032df7f' System info: os.name: 'Mac OS X', os.arch: 'aarch64', os.version: '14.3.1', java.version: '17.0.2' Driver info: org.openqa.selenium.chrome.ChromeDriver Command: [2c7eefb9bacd392bcdad2a5a630c1c7c, findElement {using=xpath, value=//mat-error[text()='User Comments is ']}] Capabilities {acceptInsecureCerts: false, browserName: chrome, browserVersion: 124.0.6367.118, chrome: {chromedriverVersion: 124.0.6367.91 (51df0e5e17a8..., userDataDir: /var/folders/g0/62b0kvjj04b...}, fedcm:accounts: true, goog:chromeOptions: {debuggerAddress: localhost:51884}, networkConnectionEnabled: false, pageLoadStrategy: normal, platformName: mac, proxy: Proxy(), se.cdp: ws://localhost:51884/devtoo..., se.cdpVersion: 124.0.6367.118, setWindowRect: true, strictFileInteractability: false, timeouts: {implicit: 0, pageLoad: 300000, script: 30000}, unhandledPromptBehavior: dismiss and notify, webauthn:extension:credBlob: true, webauthn:extension:largeBlob: true, webauthn:extension:minPinLength: true, webauthn:extension:prf: true, webauthn:virtualAuthenticators: true} Session ID: 2c7eefb9bacd392bcdad2a5a630c1c7c</p> <p>at java.base/jdk.internal.reflect.NativeConstructorAccessorImpl.newInstance0(Native Method)  at java.base/jdk.internal.reflect.NativeConstructorAccessorImpl.newInstance(NativeConstructorAccessorImpl.java:77)  at java.base/jdk.internal.reflect.DelegatingConstructorAccessorImpl.newInstance(DelegatingConstructorAccessorImpl.java:45)  at java.base/java.lang.reflect.Constructor.newInstanceWithCaller(Constructor.java:499)  at java.base/java.lang.reflect.Constructor.newInstance(Constructor.java:480)  at org.openqa.selenium.remote.codec.w3c.W3CHttpResponseCodec.createException(W3CHttpResponseCodec.java:200)  at org.openqa.selenium.remote.codec.w3c.W3CHttpResponseCodec.decode(W3CHttpResponseCodec.java:133)  at org.openqa.selenium.remote.codec.w3c.W3CHttpResponseCodec.decode(W3CHttpResponseCodec.java:53)  at org.openqa.selenium.remote.HttpCommandExecutor.execute(HttpCommandExecutor.java:193)  at org.openqa.selenium.remote.service.DriverCommandExecutor.invokeExecute(DriverCommandExecutor.java:183)  at org.openqa.selenium.remote.service.DriverCommandExecutor.execute(DriverCommandExecutor.java:158)  at org.openqa.selenium.remote.RemoteWebDriver.execute(RemoteWebDriver.java:543)  at org.openqa.selenium.remote.ElementLocation\$ElementFinder\$2.findElement(ElementLocation.java:162)  at org.openqa.selenium.remote.ElementLocation.findElement(ElementLocation.java:60)  at org.openqa.selenium.remote.RemoteWebDriver.findElement(RemoteWebDriver.java:352)  at org.openqa.selenium.remote.RemoteWebDriver.findElement(RemoteWebDriver.java:344)  at org.openqa.selenium.support.pagefactory.DefaultElementLocator.findElement(DefaultElementLocator.java:70)  at org.openqa.selenium.support.pagefactory.internal.LocatingElementHandler.invoke(LocatingElementHandler.java:39)  at jdk.proxy2/jdk.proxy2.\$Proxy26.getText(Unknown Source)  at pageObject.UserManagePage.usrcmtsfielderror(UserManagePage.java:478)  at stepDefinition.UserManageStepDef.user_willnot_be_created_and_admin_gets_error_message(UserManageStepDef.java:239)  at ?.user willnot be created and Admin gets error message(file:///Users/ark/eclipse-workspace/Team19_SeleniumSurfers_LMSHackathon/</p>		

#	Step / Hook Details	Status	Duration
	src/test/resources/features/UserPageValidation.feature:34) * Not displayable characters are replaced by '?'. 		