



Rohith Raju

Introduction



Sensor Positions



Pins Used

DD_PIN_PD14 for the right FFT sensor.

DD_PIN_PD15 for the left FFT sensor.

DD_PIN_PC8 for the right Switch sensor.

DD_PIN_PC9 for the left Switch sensor.

DA_ADC_CHANNEL0 for the right distance sensor.

DA_ADC_CHANNEL1 for the left distance sensor.

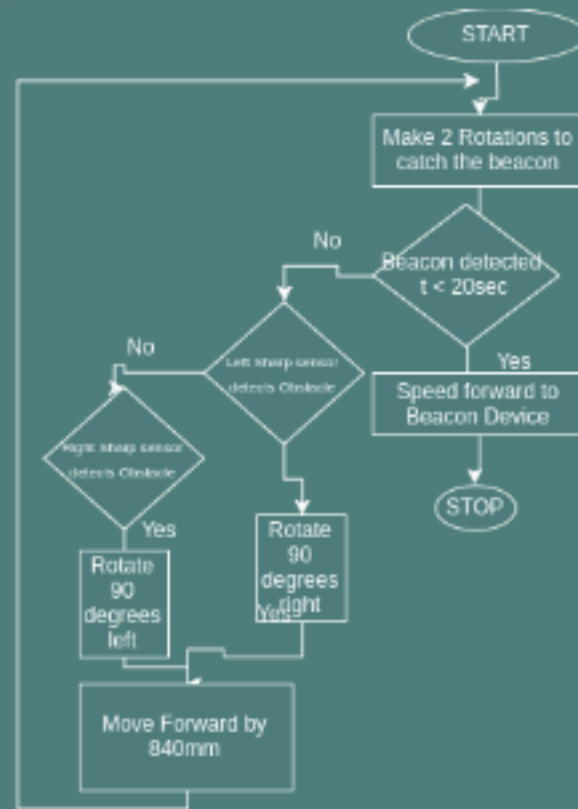
MOTOR-0 is the back motor.

MOTOR-1 is the right motor.

MOTOR-2 is the left motor.



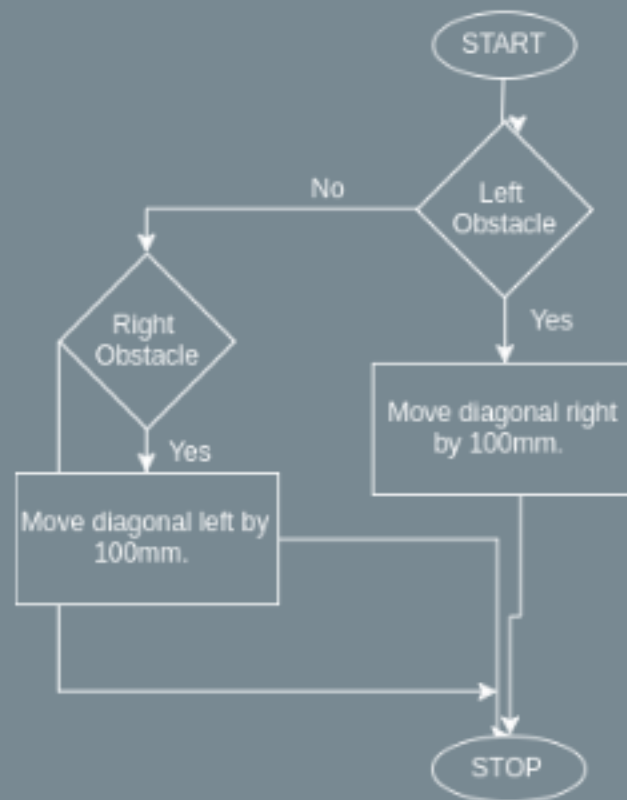
Algorithm



Collision
Avoidance

Collision
Escape

Collision Avoidance



Collision Escape

