

Challenge #10: Analyse historical IPL data and provide insights on IPL 2024 for a sports magazine.

Teams Overview



Players Overview

Batting



Bowling

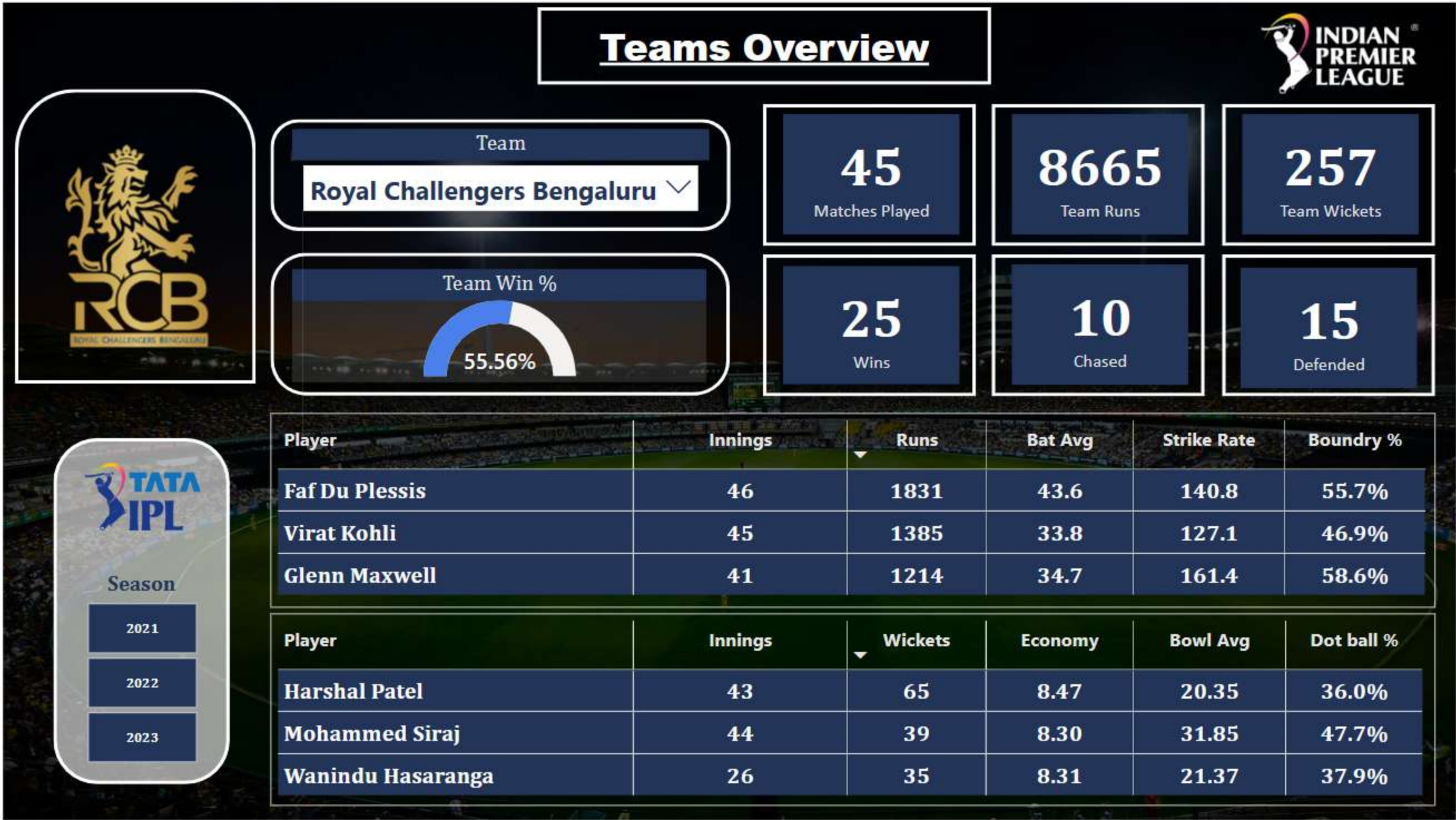


Teams



2024 Prediction







By Runs

By Average

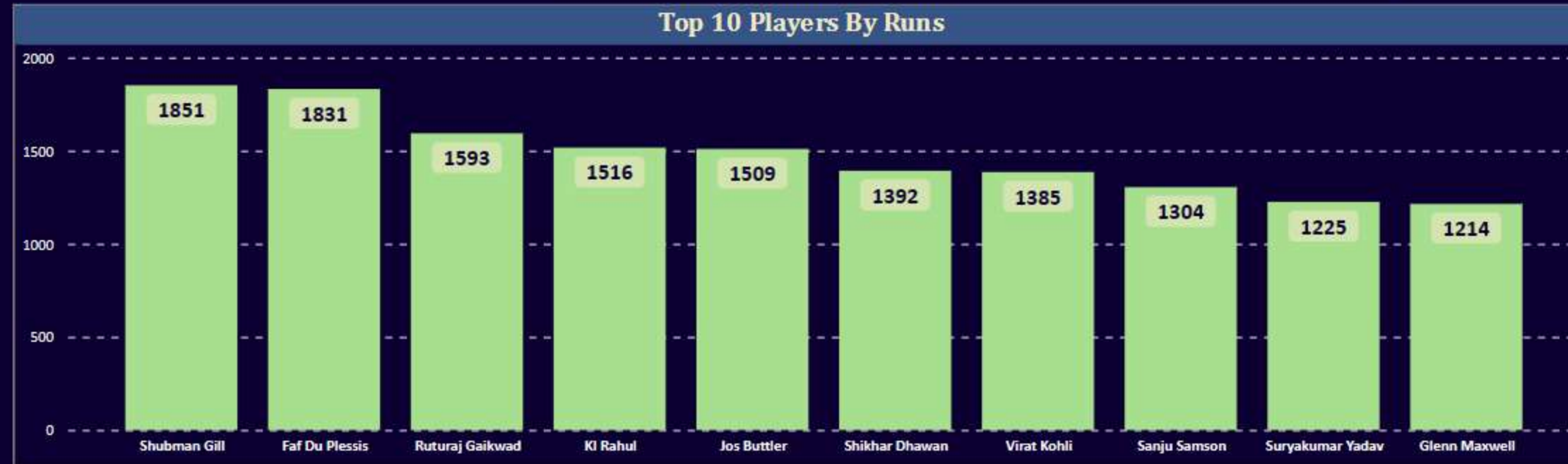
By Strike Rate

By Boundry %

Select Player(s) by clicking the player's name to see their Year wise performance.

Based on 2021, 2022 & 2023 season data

Player	Runs
Shubman Gill	1851
Faf Du Plessis	1831
Ruturaj Gaikwad	1593
KI Rahul	1516
Jos Buttler	1509
Shikhar Dhawan	1392
Virat Kohli	1385
Sanju Samson	1304
Suryakumar Yadav	1225
Glenn Maxwell	1214



Batting



Bowling



Teams



2024 Prediction



Go back

By Runs



68%



By Runs

By Average

By Strike
RateBy
Boundry %

626

Runs in 2021

616

Runs in 2022

274

Runs in 2023

INDIAN
PREMIER
LEAGUE

Batting



Bowling



Teams




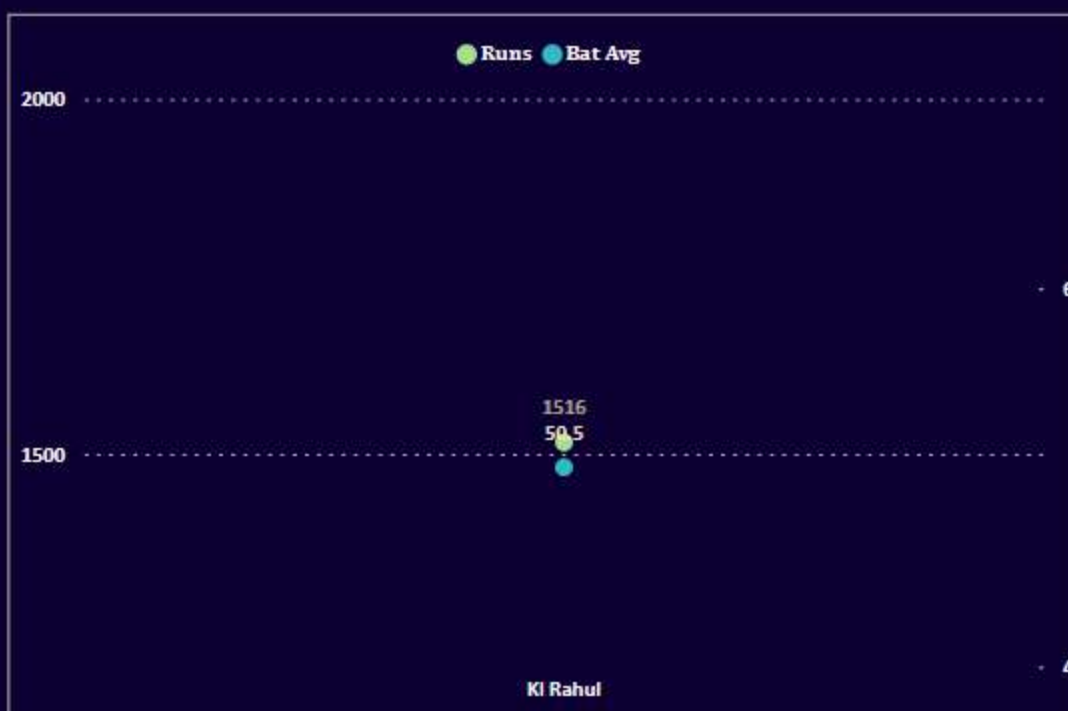
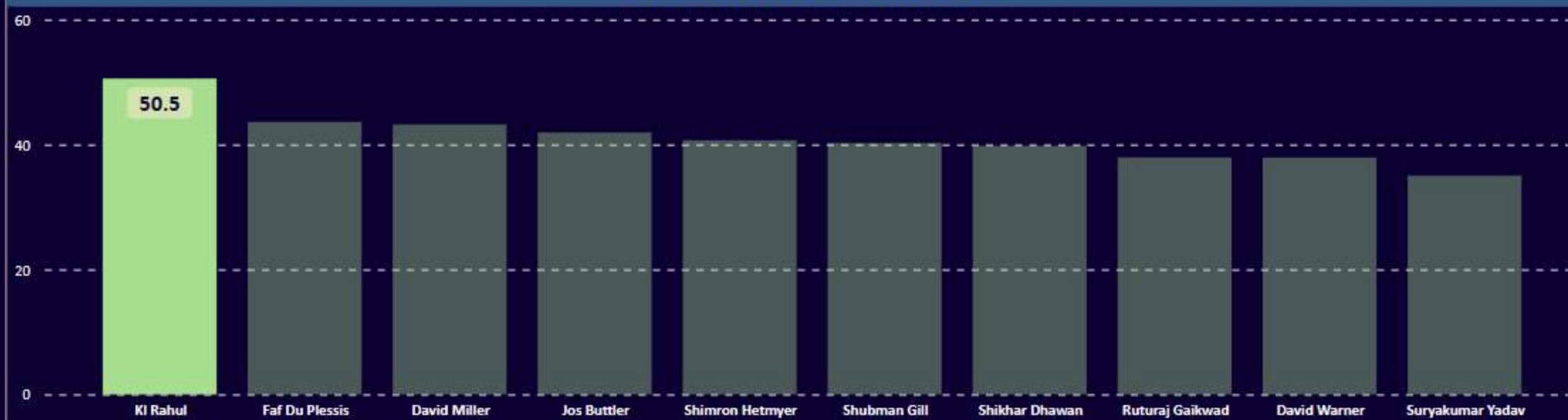
2024 Prediction



Based on 2021, 2022 & 2023 season Min 60 balls faced each season

Player	Bat Avg
KI Rahul	50.5
Faf Du Plessis	43.6
David Miller	43.2
Jos Buttler	41.9
Shimron Hetmyer	40.7
Shubman Gill	40.2
Shikhar Dhawan	39.8
Ruturaj Gaikwad	37.9
David Warner	37.9
Suryakumar Yadav	35.0

Top 10 Players By Bat Average



Go back

By Avg



68%



By Runs

By Average

By Strike Rate

By Boudry %

Select Player(s) by clicking the player's name to see their Year wise performance.

Based on 2021, 2022 season Min 60 balls faced each season

Batting



Bowling



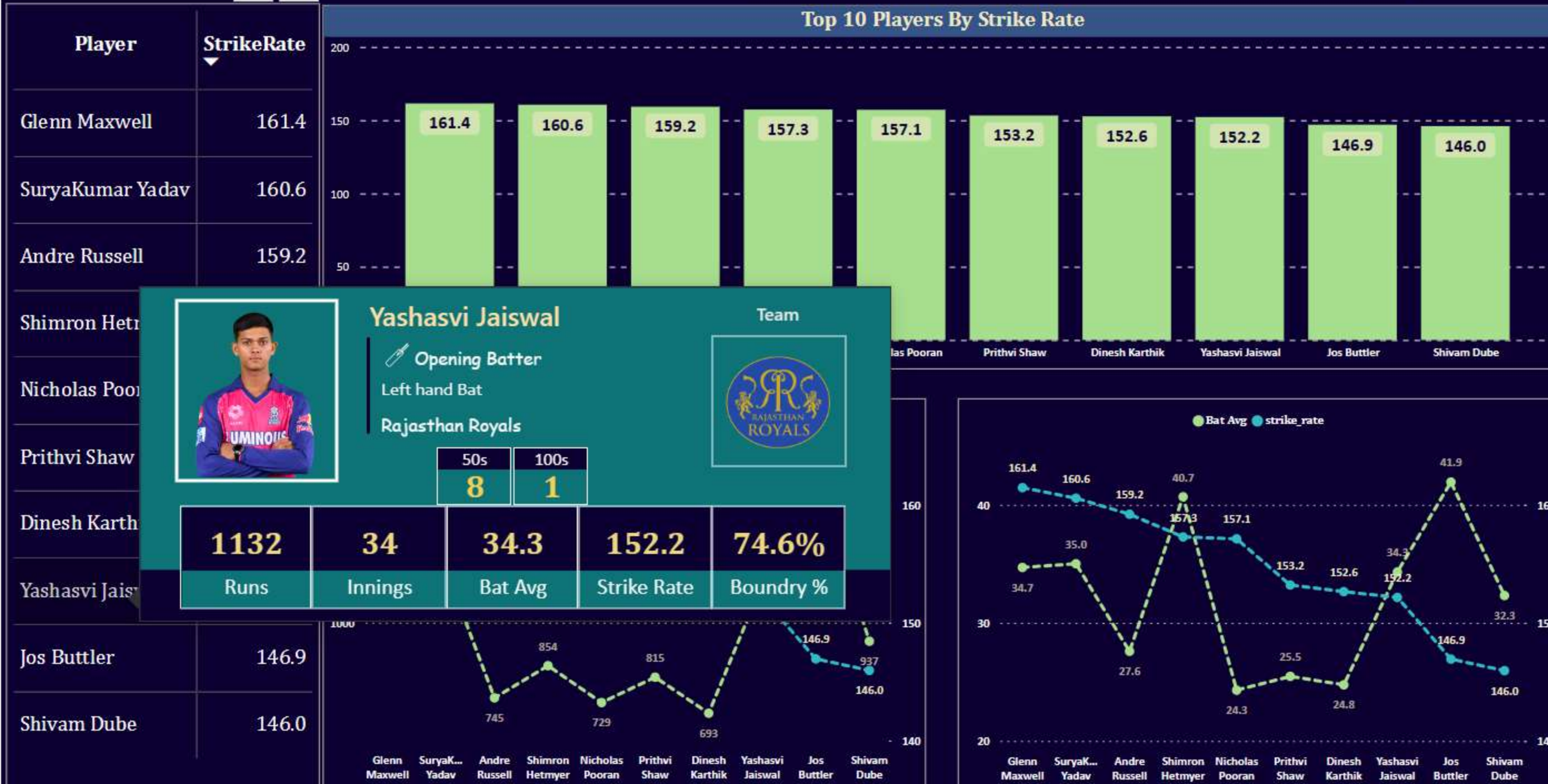
Teams



2024 Prediction



Top 10 Players By Strike Rate



Go back

By SR

68%

By Runs

By Average

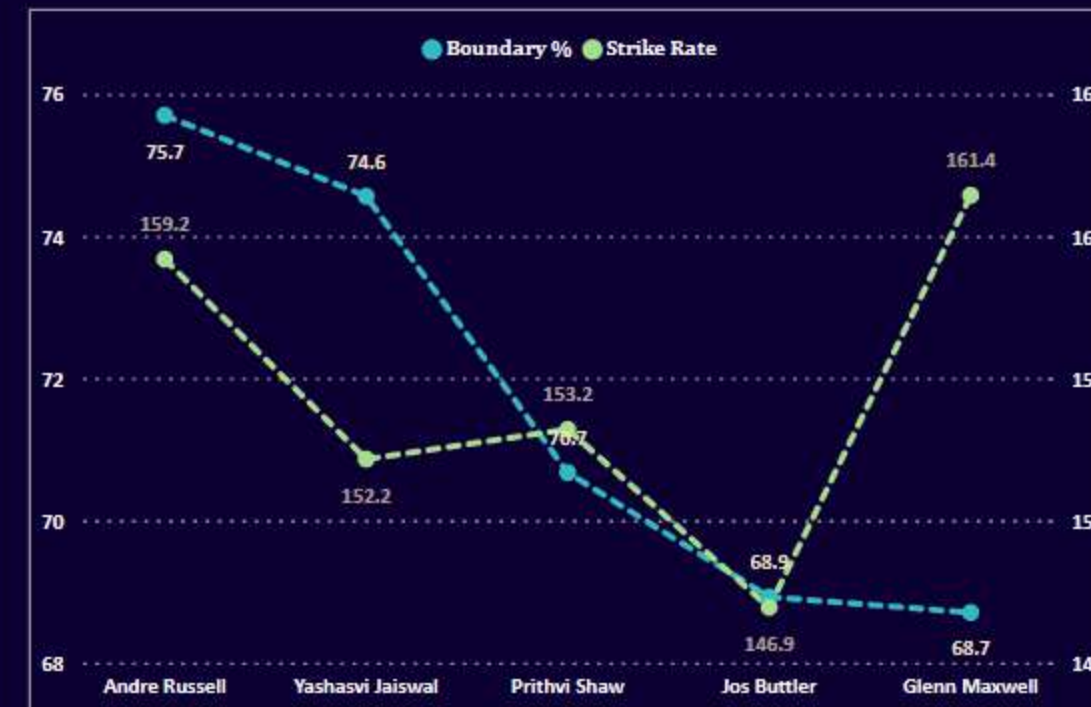
By Strike Rate

By Boundry %

Select Player(s) by clicking the player's name to see their Year wise performance.

Based on 2021, 2022 & 2023 season Min 60 balls faced each season

Player	Boundary %
Andre Russell	75.7
Yashasvi Jaiswal	74.6
Prithvi Shaw	70.7
Jos Buttler	68.9
Glenn Maxwell	68.7



Bowling



Teams



2024 Prediction



Go back

By Boundry %



68%



By Wickets

By Bowl
AvgBy
EconomyBy Dot Ball
%Select Player(s) by clicking the player's name to see their
Year wise performance.

Batting



Bowling



Teams



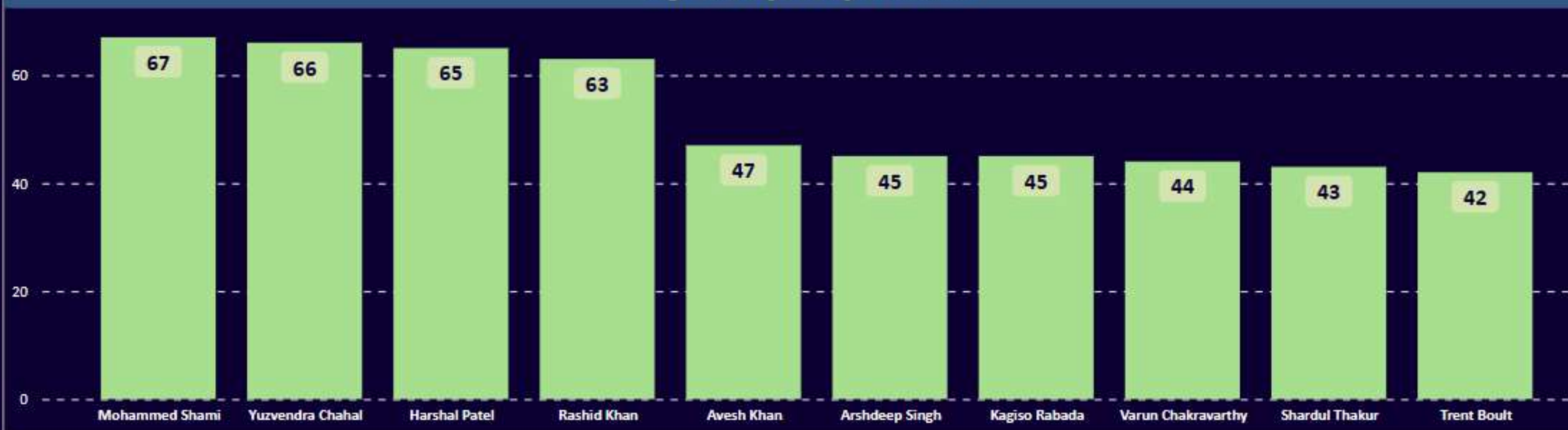
2024 Prediction



Based on 2021, 2022 & 2023 season data

Player	Wickets
Mohammed Shami	67
Yuzvendra Chahal	66
Harshal Patel	65
Rashid Khan	63
Avesh Khan	47
Arshdeep Singh	45
Kagiso Rabada	45
Varun Chakravarth	44
Shardul Thakur	43
Trent Boult	42

Top 10 Players By Wickets



Go back

By Wickets



68%



By Wickets

By Bowl
Avg

By
Economy

By Dot Ball
%

11

Wic in 2021

17

Wic in 2022

7

Wic in 2023



Batting



Bowling



Teams

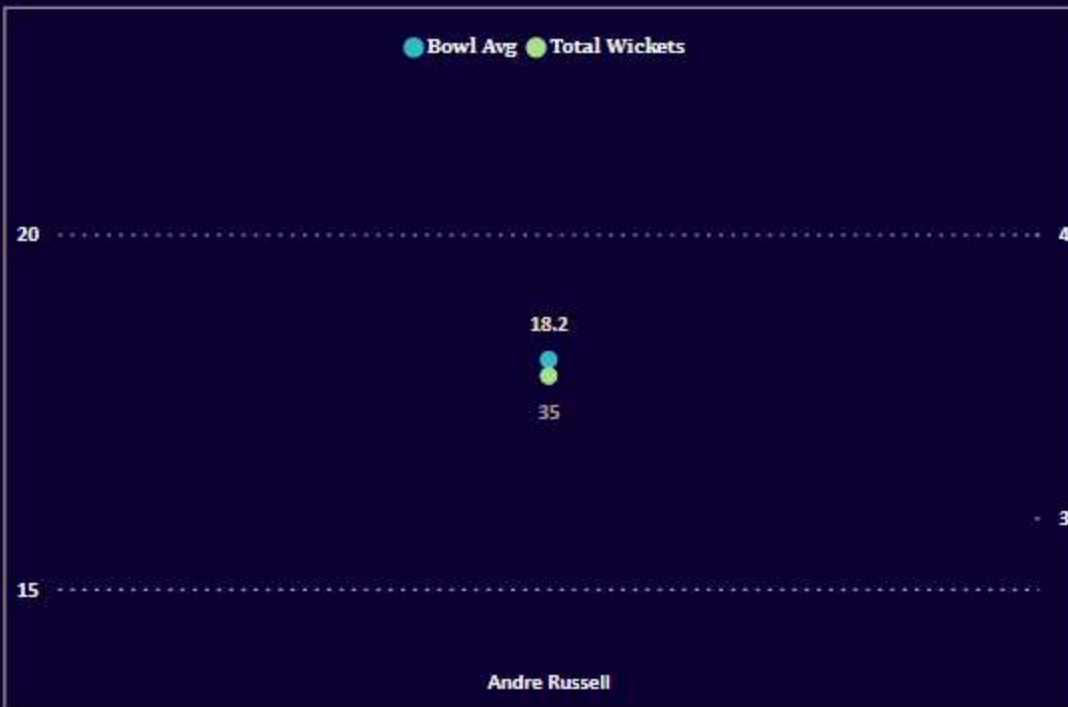
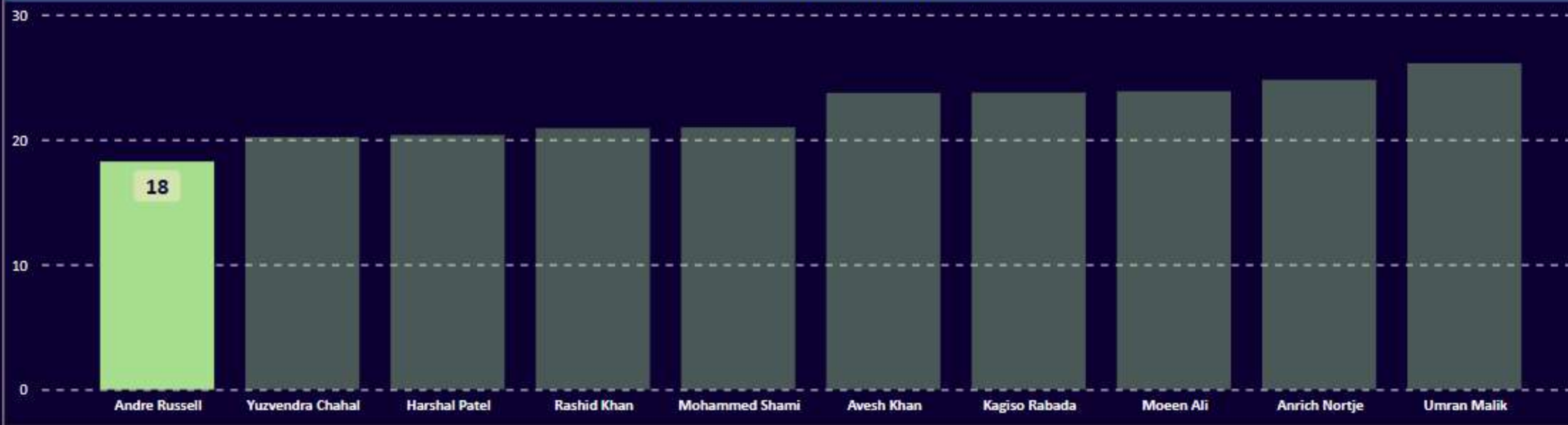


2024 Prediction



Based on 2021, 2022 season Min 60 balls bowled each season

Top 10 Players By Bowl Average



Go back

By Bowl Avg



68%



By Wickets

By Bowl
Avg

By
Economy

By Dot Ball
%

Select Player(s) by clicking the player's name to see their
Year wise performance.

Based on 2021, 2022 season Min 60 balls bowled each season

Player	Eco
Sunil Narine	6.60
Moeen Ali	7.04
Axar Patel	7.11
Rashid Khan	7.20
Krunal Pandya	7.45
Ravindra Jadeja	7.46
Ravichandran Ashwin	7.50
Varun Chakravarthy	7.57
Harpreet Brar	7.60
Rahul Chahar	7.63



Rashid Khan

Bowling Allrounder
Legbreak Googly
Gujarat Titans

3W

7

5W

0

63

Wickets

46

Innings

20.90

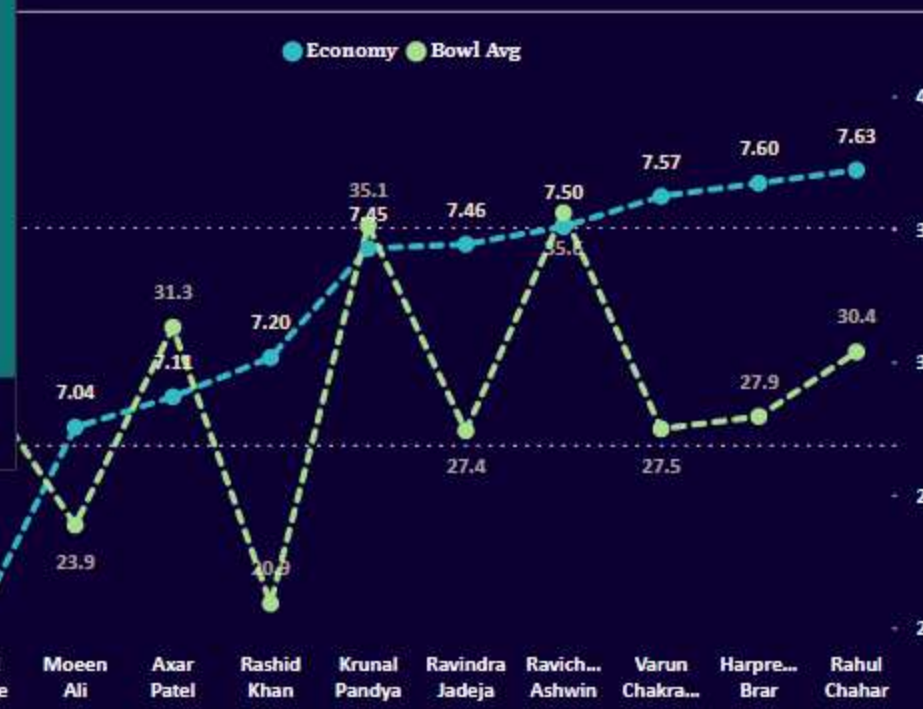
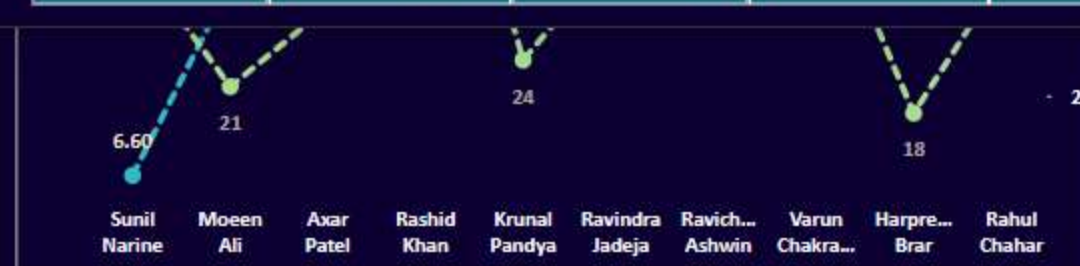
Bowl Avg

7.20

Economy

35.0%

Dot ball %



Batting



Bowling



Teams



2024 Prediction



Go back

By Economy

By Wickets

By Bowl
Avg

By
Economy

By Dot Ball
%

Select Player(s) by clicking the player's name to see their
Year wise performance.

Based on 2021, 2022 & 2023 season Min 60 balls bowled each season

Top 5 Players By Dot Ball %



Mohammed Siraj

Team



Bowler

Right arm Fast

Royal Challengers Bengaluru

39

Wickets

44

Innings

31.85

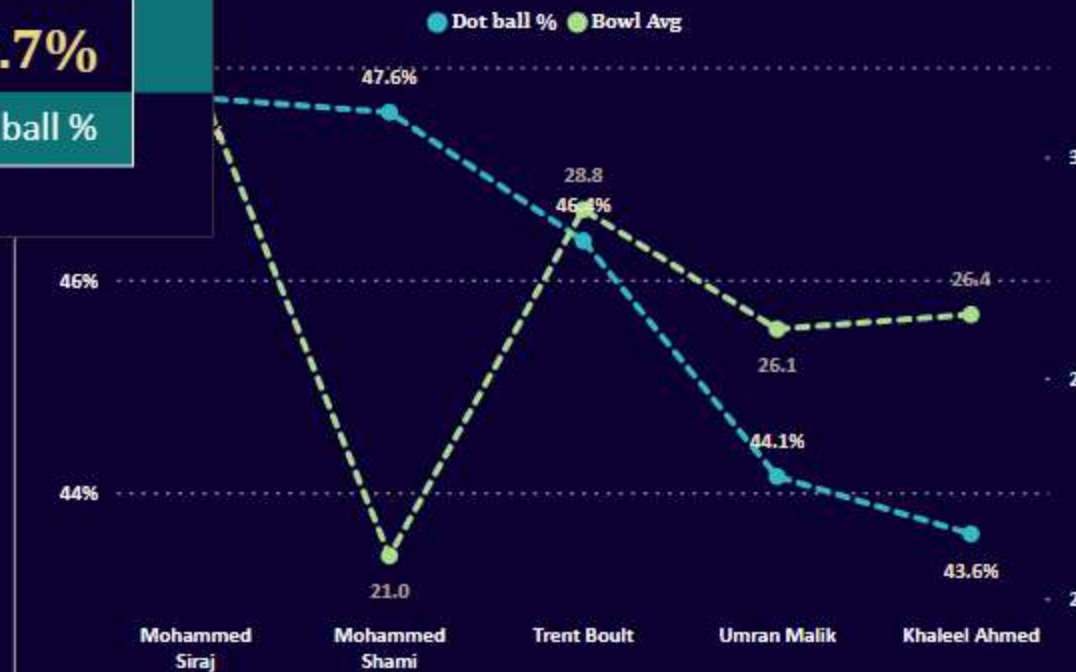
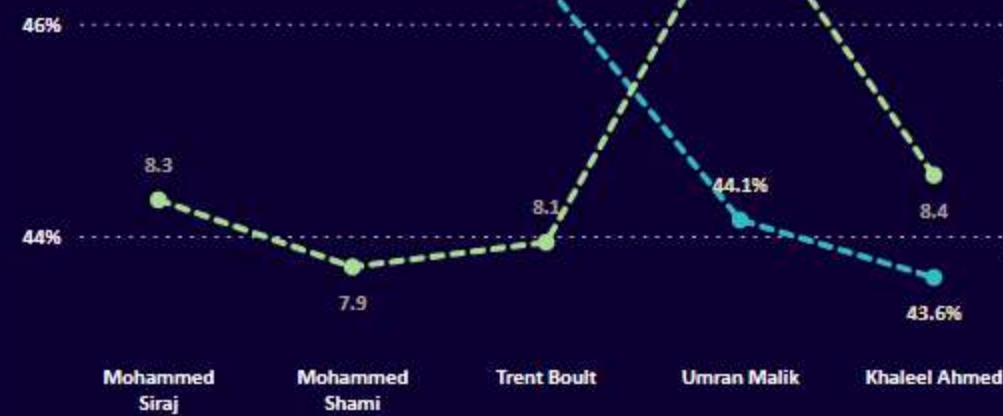
Bowl Avg

8.30

Economy

47.7%

Dot ball %



Batting



Bowling



Teams



2024 Prediction



Go back

By Dot Ball %



68%

Top 4 Teams With Highest Winning %

Top 2 Highest Chasing Teams

Clear Filters



Year

2021

2022

2023

Click on the team to see their performance

1. Gujarat Titans



2. Lucknow Super Giants



3. Chennai Super Kings



4. Royal Challengers Bengaluru



33

Total Matches Played

69.7%

Team Win %

14

Total Chased

9

Total Defended

Batting



Bowling



Teams



2024 Prediction



Go back

By Winning % 1



68%



Top 4 Teams With Highest Winning %

Top 2 Highest Chasing Teams

Clear Filters



Year

2021

2022

2023

Click on the team to see their performance

Batting



Bowling



Teams



2024 Prediction



1. Gujarat Titans



2. Lucknow Super Giants



3. Chennai Super Kings



4. Royal Challengers Bengaluru



29

Total Matches Played

58.6%

Team Win %

5

Total Chased

12

Total Defended

← Go back

≡ By Winning % 2 ▾



— — — — — + 68%



Top 4 Teams With Highest Winning %

Top 2 Highest Chasing Teams

Clear Filters



Year

2021

2022

2023

Click on the team to see their performance

1. Gujarat Titans



2. Lucknow Super Giants



3. Chennai Super Kings



4. Royal Challengers Bengaluru



45

Total Matches Played

55.6%

Team Win %

11

Total Chased

14

Total Defended

Batting



Bowling



Teams



2024 Prediction



Go back

By Winning % 3



68%



Top 4 Teams With Highest Winning %

Top 2 Highest Chasing Teams

Clear Filters



Year

2021

2022

2023

Click on the team to see their performance

1. Gujarat Titans



2. Lucknow Super Giants



3. Chennai Super Kings



4. Royal Challengers Bengaluru



45

Total Matches Played

55.6%

Team Win %

10

Team Chased

15

Team Defended

Batting



Bowling



Teams



2024 Prediction



Go back

By Winning % 4



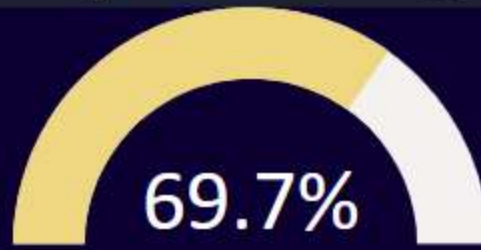
68%



Top 4 Teams With Highest Winning %

Top 2 Highest Chasing Teams

Gujarat Titans Win %



1. Gujarat Titans



2. Delhi Capitals



33

Total Matches Played

23

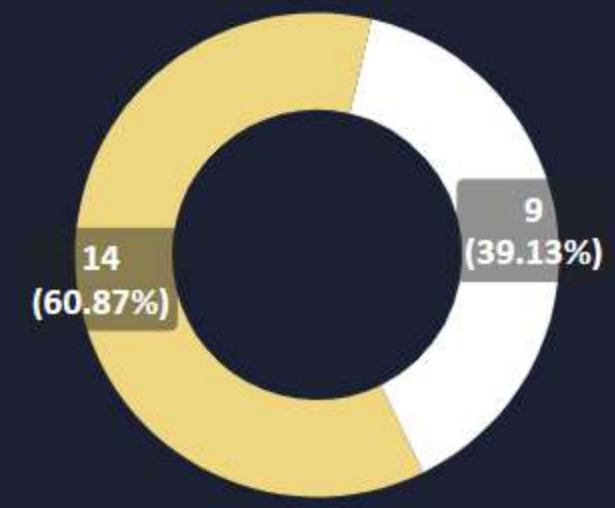
Total wins

Win Type

Chased

Defended

Gujarat Titans Win Type



● Titans Chased ● Titans Defended

Batting



Bowling



Teams



2024 Prediction



Top 4 Teams With Highest Winning %

Top 2 Highest Chasing Teams

Clear Filters



Year

2021

2022

2023

Batting



Bowling



Teams



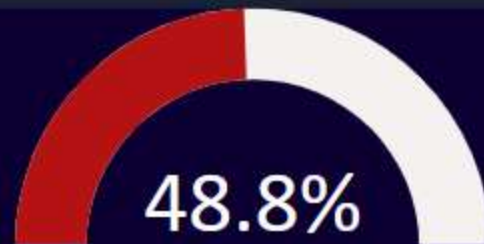
2024 Prediction



1. Gujarat Titans



Delhi Capitals Win %



2. Delhi Capitals



43

Total Matches Played

21

Total wins

Win Type

Chased

Defended

Delhi Capitals Win Type

14
(66.67%)

7
(33.33%)

Capitals Chased ● Capitals Defended

← Go back

≡ By Chasing 2



68%



Most Runs



Most Wickets



Top 4 Qualifying Teams

Final Result

My Picks

IPL Career

Innings

234

50s

52

Runs

7579

100s

8

Bat Avg

38.28

Highest Score

113*

Boundry %

54.94 %

Strike Rate

130.63



Royal Challengers Bengaluru

Virat Kohli



Last 3 Years

Innings

45

50s

11

Runs

1385

100s

2

Bat Avg

33.8

Highest Score

101*

Boundry %

46.9%

Strike Rate

127.1

Batting



Bowling



Teams



2024 Prediction



Most Runs



Most Wickets



Top 4 Qualifying Teams

Final Result

My Picks



IPL Career

Innings

148

3W

19

Wickets

195

5W

1

Bowl Avg

21.25

Best Figures

5-40

Economy

7.63

Bowl Strike Rate

16.70



Rajasthan Royals

Yuzvendra Chahal



Last 3 Years

Innings

46

3W

9

Wickets

66

5W

1

Bowl Avg

20.20

Best Figures

5-40

Economy

7.74

Bowl Strike Rate

15.80

Batting



Bowling



Teams



2024 Prediction

[Go back](#)[Purple Cap Predic...](#)

68%



Most Runs



Most Wickets



Top 4 Qualifying Teams

Final Result

My Picks



Based On Overall IPL

No. Of Times Qualified

Based On Last 3 Years

Chennai Super Kings



12/14

2/3

Chennai Super Kings



Mumbai Indians



10/16

2/3

Royal Challengers Bengaluru



Royal Challengers Bengaluru



8/16

2/2

Gujarat Titans



Kolkata Knight Riders



6/16

2/2

Lucknow Super Giants



Batting



Bowling



Teams



2024 Prediction



Go back

Top 4 Teams



68%



Most Runs



Most Wickets



Top 4 Qualifying Teams

Final Result

My Picks



Based On Overall IPL

Chennai Super Kings



Vs

Mumbai Indians



Chennai Super Kings



Based On Last 3 Years

Chennai Super Kings



Vs

Gujarat Titans



Gujarat Titans



Batting



Bowling



Teams



2024 Prediction



Go back

Final Result



68%

Most Runs



Most Wickets



Top 4 Qualifying Teams

Final Result

Final 11

Top 3 All-Rounders

Clear Filters

Based on 2021, 2022 & 2023 season data

Select Your Final 11

Search

- ☐ Aaron Finch
- ☐ Ab De Villiers
- ☐ Abdul Basith
- ☐ Abdul Samad
- ☐ Abhijeet Tomar
- ☐ Abhinav Manohar
- ☐ Abhishek Sharma
- ☐ Abishek Porel
- ☐ Adam Milne
- ☐ Adam Zampa
- ☐ Adil Rashid
- ☐ Aiden Markram
- ☐ Ajinkya Rahane
- ☐ Akash Deep
- ☐ Akash Madhwal
- ☐ Akash Singh
- ☐ Akeal Hosein
- ☐ Alzarri Joseph
- ☐ Aman Hakim Khan

Order	Player	Image	Team	Bat Style	Role	Bat Avg	Strike Rate	Economy	Bowl Avg
1	Faf Du Plessis		Royal Challengers Bengaluru	Right hand Bat	Middle order Batter	43.6	140.8	0.00	0.00
2	Shubman Gill		Gujarat Titans	Right hand Bat	Opening Batter	40.2	139.1	0.00	0.00
3	Virat Kohli		Royal Challengers Bengaluru	Right hand Bat	Top order Batter	33.8	127.1	0.00	0.00
4	Kl Rahul		Lucknow Super Giants	Right hand Bat	Wicketkeeper Batter	50.5	132.1	0.00	0.00

Batting



Bowling



Teams



2024 Prediction



Go back

Final 11



68%



Most Runs



Most Wickets



Top 4 Qualifying Teams

Final Result

Final 11

Top 3 All-Rounders

Clear Filters

Based on 2021, 2022 & 2023 season data

Select Your Final 11

Search

- ☐ Aaron Finch
- ☐ Ab De Villiers
- ☐ Abdul Basith
- ☐ Abdul Samad
- ☐ Abhijeet Tomar
- ☐ Abhinav Manohar
- ☐ Abhishek Sharma
- ☐ Abishek Porel
- ☐ Adam Milne
- ☐ Adam Zampa
- ☐ Adil Rashid
- ☐ Aiden Markram
- ☐ Ajinkya Rahane
- ☐ Akash Deep
- ☐ Akash Madhwal
- ☐ Akash Singh
- ☐ Akeal Hosein
- ☐ Alzarri Joseph
- ☐ Aman Hakim Khan

Order	Player	Image	Team	Bat Style	Role	Bat Avg	Strike Rate	Economy	Bowl Avg
5	Glenn Maxwell		Royal Challengers Bengaluru	Right hand Bat	Batting Allrounder	34.7	161.4	7.85	32.83
6	Andre Russell		Kolkata Knight Riders	Right hand Bat	Allrounder	27.6	159.2	10.61	18.23
7	Dinesh Karthik		Royal Challengers Bengaluru	Right hand Bat	Wicketkeeper Batter	24.8	152.6	0.00	0.00
8	Ravindra Jadeja		Chennai Super Kings	Left hand Bat	Allrounder	31.4	137.7	7.82	27.41

Batting



Bowling



Teams



2024 Prediction



Go back

Final 11



68%



Most Runs



Most Wickets



Top 4 Qualifying Teams

Final Result

Final 11

Top 3 All-Rounders





Clear Filters

Based on 2021, 2022 & 2023 season data

Select Your Final 11

Search

- ☐ Aaron Finch
- ☐ Ab De Villiers
- ☐ Abdul Basith
- ☐ Abdul Samad
- ☐ Abhijeet Tomar
- ☐ Abhinav Manohar
- ☐ Abhishek Sharma
- ☐ Abishek Porel
- ☐ Adam Milne
- ☐ Adam Zampa
- ☐ Adil Rashid
- ☐ Aiden Markram
- ☐ Ajinkya Rahane
- ☐ Akash Deep
- ☐ Akash Madhwal
- ☐ Akash Singh
- ☐ Akeal Hosein
- ☐ Alzarri Joseph
- ☐ Aman Hakim Khan

Order	Player	Image	Team	Bat Style	Role	Bat Avg	Strike Rate	Economy	Bowl Avg
8	Ravindra Jadeja		Chennai Super Kings	Left hand Bat	Allrounder	31.4	137.7	7.82	27.41
9	Arshdeep Singh		Punjab Kings	Left hand Bat	Bowler	8.3	73.5	8.70	27.11
10	Kagiso Rabada		Punjab Kings	Left hand Bat	Bowler	10.2	119.6	8.66	23.76
11	Yuzvendra Chahal		Rajasthan Royals	Right hand Bat	Bowler	15.0	42.9	7.74	20.20

Batting



Bowling



Teams



2024 Prediction



Go back

Final 11



68%



Most Runs



Most Wickets



Top 4 Qualifying Teams

Final Result

Top 3 All-Rounders

Final 11

Click on the players to see their performance

Ravindra Jadeja

Hardik Pandya



Andre Russell



34

Bat Innings

533

Runs

31.4

Bat Avg

137.7

Strike Rate

39.3%

Boundry %



41

Bowl Innings

37

Wickets

7.82

Economy

22.05

Bowl Srike Rate

32.8%

Dot ball %

Batting



Bowling



Teams



2024 Prediction



Go back

Top All Rounders



68%



Most Runs



Most Wickets



Top 4 Qualifying Teams

Final Result

Top 3 All-Rounders

Final 11

Click on the players to see their performance

Hardik Pandya

Ravindra Jadeja



Andre Russell



41

Bat Innings

960

Runs

31.0

Bat Avg

130.4

Strike Rate

48.4%

Boundry %



21

Bowl Innings

11

Wickets

8.41

Economy

30.27

Bowl Srike Rate

41.7%

Dot ball %

Batting



Bowling



Teams



2024 Prediction



Go back

Top All Rounders ...



68%



Most Runs



Most Wickets



Top 4 Qualifying Teams

Final Result

Top 3 All-Rounders

Final 11

Click on the players to see their performance

Andre Russell

Ravindra Jadeja



Hardik Pandya



35

Bat Innings

745

Runs

27.6

Bat Avg

159.2

Strike Rate

55.5%

Boundry %



30

Bowl Innings

35

Wickets

10.61

Economy

10.69

Bowl Srike Rate

34.5%

Dot ball %

Batting



Bowling



Teams



2024 Prediction



Go back

Top All Rounders ...



68%

