



426K  
Total Trips

429K  
Total Target Trips

8M (km)  
Distance Travelled

108M  
Revenue

7.66  
Avg. Passenger Rating

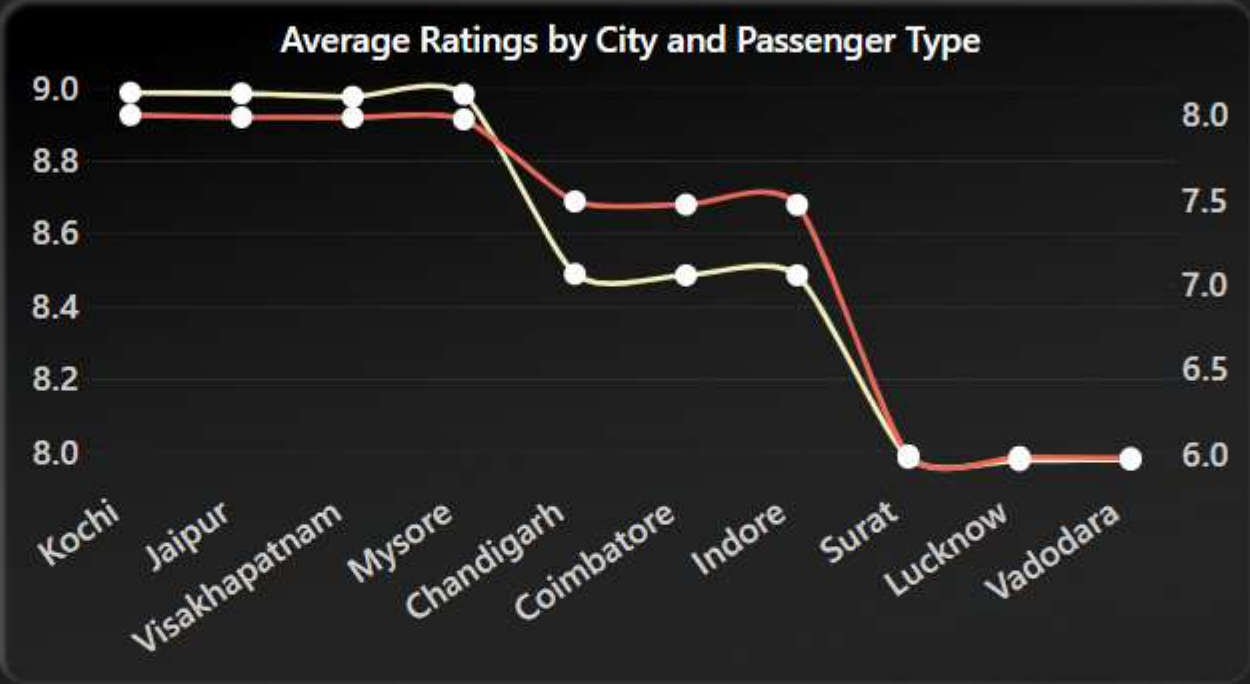
7.83  
Avg. Driver Ratings

Filter and Map icons

Average Fair Per Trip Vs Distance

Line Chart

City	Average Fare Per Trip	Average Trip Distance
Chandigarh	₹283.69	23.52
Coimbatore	₹166.98	14.98
Indore	₹179.84	16.50
Jaipur	₹483.92	30.02
Kochi	₹335.25	24.07
Lucknow	₹147.18	12.51
Mysore	₹249.71	16.50
Surat	₹117.27	11.00
Vadodara	₹118.57	11.52
Visakhapatnam	₹282.67	22.55



Top 3 Cities

Bottom 3 Cities

City	Total Trips
Jaipur	76888
Lucknow	64299
Surat	54843

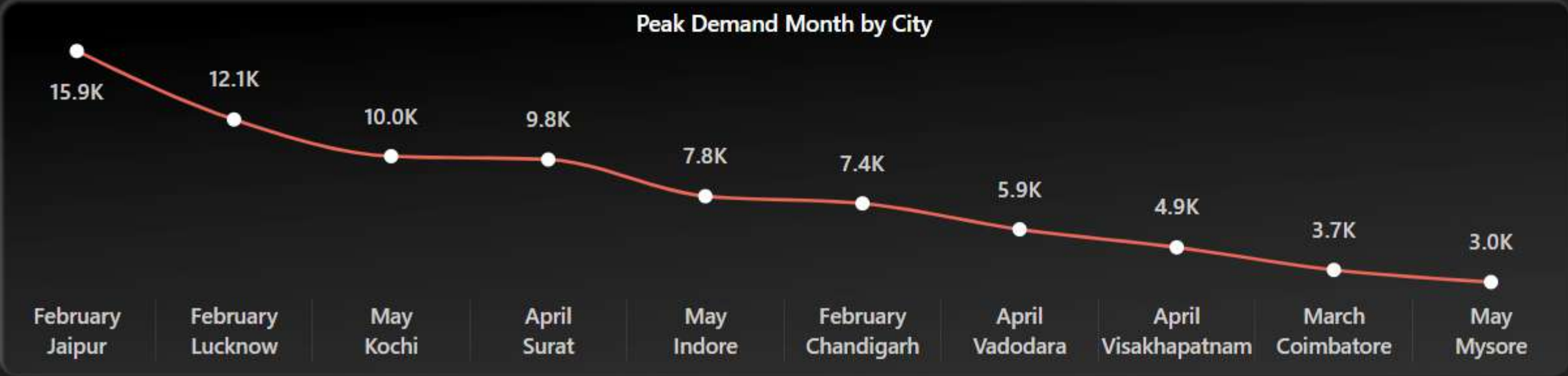
City Repeat %

Month Repeat %

City	Repeat Passenger Rate
Surat	42.63%
Lucknow	37.12%
Indore	32.68%
Vadodara	30.03%
Visakhapatnam	28.61%
Coimbatore	23.05%
Kochi	22.40%
Chandigarh	21.14%
Jaipur	17.43%
Mysore	11.23%

Peak Demand Month

Low Demand Month







426K

Total Trips

429K

Total Target Trips

8M (km)

Distance Travelled

108M

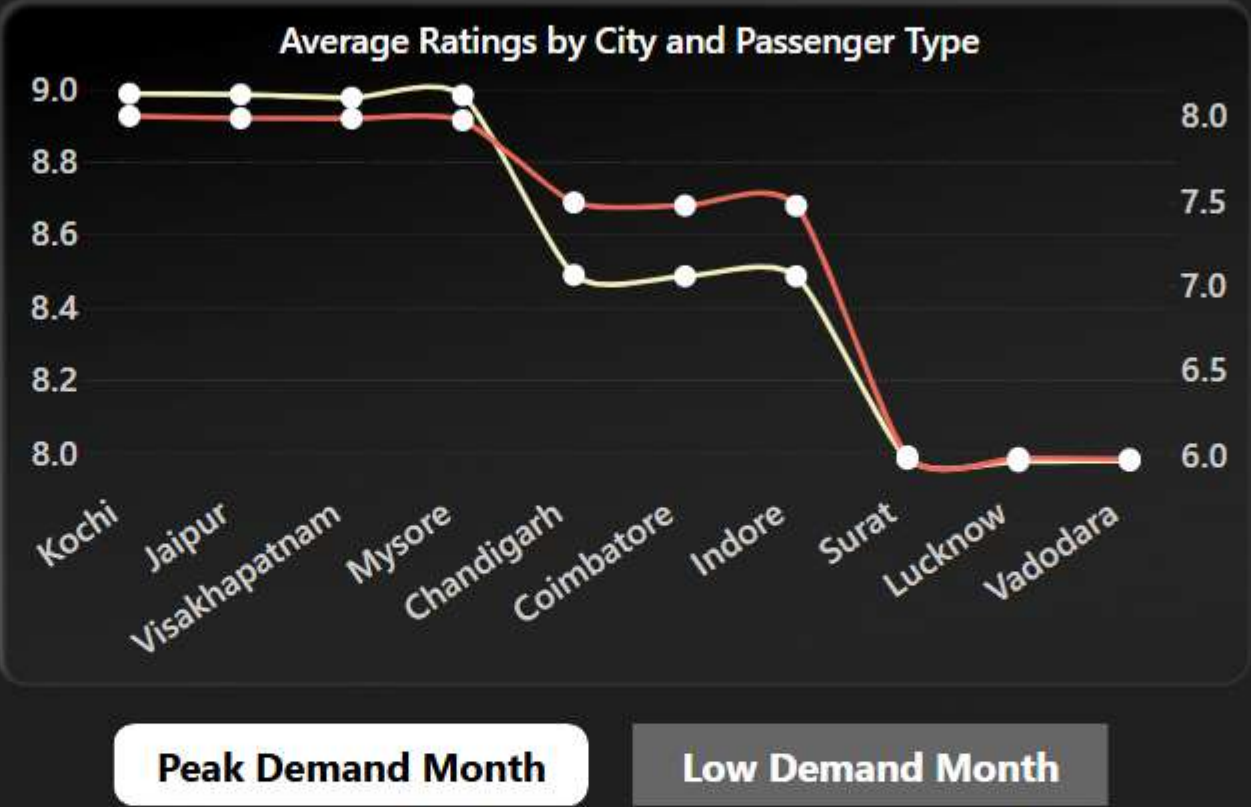
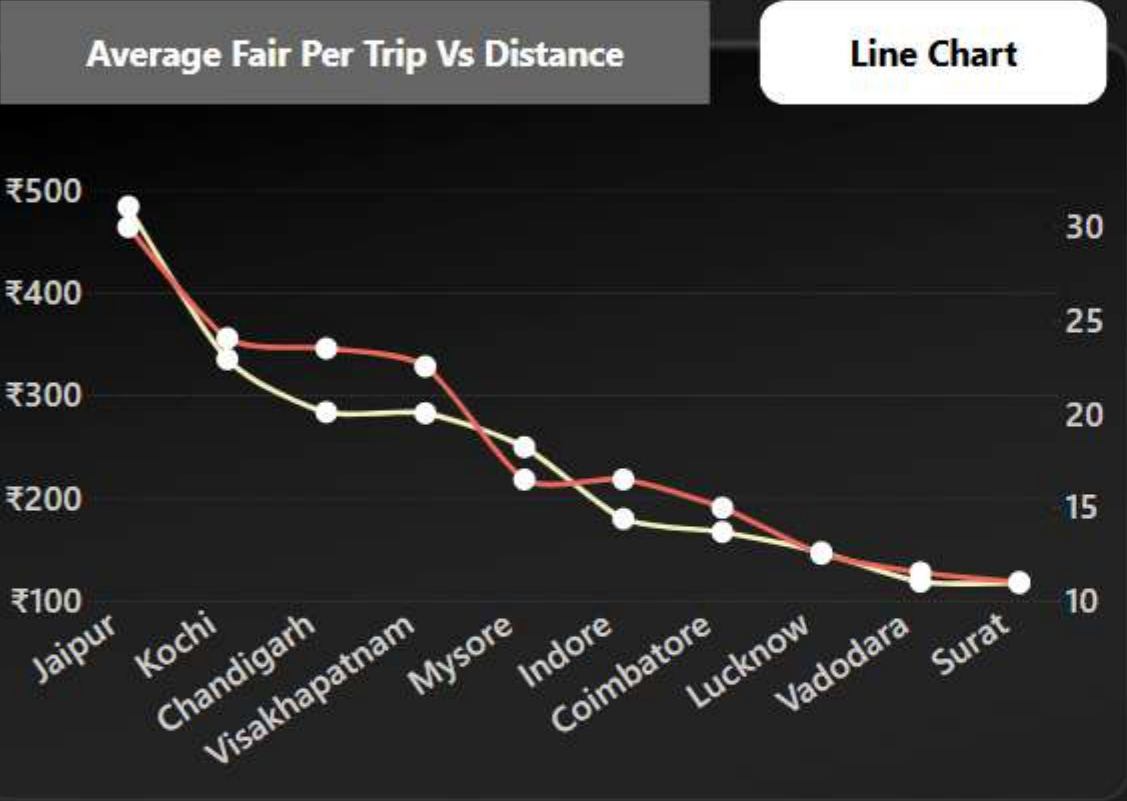
Revenue

7.66

Avg. Passenger Rating

7.83

Avg. Driver Ratings



Top 3 Cities

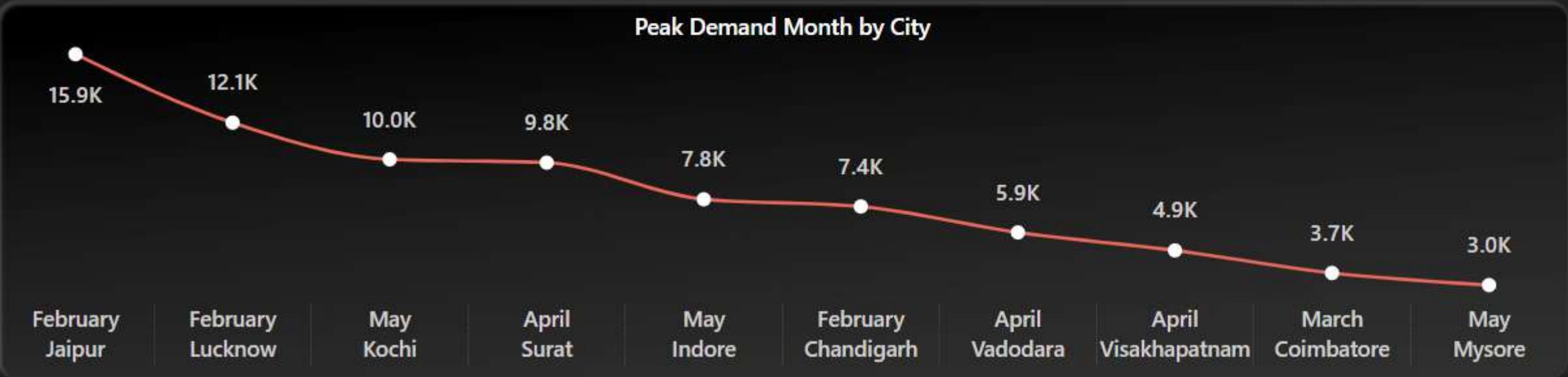
Bottom 3 Cities

City	Total Trips
Jaipur	76888
Lucknow	64299
Surat	54843

City Repeat %

Month Repeat %

City	Repeat Passenger Rate
Surat	42.63%
Lucknow	37.12%
Indore	32.68%
Vadodara	30.03%
Visakhapatnam	28.61%
Coimbatore	23.05%
Kochi	22.40%
Chandigarh	21.14%
Jaipur	17.43%
Mysore	11.23%





**426K**

Total Trips

**429K**

Total Target Trips

**8M (km)**

Distance Travelled

**108M**

Revenue

**7.66**

Avg. Passenger Rating

**7.83**

Avg. Driver Ratings



## Average Fair Per Trip Vs Distance

## Line Chart

City	Average Fare Per Trip	Average Trip Distance
Chandigarh	₹283.69	23.52
Coimbatore	₹166.98	14.98
Indore	₹179.8	
Jaipur	₹483.9	
Kochi	₹335.2	
Lucknow	₹147.1	
Mysore	₹249.7	
Surat	₹117.2	
Vadodara	₹118.5	
Visakhapatnam	₹282.6	

**8M**

Revenue

**Indore****42.46K**

Total Trips

**7.65**

Avg Driver Rating

**21K**

Weekday Trips

**43.50K**

Total Target Trips

**7.83**

Avg Pass. Rating

**21K**

Weekend Trips

**8.49**

Avg New Pass. Rating

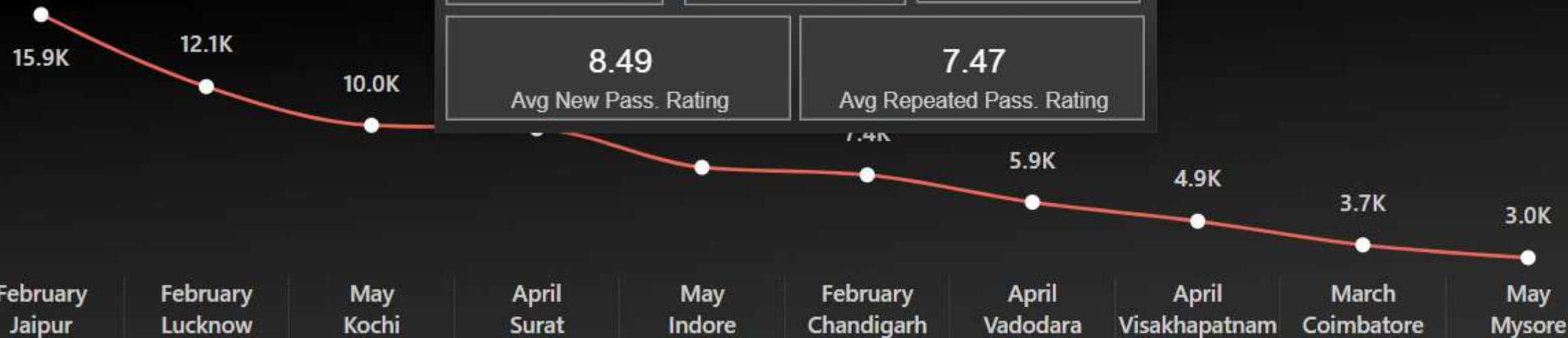
**7.47**

Avg Repeated Pass. Rating

## Average Ratings by City and Passenger Type



## Low Demand Month



## Top 3 Cities

## Bottom 3 Cities

City	Total Trips
Jaipur	76888
Lucknow	64299
Surat	54843

## City Repeat %

## Month Repeat %

Month	Repeat Passenger Rate
May	33.47%
June	29.76%
April	29.26%
March	25.57%
February	20.83%
January	18.68%





426K

Total Trips

429K

Total Target Trips

8M (km)

Distance Travelled

108M

Revenue

7.66

Avg. Passenger Rating

7.83

Avg. Driver Ratings

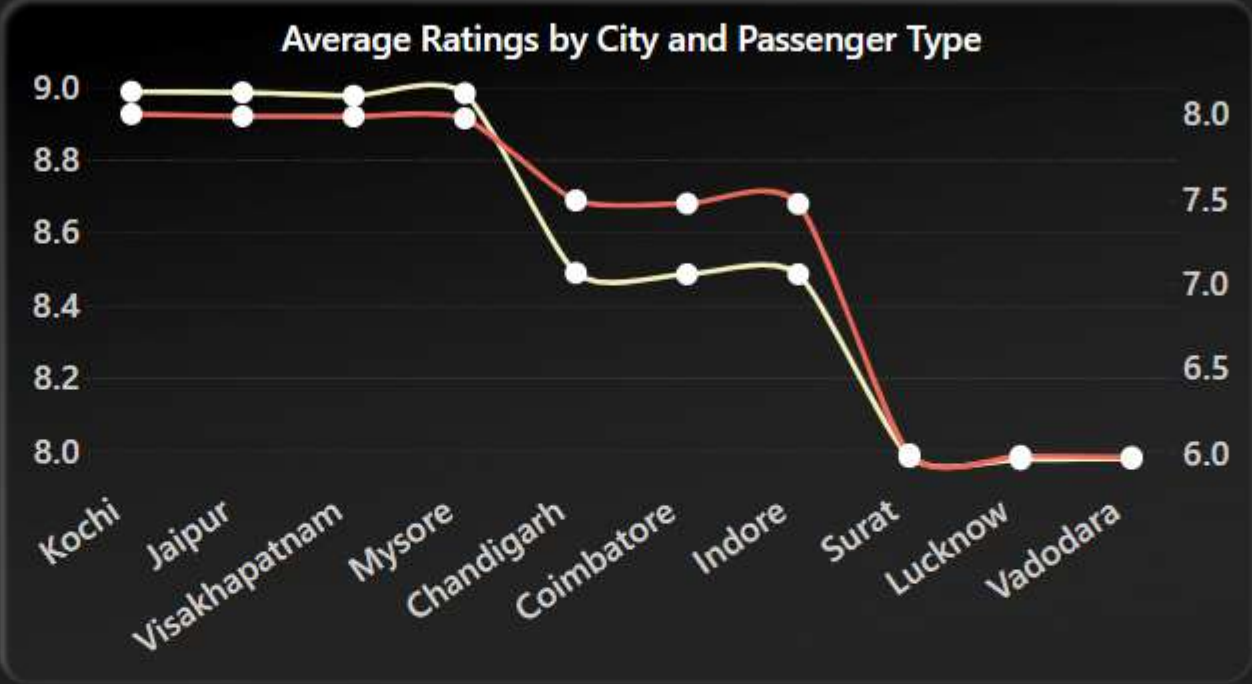
Filter icon

Location pin icon

Average Fair Per Trip Vs Distance

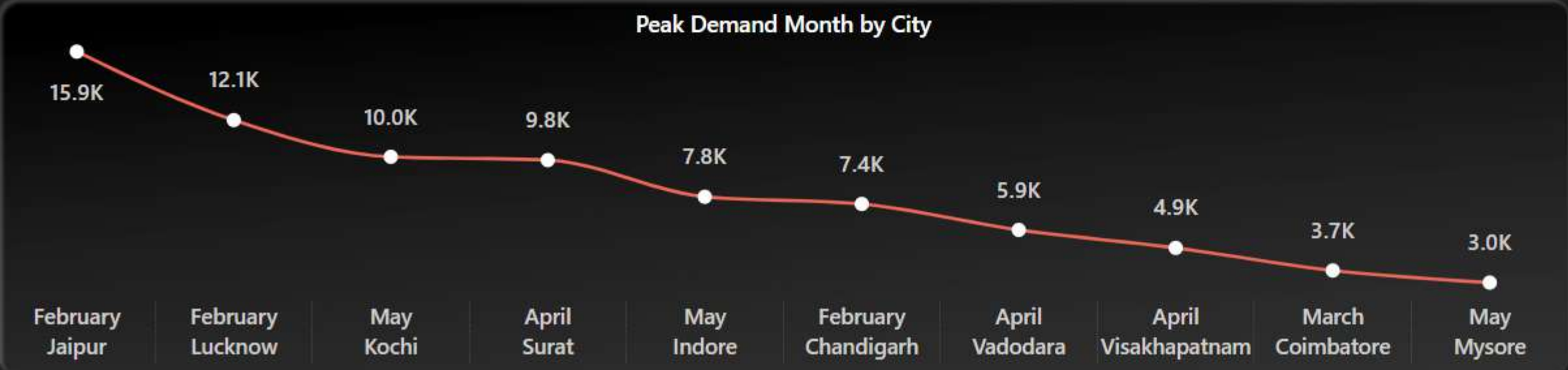
Line Chart

City	Average Fare Per Trip	Average Trip Distance
Chandigarh	₹283.69	23.52
Coimbatore	₹166.98	14.98
Indore	₹179.84	16.50
Jaipur	₹483.92	30.02
Kochi	₹335.25	24.07
Lucknow	₹147.18	12.51
Mysore	₹249.71	16.50
Surat	₹117.27	11.00
Vadodara	₹118.57	11.52
Visakhapatnam	₹282.67	22.55



Peak Demand Month

Low Demand Month



Filter Panel

Chandigarh

Coimbatore

Indore

Jaipur

Kochi

Lucknow

Mysore

Surat

April

February

January

June

March

May

new

repeated

Weekday

Weekend





426K  
Total Trips

429K  
Total Target Trips

8M (km)  
Distance Travelled

108M  
Revenue

7.66  
Avg. Passenger Rating

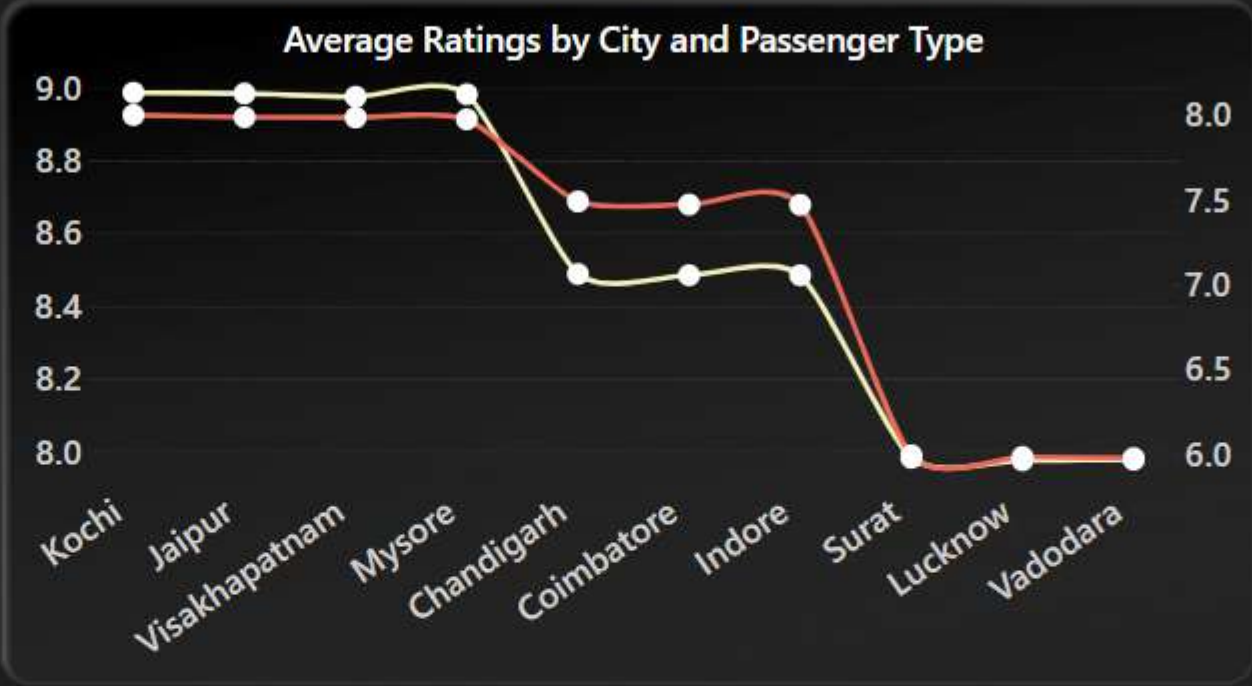
7.83  
Avg. Driver Ratings

Filters and Map icons

Average Fair Per Trip Vs Distance

Line Chart

City	Average Fare Per Trip	Average Trip Distance
Chandigarh	₹283.69	23.52
Coimbatore	₹166.98	14.98
Indore	₹179.84	16.50
Jaipur	₹483.92	30.02
Kochi	₹335.25	24.07
Lucknow	₹147.18	12.51
Mysore	₹249.71	16.50
Surat	₹117.27	11.00
Vadodara	₹118.57	11.52
Visakhapatnam	₹282.67	22.55



Top 3 Cities

Bottom 3 Cities

City	Total Trips
Jaipur	76888
Lucknow	64299
Surat	54843

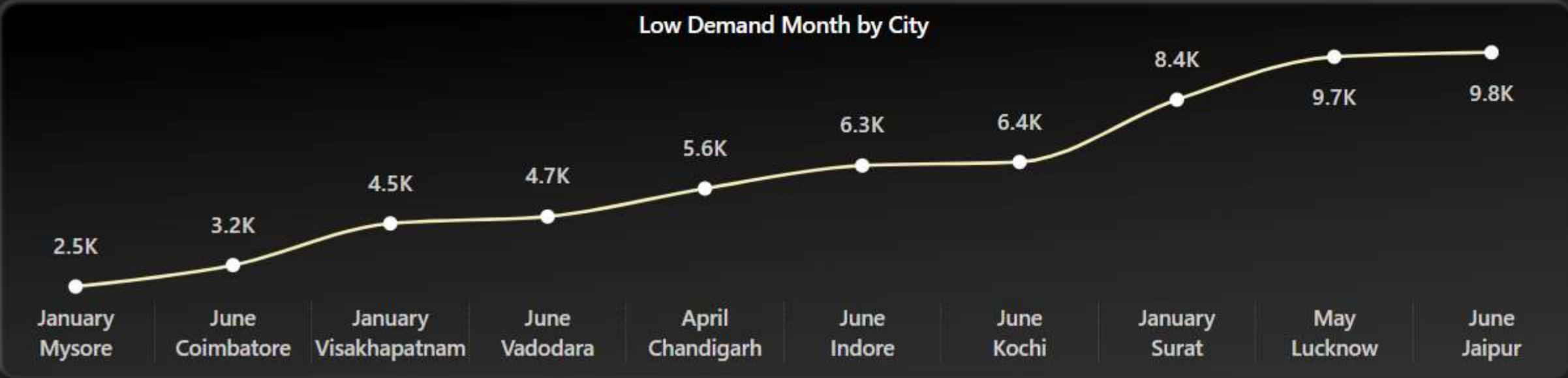
City Repeat %

Month Repeat %

City	Repeat Passenger Rate
Surat	42.63%
Lucknow	37.12%
Indore	32.68%
Vadodara	30.03%
Visakhapatnam	28.61%
Coimbatore	23.05%
Kochi	22.40%
Chandigarh	21.14%
Jaipur	17.43%
Mysore	11.23%

Peak Demand Month

Low Demand Month







426K

Total Trips

429K

Total Target Trips

8M (km)

Distance Travelled

108M

Revenue

7.66

Avg. Passenger Rating

7.83

Avg. Driver Ratings

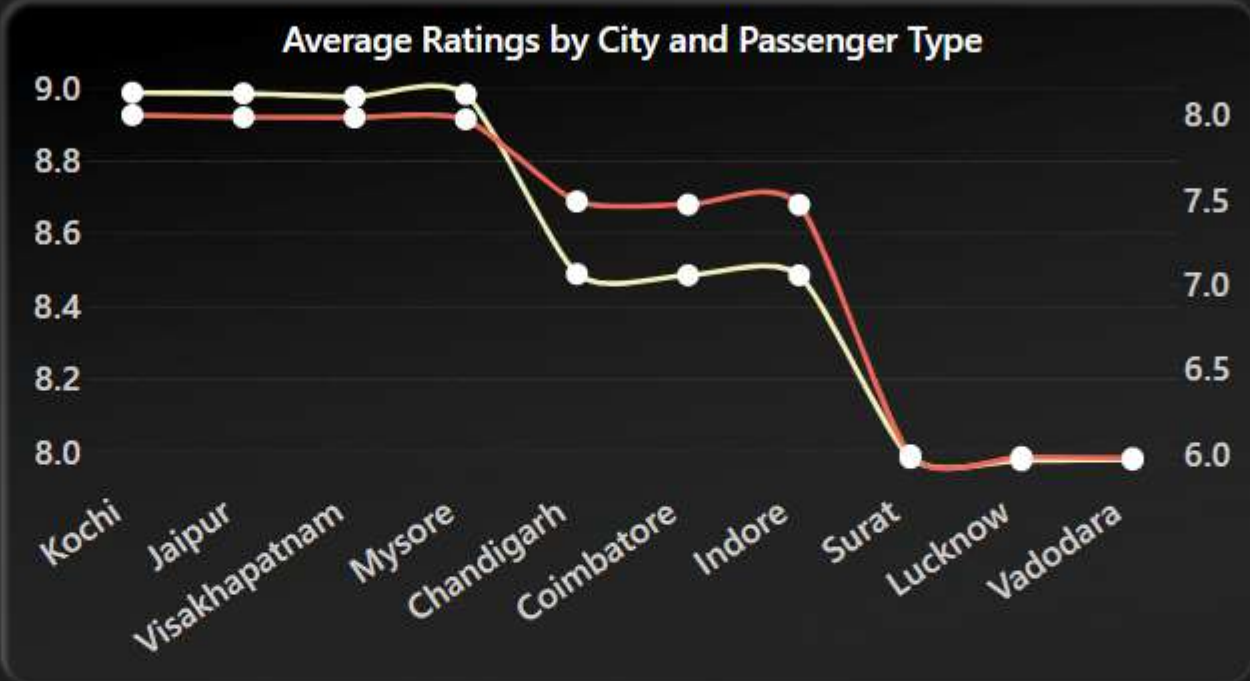
Filters

Map

Average Fair Per Trip Vs Distance

Line Chart

City	Average Fare Per Trip	Average Trip Distance
Chandigarh	₹283.69	23.52
Coimbatore	₹166.98	14.98
Indore	₹179.84	16.50
Jaipur	₹483.92	30.02
Kochi	₹335.25	24.07
Lucknow	₹147.18	12.51
Mysore	₹249.71	16.50
Surat	₹117.27	11.00
Vadodara	₹118.57	11.52
Visakhapatnam	₹282.67	22.55



Top 3 Cities

Bottom 3 Cities

City	Total Trips
Mysore	16238
Coimbatore	21104
Visakhapatnam	28366

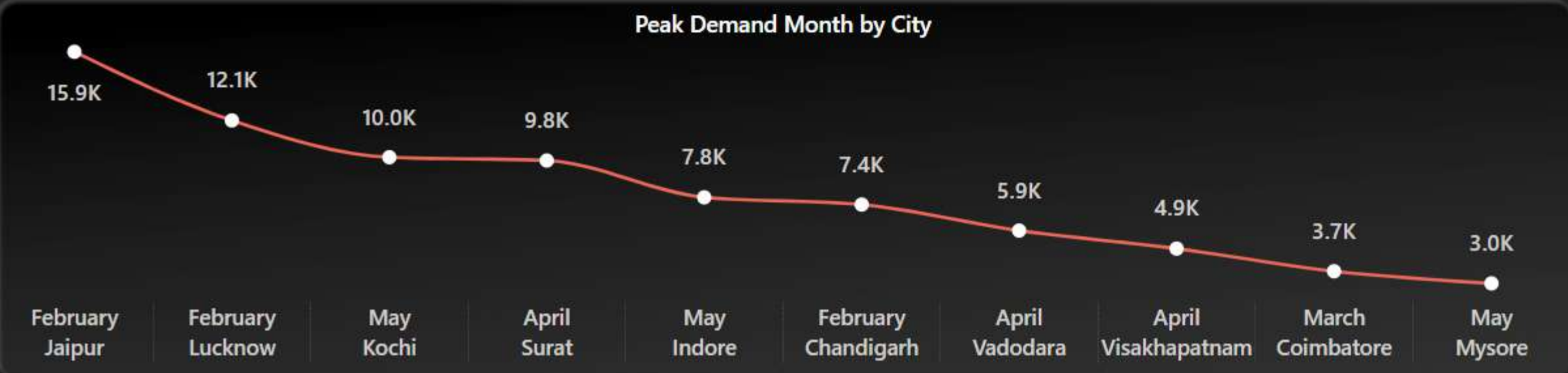
City Repeat %

Month Repeat %

City	Repeat Passenger Rate
Surat	42.63%
Lucknow	37.12%
Indore	32.68%
Vadodara	30.03%
Visakhapatnam	28.61%
Coimbatore	23.05%
Kochi	22.40%
Chandigarh	21.14%
Jaipur	17.43%
Mysore	11.23%

Peak Demand Month

Low Demand Month







426K

Total Trips

429K

Total Target Trips

8M (km)

Distance Travelled

108M

Revenue

7.66

Avg. Passenger Rating

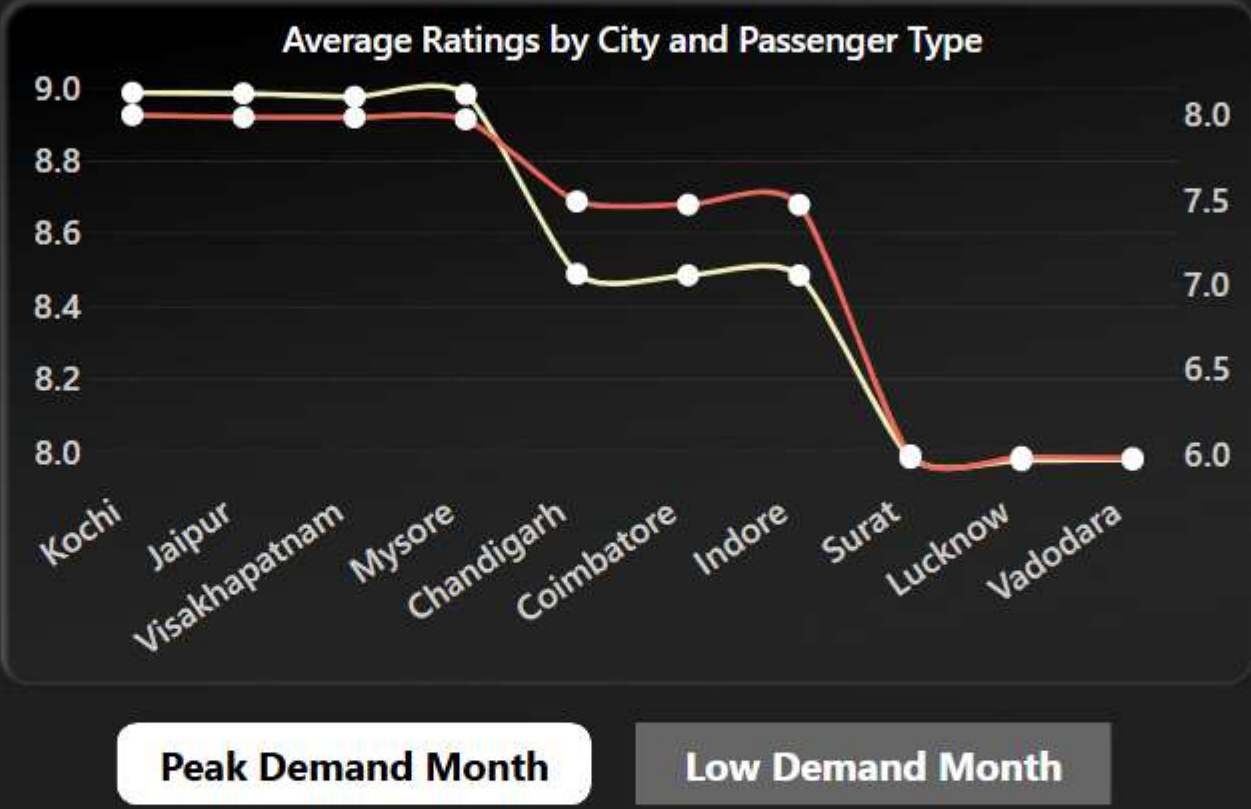
7.83

Avg. Driver Ratings

Average Fair Per Trip Vs Distance

Line Chart

City	Average Fare Per Trip	Average Trip Distance
Chandigarh	₹283.69	23.52
Coimbatore	₹166.98	14.98
Indore	₹179.84	16.50
Jaipur	₹483.92	30.02
Kochi	₹335.25	24.07
Lucknow	₹147.18	12.51
Mysore	₹249.71	16.50
Surat	₹117.27	11.00
Vadodara	₹118.57	11.52
Visakhapatnam	₹282.67	22.55



Top 3 Cities

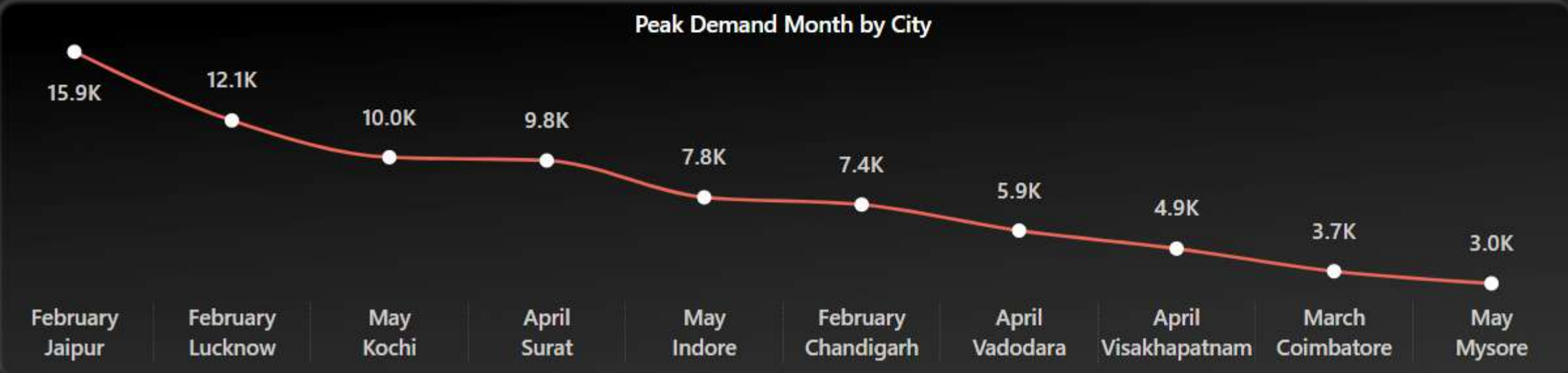
Bottom 3 Cities

City	Total Trips
Jaipur	76888
Lucknow	64299
Surat	54843

City Repeat %

Month Repeat %

Month	Repeat Passenger Rate
May	33.47%
June	29.76%
April	29.26%
March	25.57%
February	20.83%
January	18.68%





**426K**

Total Trips

**429K**

Total Target Trips

**8M (km)**

Distance Travelled

**108M**

Revenue

**238K**

Weekday Trips

**188K**

Weekend Trips



## Total Trips By Day Type

## Line Chart

City	Weekday Trips	Weekend Trips	Week Demand
Chandigarh	19914	19067	Weekday
Coimbatore	12576	8528	Weekday
Indore	21198	21258	Weekend
Jaipur	32491	44397	Weekend
Kochi	22915	27787	Weekend
Lucknow	49617	14682	Weekday
Mysore	6424	9814	Weekend

Chandigarh

Coimbatore

Indore

Jaipur

Kochi

Lucknow

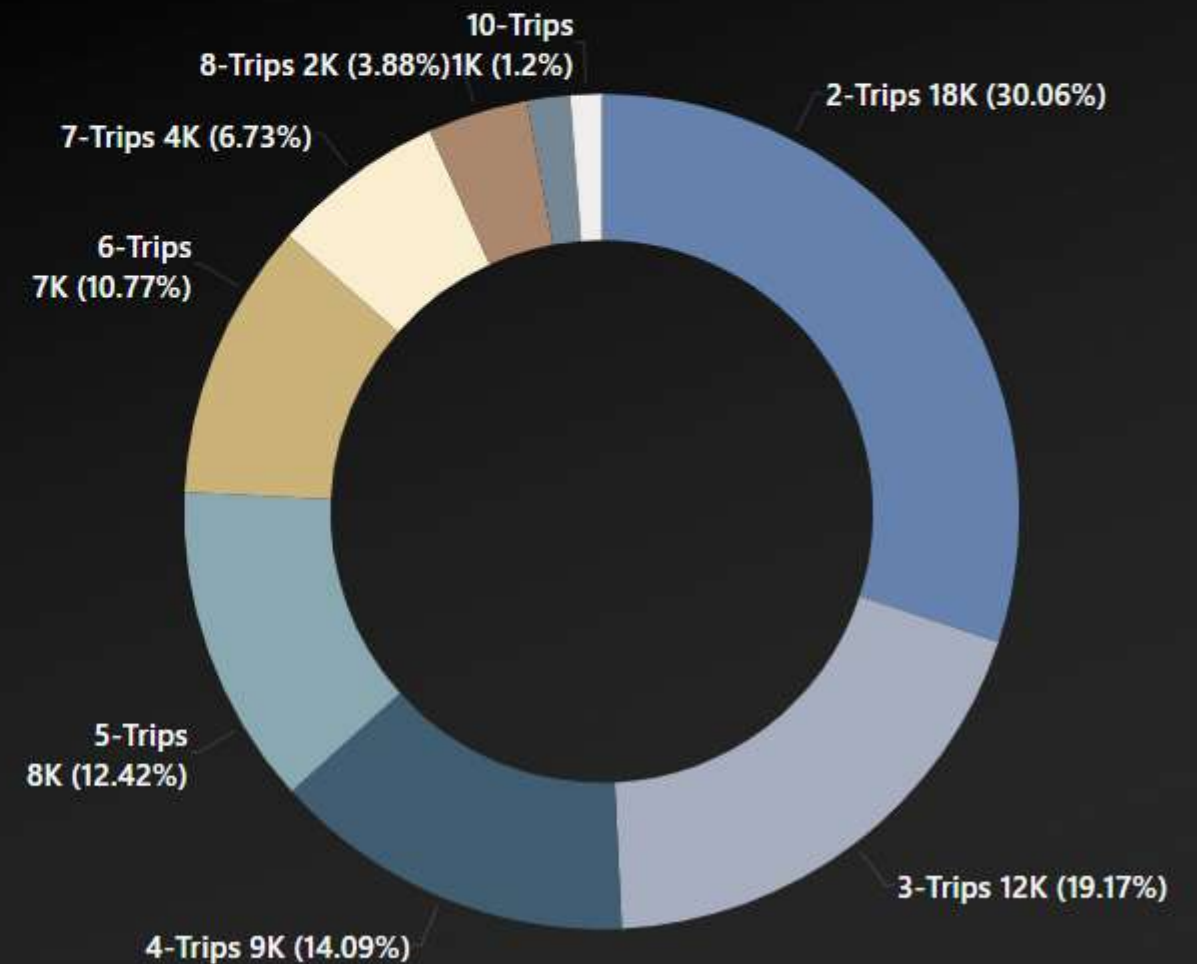
Mysore

Surat

Vadodara

Visakhapatnam

## Repeat Passenger Frequency By City



## Total Trips Vs Target

## Total New Passengers Vs Target

## Avg Passenger Rating Vs Target

City	Month	Total Trips	Target Trips	% Difference	Performance Status
Chandigarh	April	5566	6000	-7.23%	Target Missed
Chandigarh	February	7387	7000	5.53%	Target Exceeded
Chandigarh	January	6810	7000	-2.71%	Target Missed
Chandigarh	June	6029	6000	0.48%	Target Exceeded
Chandigarh	March	6569	7000	-6.16%	Target Missed
Chandigarh	May	6620	6000	10.33%	Target Exceeded





426K

Total Trips

429K

Total Target Trips

8M (km)

Distance Travelled

108M

Revenue

238K

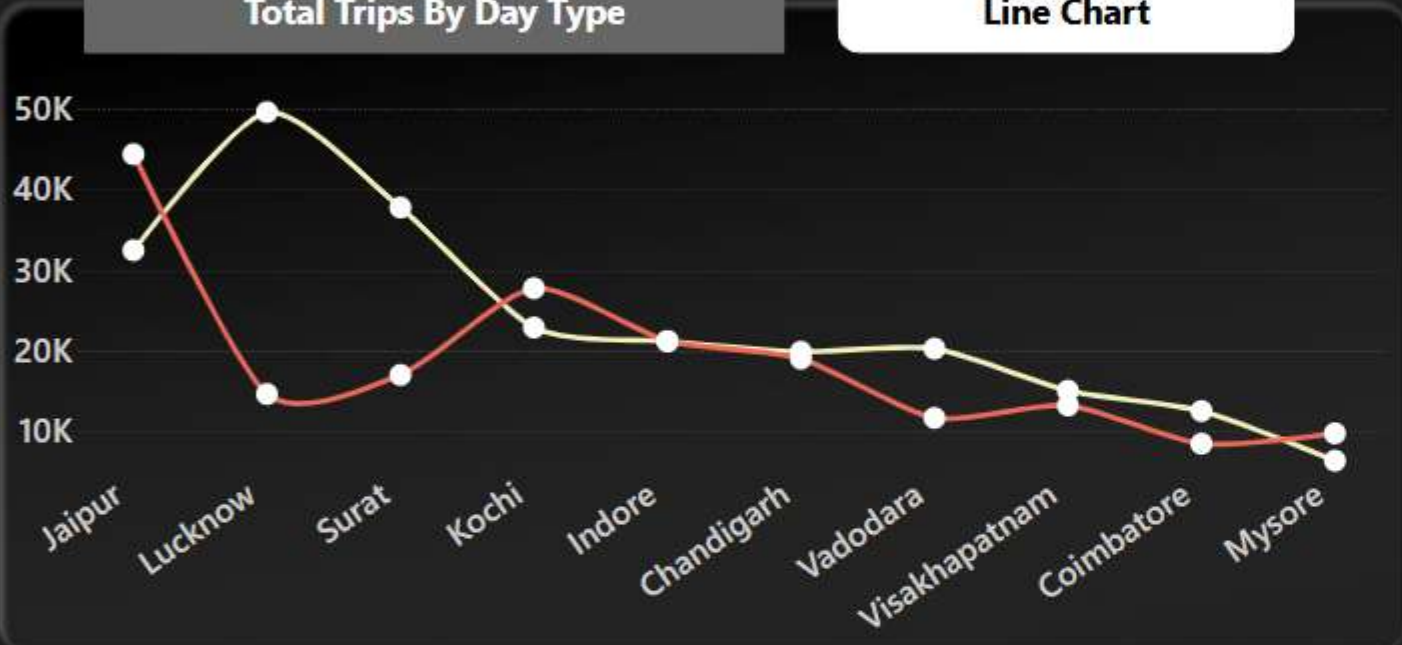
Weekday Trips

188K

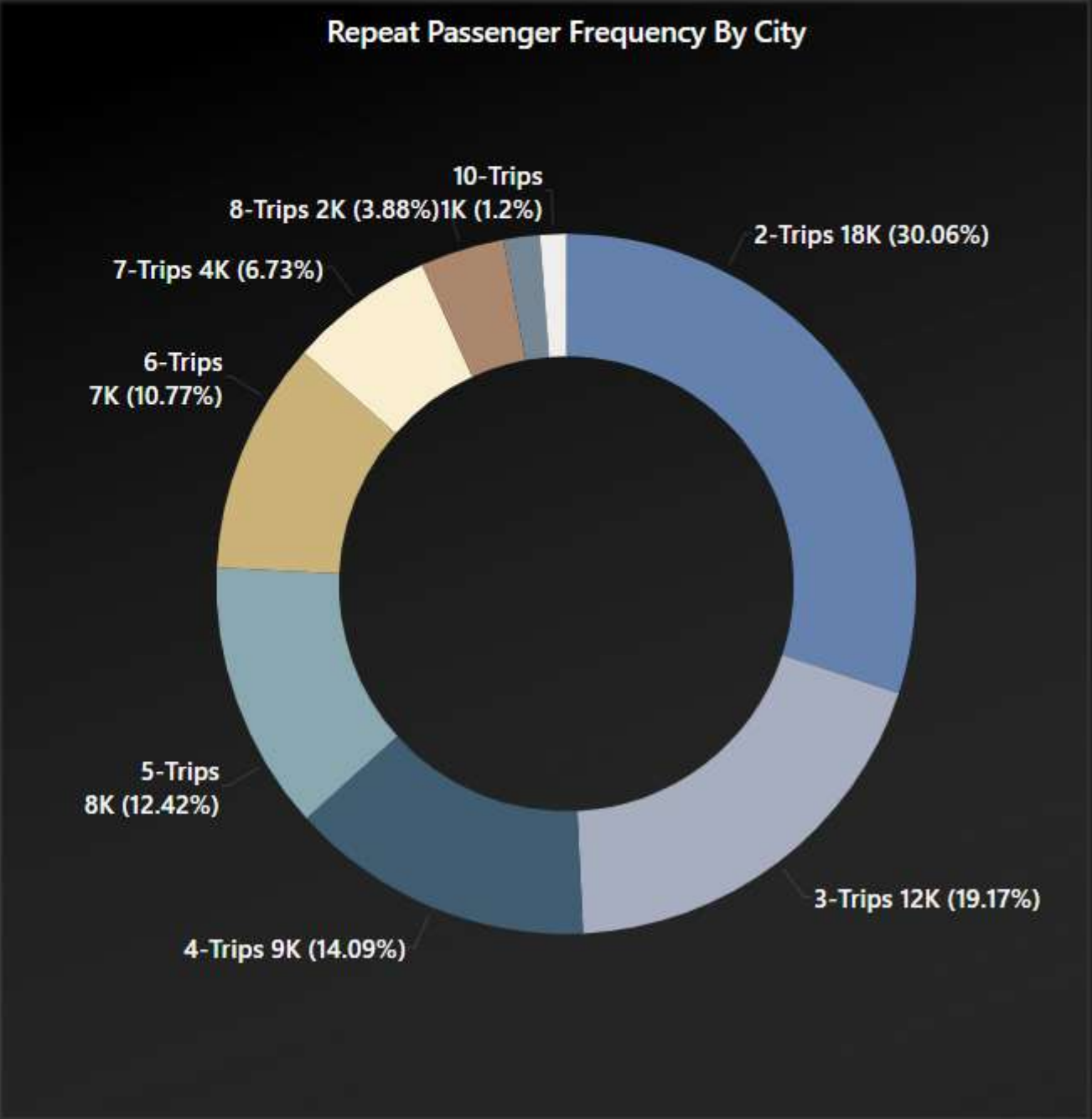
Weekend Trips

Total Trips By Day Type

Line Chart



- Chandigarh
- Coimbatore
- Indore
- Jaipur
- Kochi
- Lucknow
- Mysore
- Surat
- Vadodara
- Visakhapatnam



Total Trips Vs Target

Total New Passengers Vs Target

Avg Passenger Rating Vs Target

City	Month	Total Trips	Target Trips	% Difference	Performance Status
Chandigarh	April	5566	6000	-7.23%	Target Missed
Chandigarh	February	7387	7000	5.53%	Target Exceeded
Chandigarh	January	6810	7000	-2.71%	Target Missed
Chandigarh	June	6029	6000	0.48%	Target Exceeded
Chandigarh	March	6569	7000	-6.16%	Target Missed
Chandigarh	May	6620	6000	10.33%	Target Exceeded



**426K**

Total Trips

**429K**

Total Target Trips

**8M (km)**

Distance Travelled

**108M**

Revenue

**238K**

Weekday Trips

**188K**

Weekend Trips



## Total Trips By Day Type

## Line Chart

City	Weekday Trips	Weekend Trips	Week Demand
Chandigarh	19914	19067	Weekday
Coimbatore	12576	8528	Weekday
Indore	21198	21258	Weekend
Jaipur	32491	44397	Weekend
Kochi	22915	27787	Weekend
Lucknow	49617	14682	Weekday
Mysore	6424	9814	Weekend

Chandigarh

Coimbatore

Indore

Jaipur

Kochi

Lucknow

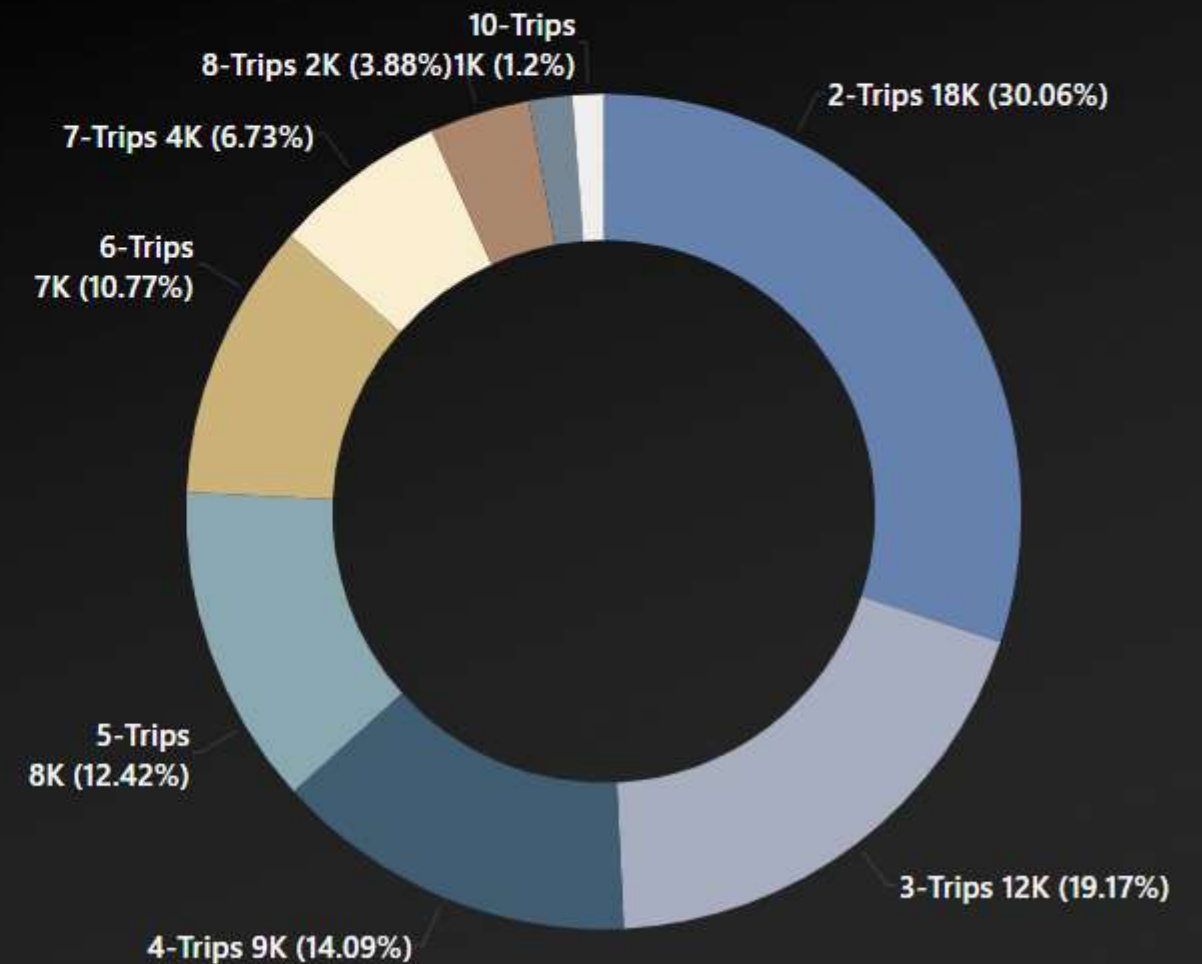
Mysore

Surat

Vadodara

Visakhapatnam

## Repeat Passenger Frequency By City



## Total Trips Vs Target

## Total New Passengers Vs Target

## Avg Passenger Rating Vs Target

City	Month	New Passengers	Target New Passengers	% Difference	Performance Status
Chandigarh	April	2496	3000	-16.80%	Target Missed
Chandigarh	February	4104	4000	2.60%	Target Exceeded
Chandigarh	January	3920	4000	-2.00%	Target Missed
Chandigarh	June	2430	3000	-19.00%	Target Missed
Chandigarh	March	3228	4000	-19.30%	Target Missed
Chandigarh	May	2730	3000	-9.00%	Target Missed





426K

Total Trips

429K

Total Target Trips

8M (km)

Distance Travelled

108M

Revenue

238K

Weekday Trips

188K

Weekend Trips

Total Trips By Day Type

Line Chart

City	Weekday Trips	Weekend Trips	Week Demand
Chandigarh	19914	19067	Weekday
Coimbatore	12576	8528	Weekday
Indore	21198	21258	Weekend
Jaipur	32491	44397	Weekend
Kochi	22915	27787	Weekend
Lucknow	49617	14682	Weekday
Mysore	6424	9814	Weekend

- Chandigarh
- Coimbatore
- Indore
- Jaipur
- Kochi
- Lucknow
- Mysore
- Surat
- Vadodara
- Visakhapatnam

Total Trips Vs Target

Total New Passengers Vs Target

Avg Passenger Rating Vs Target

City	Avg Pass. Rating	Target Avg Pass. Rating	% Difference	Performance Status
Chandigarh	7.98	8.00	-0.29%	Target Missed
Coimbatore	7.88	8.25	-5.02%	Target Missed
Indore	7.83	8.00	-2.15%	Target Missed
Jaipur	8.58	8.25	3.42%	Target Exceeded
Kochi	8.52	8.50	0.19%	Target Exceeded
Lucknow	6.49	7.25	-11.10%	Target Missed

