

PROJECT NAME

Medicare.com

Developer Detail's:

Developer Name: Rohit Kumar Jha.

Mail ID: rohitjha549@gmail.com

Project Start Date: 27 Nov 2022

Project End Date: 15 Dec 2022

Used Technologies:

- ❖ **Framework:** Spring Boot, Bootstrap, Hibernate.
- ❖ **For Frontend:** Angular
- ❖ **For Backend :** Java, JPQL, SQL, Servlet,
- ❖ **Database :** MySql Workbench.
- ❖ **Testing Tool :** postman & Junit Testing.
- ❖ **IDE:** Angular

Task for This Project:

1. Admin can manage the website
2. Administrator login is required for login
3. Manage the product's in store
4. Categorize the Product's
5. Admin can List the all Sign Up User's
6. Admin can Search all sign up User's
7. Admin can see Report Filtered by
purchase Date.

Completed Task:

- ❖ Admin can manage the website[Done]
- ❖ Administrator login is required forlogin[Done]
- ❖ Manage the product's in store[Done]
- ❖ Categorize the Product's[Done]
- ❖ Admin can List the all Sign Up User's[Done]
- ❖ Admin can Search all sign up User's[Done]
- ❖ Admin can see Report Filtered bypurchase Date.[Done]

Introduction:

This is my Simplilearn Phase-4 Project, this project mainly focus on Online Shoes Shopping. In this project we have 25 Module's.

This project help's for Shoes Shop owner to Sell their products online and Customer can buy this product's online with full security.

For purchase this product User must be Sign-Up and then login with same credentials', after this User can able to buy any product from this web site which is present in this website.

User also can see his Order list, Can add into the cart, etc. then user can logout

User Module's Start:

Module No -- 1].

This is first page of website this page can access anyone who comes on website.


[Medicare](#) [Home](#) [Doctor](#) [Medicine](#) [Lab Test](#) [Cart](#) [Sign Up](#) [Login](#)

Welcome To Medicare


100% Genuine Medicine From Medicare All medicines/healthcare products sold on Medicare Pharmacy are procured from our sister company - Medicare Pharmacy, with a reputation of selling only 100% genuine products. The products sold through Medicare Pharmacy are inspected thoroughly to ensure only genuine products make the cut. We believe that when it comes to medicines, quality and authenticity should never be compromised.

[Medicare Product](#) | [Ayurveda](#) | [Baby Care](#) | [Covid Essentials](#) | [Health Device](#) | [Health Condition](#) | [Health & Nutrition](#) | [Personal Care](#) | [Pregnant](#) | [Women Care](#)

Shop By Category



Paracetamol
Price ₹49.00
[Buy](#) [Cart](#)



Hydrocodone
Price ₹499.00
[Buy](#) [Cart](#)




Metformin
Price ₹399.00
[Buy](#) [Cart](#)



Losartan
Price ₹299.00
[Buy](#) [Cart](#)





Antibiotics
Price ₹199.00
[Buy](#) [Cart](#)



YOUR HEALTH IS OUR CONCERN

WWW.MEDICARE.COM







Chief executive officer
www.medicare.in



List of medicine



Antibiotics
ANTIBIOTICS
Price: ₹999.00

Buy

Add to cart



Albuterol
ANTIBIOTICS
Price: ₹1,000.00

Buy

Add to cart



Antihistamines
ALLERGIE
Price: ₹499.00

Buy

Add to cart



Wide (rest of width)

Narrow (200px)

Wide (rest of width)

Narrow (200px)

--MEDICARE--

Medicare e-commerce sites let users buy medical supplies, equipment and prescription drugs from home. But caution is required to ensure product safety and legitimacy, and consulting a healthcare professional beforehand is advisable.

COMPANY

[About Us](#)
[In The Media](#)
[Contact Us](#)
[Customer Speak](#)

WORK WITH US

[Become An Distributer](#)
[Blog as guest](#)
[Become an Affiliate](#)

DISCOVER

[Knowledge Bank](#)
[Medicare Community](#)
[RSS Feed](#)

FOR BUSINESSES

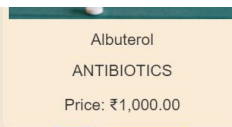
[Corporate Medicine](#)
[Authorised Partner](#)



Antibiotics
ANTIBIOTICS
Price: ₹999.00

Buy

Add to cart



Albuterol
ANTIBIOTICS
Price: ₹1,000.00

Buy

Add to cart



Antihistamines
ALLERGIE
Price: ₹499.00

Buy

Add to cart



Wide (rest of width)

Narrow (200px)

Wide (rest of width)

Narrow (200px)

--MEDICARE--

Medicare e-commerce sites let users buy medical supplies, equipment and prescription drugs from home. But caution is required to ensure product safety and legitimacy, and consulting a healthcare professional beforehand is advisable.

COMPANY

[About Us](#)
[In The Media](#)
[Contact Us](#)
[Customer Speak](#)

WORK WITH US

[Become An Distributer](#)
[Blog as guest](#)
[Become an Affiliate](#)

DISCOVER

[Knowledge Bank](#)
[Medicare Community](#)
[RSS Feed](#)

FOR BUSINESSES

[Corporate Medicine](#)
[Authorised Partner](#)

Register for free [Sign up!](#)

[f](#) [t](#) [G](#) [@](#) [in](#) [v](#)

© 2020 Copyright: [MDBootstrap.com](#)

Module No -- 2].

When any new user comes on this we site he/she need's to register our self on this portal like user comes on home page first then click on “User” then he/she goes on next page.

[Medicare](#) [Home](#) [Doctor](#) [Medicine](#) [Lab Test](#) [Cart](#) [Sign Up](#) [Login](#)

Medicare Login In

Email

Enter Email

Password

Enter Password

[Admin Login](#)

[Login In](#)

[Reset](#)

--MEDICARE--

Medicare e-commerce sites let users buy medical supplies, equipment and prescription drugs from home. But caution is required to ensure product safety and legitimacy, and consulting a healthcare professional beforehand is advisable.

COMPANY

[About Us](#)
[In The Media](#)
[Contact Us](#)
[Customer Speak](#)

WORK WITH US

[Become An Distibuter](#)
[Blog as guest](#)
[Become an Affiliate](#)

DISCOVER

[Knowledge Bank](#)
[Medicare Community](#)
[RSS Feed](#)

FOR BUSINESSES

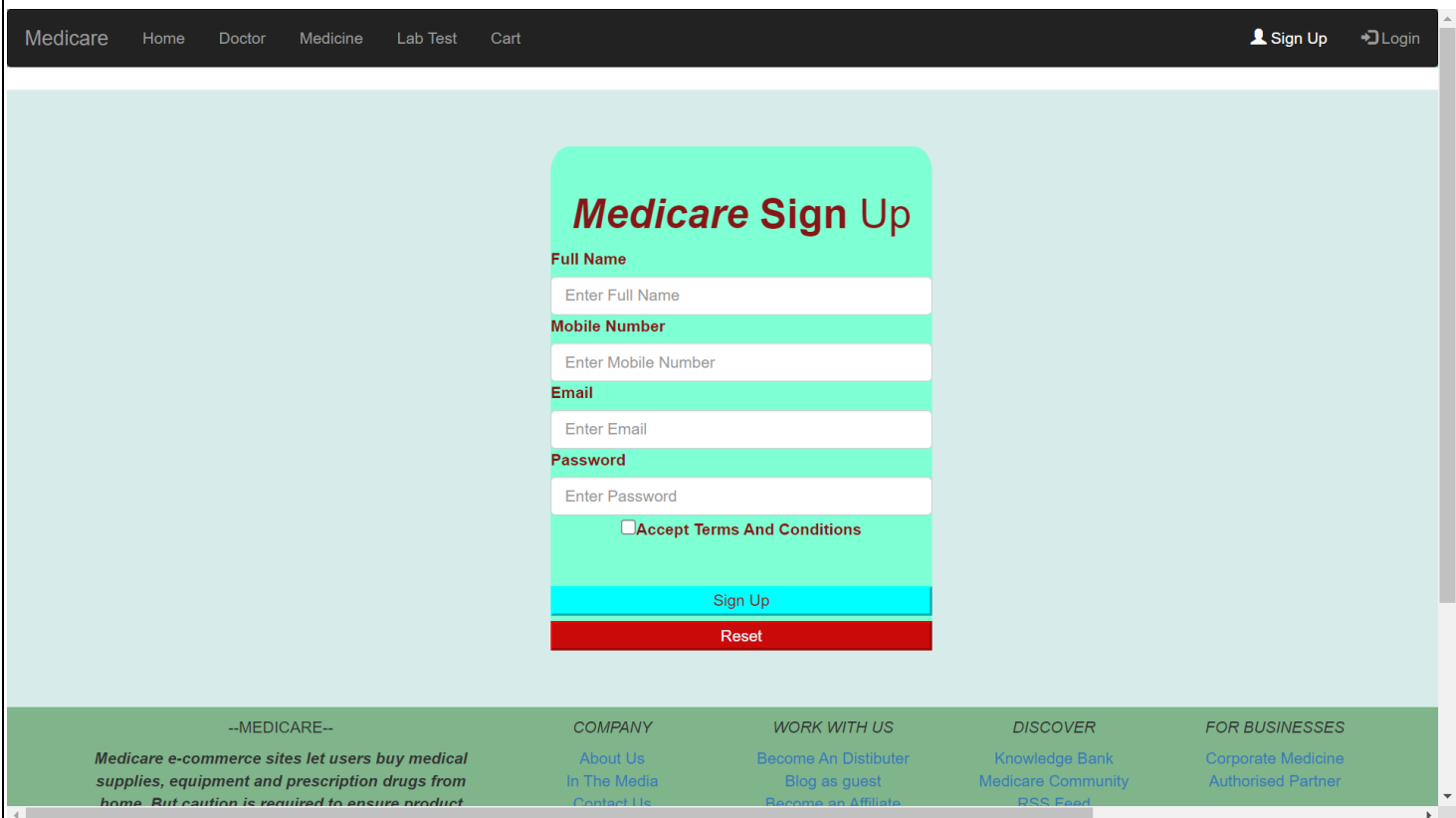
[Corporate Medicine](#)
[Authorised Partner](#)

Register for free

[Sign up!](#)

Module No – 2.1]

In this module “USER” must be register for further process like Purchase Product, etc. User click on “**REGISTER**” then next page will open.



The screenshot displays the Medicare Sign Up form within a web application. The form is centered on a light blue background. It features a dark grey navigation bar at the top with links for Medicare, Home, Doctor, Medicine, Lab Test, and Cart. On the right side of the navigation bar are links for Sign Up and Login. The form itself is titled "Medicare Sign Up" in a bold, dark red font. Below the title, there are four input fields: Full Name, Mobile Number, Email, and Password, each with a placeholder text. A checkbox labeled "Accept Terms And Conditions" is positioned below the Password field. At the bottom of the form are two buttons: a blue "Sign Up" button and a red "Reset" button. The footer of the page is a green bar with five columns of text: "--MEDICARE--", "COMPANY", "WORK WITH US", "DISCOVER", and "FOR BUSINESSES". Each column contains several links related to its category.

Medicare Home Doctor Medicine Lab Test Cart Sign Up Login

Medicare Sign Up

Full Name
Enter Full Name

Mobile Number
Enter Mobile Number

Email
Enter Email

Password
Enter Password

☐ Accept Terms And Conditions

Sign Up

Reset

--MEDICARE--
Medicare e-commerce sites let users buy medical supplies, equipment and prescription drugs from home. But caution is required to ensure product

COMPANY
About Us
In The Media
Contact Us

WORK WITH US
Become An Distributer
Blog as guest
Become an Affiliate

DISCOVER
Knowledge Bank
Medicare Community
RSS Feed

FOR BUSINESSES
Corporate Medicine
Authorised Partner

Module No – 2.2]

In this page User provide basic detail's for Registration, after filling this detail's Click on **“Register”** then Automatically User Login Credential's will be created, But Remember First Name and Conform Password(user can forgot password using phone number).

[Medicare](#) [Home](#) [Doctor](#) [Medicine](#) [Lab Test](#)

localhost:4200 says
Login SucessFully

[Sign Up](#) [Login](#)

OK

Medicare Login In

Email

test1@gmail.com

Password

...

Admin Login

Login In

Reset

--MEDICARE--
Medicare e-commerce sites let users buy medical supplies, equipment and prescription drugs from home. But caution is required to ensure product safety and legitimacy, and consulting a healthcare professional beforehand is advisable.

COMPANY
[About Us](#)
[In The Media](#)
[Contact Us](#)
[Customer Speak](#)

WORK WITH US
[Become An Distibuter](#)
[Blog as guest](#)
[Become an Affiliate](#)

DISCOVER
[Knowledge Bank](#)
[Medicare Community](#)
[RSS Feed](#)

FOR BUSINESSES
[Corporate Medicine](#)
[Authorised Partner](#)

Register for free [Sign up!](#)

Module No – 2.3]

After user successfully registration user automatically Redirect to login page [2.1]. after this user click on “**login**” and go next page.

[Medicare](#) [Home](#) [Doctor](#) [Medicine](#) [Lab Test](#) [Cart](#) [Sign Up](#) [Login](#)

Medicare Login In

Email

Password

[Admin Login](#)

[Login In](#)

[Reset](#)

--MEDICARE--

Medicare e-commerce sites let users buy medical supplies, equipment and prescription drugs from home. But caution is required to ensure product safety and legitimacy, and consulting a healthcare professional beforehand is advisable.

COMPANY

[About Us](#)

[In The Media](#)

[Contact Us](#)

[Customer Speak](#)

WORK WITH US

[Become An Distributer](#)

[Blog as guest](#)

[Become an Affiliate](#)

DISCOVER

[Knowledge Bank](#)

[Medicare Community](#)

[RSS Feed](#)

FOR BUSINESSES

[Corporate Medicine](#)

[Authorised Partner](#)

Register for free

Sign up!

Module No – 2.5]

What happen when user forgot his/her password? then user can forget password by using his/her Registered Phone Number by clicking on “Forgot Password”. After click on this following screen will open and put Phone Number and Get your Password Here like:

Medicare

Home

Doctor

Medicine

Lab Test

Cart

Sign Up

Login

Medicare Admin

Email

rohitjha549@gmail.com

Password

•••

Admin Login In

Reset

--MEDICARE--

Medicare e-commerce sites let users buy medical supplies, equipment and prescription drugs from home. But caution is required to ensure product safety and legitimacy, and consulting a healthcare professional beforehand is advisable.

COMPANY

About Us

In The Media

Contact Us

Customer Speak

WORK WITH US

Become An Distributer

Blog as guest

Become an Affiliate

DISCOVER

Knowledge Bank

Medicare Community

RSS Feed

FOR BUSINESSES

Corporate Medicine

Authorised Partner

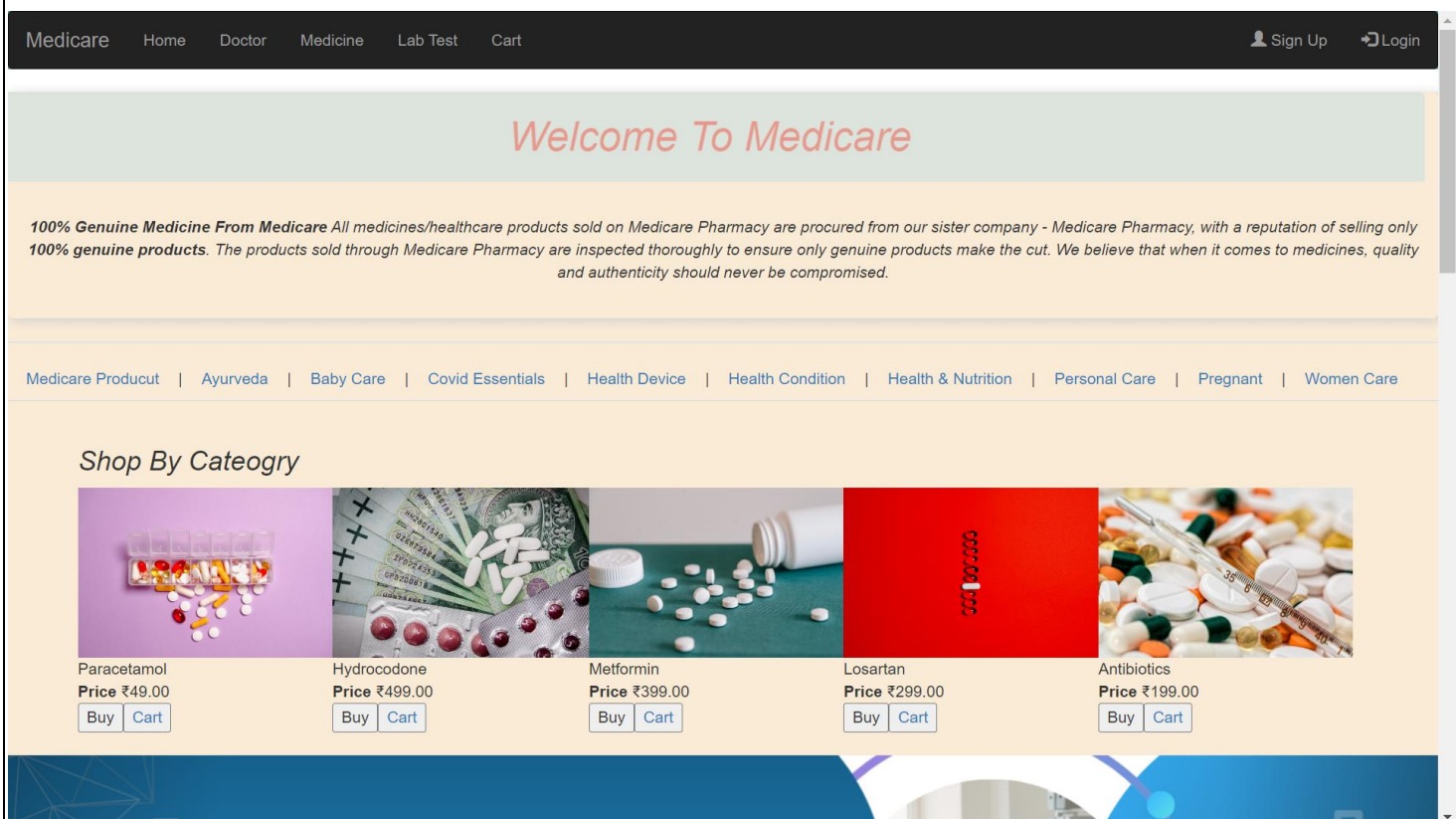
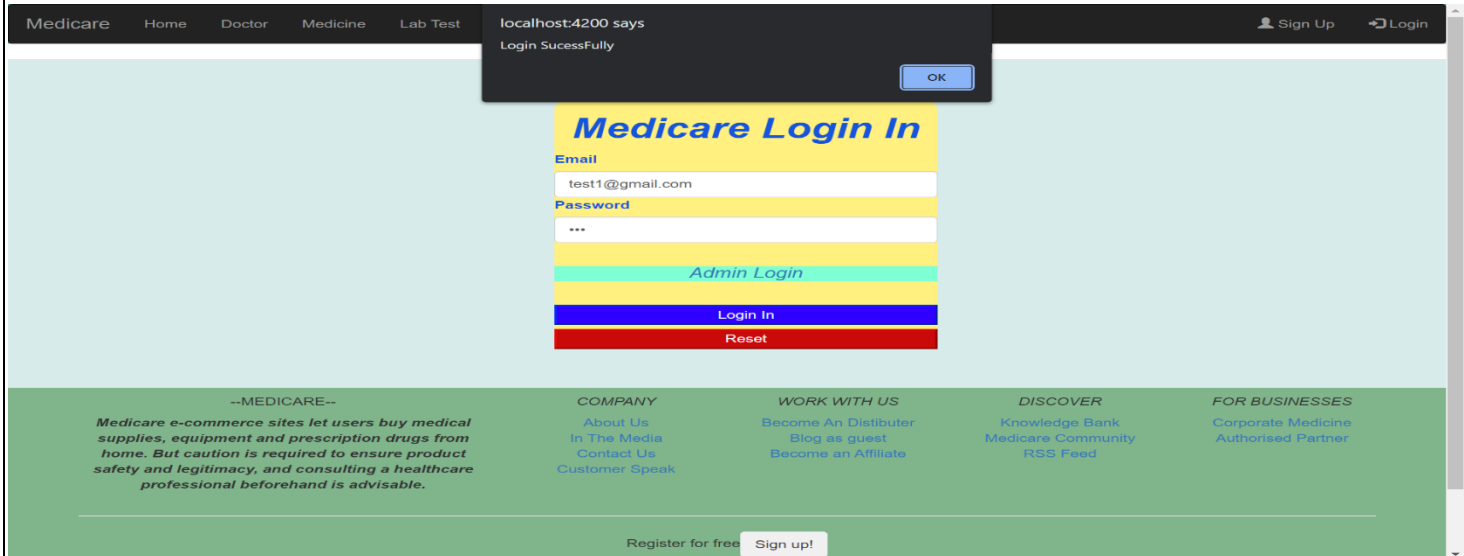
Register for free

Sign up!

f t G i in

Module No – 3]

After user get successfully entered into the his home page like following :



If user want's to buy or see the product's then user click on
“PRODUCT'S”

After click on this user got following page here user can buy
product's or add to cart the product's :

Medicare

Home

Doctor

Medicine





Lab Test

Cart

Sign Up

Login

Medicine

Medicine Name	Category	Price	Image	Action
Antibiotics	Antibiotics	₹999.00		<div>Buy</div> <div>Cart</div>
Albuterol	Antibiotics	₹1,000.00		<div>Buy</div> <div>Cart</div>
Antihistamines	Allergie	₹499.00		<div>Buy</div> <div>Cart</div>
Dolo	Painkiller	₹5,555.00		<div>Buy</div> <div>Cart</div>

--MEDICARE--

COMPANY





WORK WITH US

DISCOVER

FOR BUSINESSES

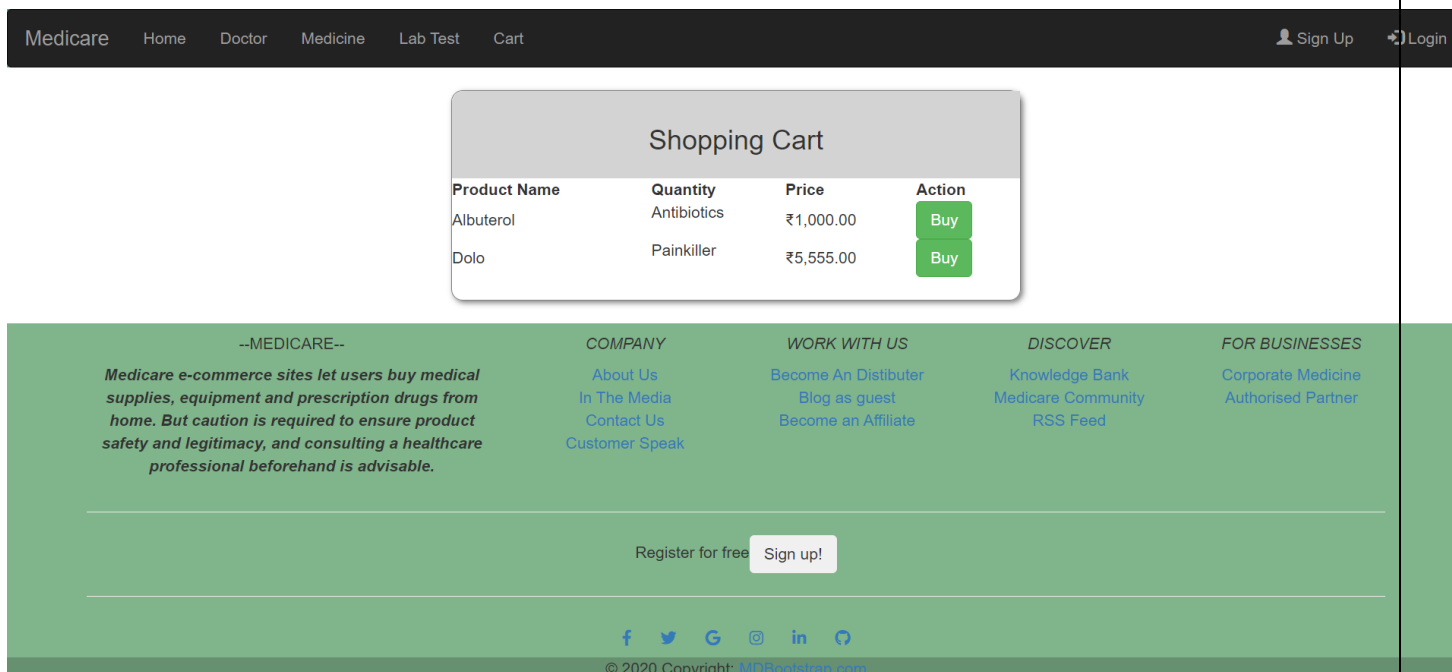
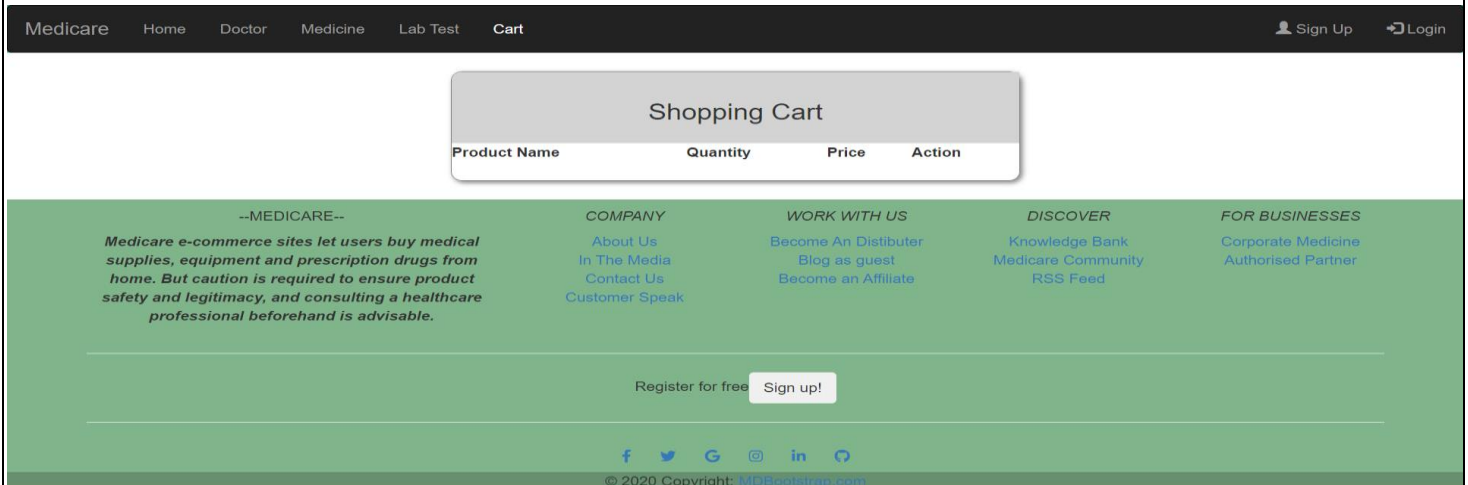
Module No – 4]

When user want's to check Available Item's then user can click on "Shopping 'S'" then user will redirect on Shopping's page :

Medicare	Home	Doctor	Medicine	Lab Test	Cart	Sign Up	Login
View Medicine List							
ProductID	Medicine Name	Category	Price	Image	Action		
402	Antibiotics	Antibiotics	₹999.00		Edit	Delete	
403	Albuterol	Antibiotics	₹1,000.00		Edit	Delete	
404	Antihistamines	Allergie	₹499.00		Edit	Delete	
405	Sariton	Pain	₹100.00		Edit	Delete	
--MEDICARE-- COMPANY WORK WITH US DISCOVER FOR BUSINESSES							

Module No – 5]

After user can check his “CART” also by click on cart :



Module No – 6]

User can See his Cart from this page by clicking on “CART” like following :

[Medicare](#) [Home](#) [Doctor](#) [Medicine](#) [Lab Test](#) [Cart](#) [Sign Up](#) [Login](#)

Shopping Cart

Product Name	Quantity	Price	Action
Albuterol	Antibiotics	₹1,000.00	Buy
Dolo	Painkiller	₹5,555.00	Buy

--MEDICARE--

Medicare e-commerce sites let users buy medical supplies, equipment and prescription drugs from home. But caution is required to ensure product safety and legitimacy, and consulting a healthcare professional beforehand is advisable.

COMPANY

[About Us](#)
[In The Media](#)
[Contact Us](#)
[Customer Speak](#)

WORK WITH US

[Become An Distributer](#)
[Blog as guest](#)
[Become an Affiliate](#)

DISCOVER

[Knowledge Bank](#)
[Medicare Community](#)
[RSS Feed](#)

FOR BUSINESSES

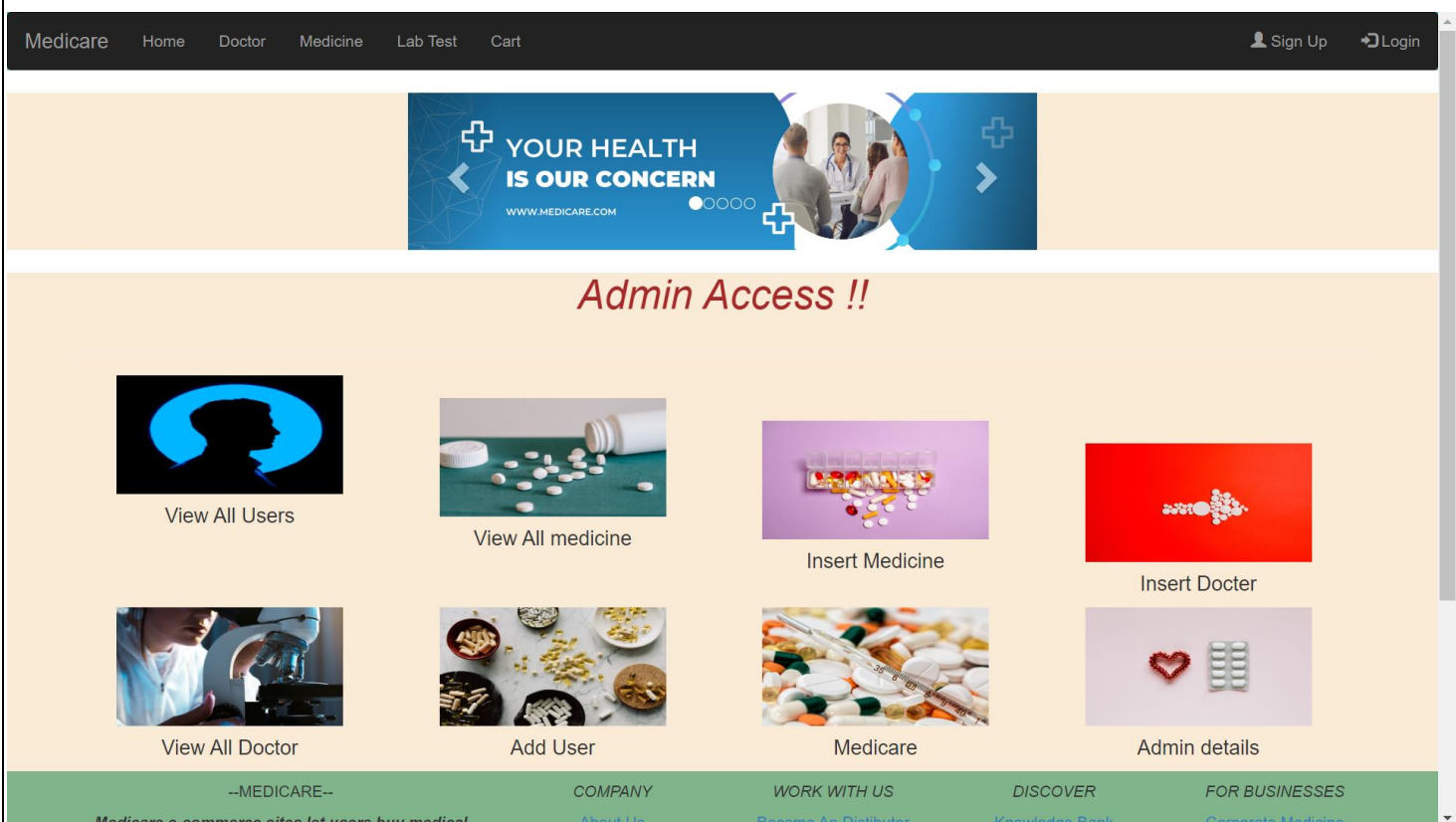
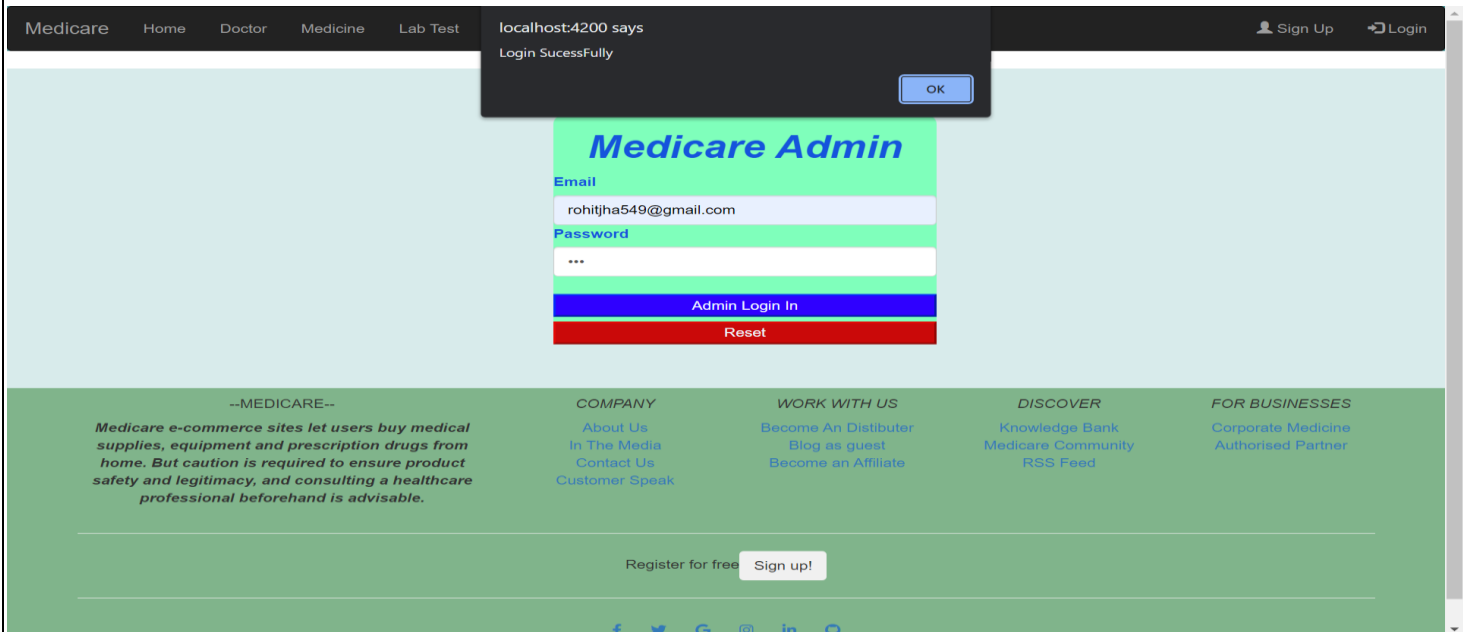
[Corporate Medicine](#)
[Authorised Partner](#)

[f](#) [t](#) [G](#) [@](#) [in](#) [v](#)

© 2020 Copyright: [MDDebtstrap.com](#)

Admin Module's: Module No – 1]

In admin module firstly admin need to apply for as Admin, In home Page Click on “Admin” then next screen will be Visible



Module No – 2]

In this second module User Click on “**Apply**” then second Screen will open then Put here Basic Detail’s for Make Admin.

The screenshot displays the Medicare Sign Up form within a web application. The top navigation bar is dark grey with links for Medicare, Home, Doctor, Medicine, Lab Test, and Cart. On the right side of the navigation bar are links for Sign Up and Login. The main content area has a light blue background. In the center, there is a white rounded rectangle containing the form. The form is titled "Medicare Sign Up" in a bold, dark red font. Below the title, there are four input fields: "Full Name", "Mobile Number", "Email", and "Password". Each field has a placeholder text: "Enter Full Name", "Enter Mobile Number", "Enter Email", and "Enter Password". Below the "Password" field, there is a checkbox labeled "Accept Terms And Conditions". At the bottom of the form, there are two buttons: a blue "Sign Up" button and a red "Reset" button. The footer of the page is a dark green bar with five columns of text. The first column is titled "--MEDICARE--" and contains the text "Medicare e-commerce sites let users buy medical supplies, equipment and prescription drugs from home. But caution is required to ensure product". The second column is titled "COMPANY" and contains links for "About Us", "In The Media", and "Contact Us". The third column is titled "WORK WITH US" and contains links for "Become An Distributer", "Blog as guest", and "Become an Affiliate". The fourth column is titled "DISCOVER" and contains links for "Knowledge Bank", "Medicare Community", and "RSS Feed". The fifth column is titled "FOR BUSINESSES" and contains links for "Corporate Medicine" and "Authorised Partner".

Medicare Home Doctor Medicine Lab Test Cart Sign Up Login

Medicare Sign Up

Full Name
Enter Full Name

Mobile Number
Enter Mobile Number

Email
Enter Email

Password
Enter Password

☐ Accept Terms And Conditions

Sign Up

Reset

--MEDICARE--
Medicare e-commerce sites let users buy medical supplies, equipment and prescription drugs from home. But caution is required to ensure product

COMPANY
About Us
In The Media
Contact Us

WORK WITH US
Become An Distributer
Blog as guest
Become an Affiliate

DISCOVER
Knowledge Bank
Medicare Community
RSS Feed

FOR BUSINESSES
Corporate Medicine
Authorised Partner

Module No – 2.1]

After user come's on this page User must provide this basic detail's and hit “Apply” then this Detail's goes in Database and Now User can Login as a Admin

Module No – 2.1]

After user Successfully Register they Got following message

Admin Inserted Sucessfully

Module No – 3]

After User Successfully registered then he will make Admin and Can Login as Admin, After registration User will automatically Redirect on Admin Login Page and Can Access Admin Page using his/her Login credentials’.


After admin gives his/her credentials’ then they will automatically redirect on Another page

The screenshot displays the Medicare Admin login interface. At the top, a dark navigation bar contains links: Medicare, Home, Doctor, Medicine, Lab Test, and a user status area showing 'localhost:4200 says Login SucessFully' with an 'OK' button. On the right of the navigation bar are 'Sign Up' and 'Login' links. The main content area features a light blue background with a central login form titled 'Medicare Admin'. The form includes an 'Email' field with the value 'rohitjha549@gmail.com', a 'Password' field with masked characters '***', and two buttons: 'Admin Login In' (blue) and 'Reset' (red). Below the form is a green footer section with five columns of links: --MEDICARE-- (with a paragraph about e-commerce), COMPANY (About Us, In The Media, Contact Us, Customer Speak), WORK WITH US (Become An Distibuter, Blog as guest, Become an Affiliate), DISCOVER (Knowledge Bank, Medicare Community, RSS Feed), and FOR BUSINESSES (Corporate Medicine, Authorised Partner). At the bottom of the footer is a 'Register for free' link and a 'Sign up!' button, followed by social media icons for Facebook, Twitter, Google+, Instagram, LinkedIn, and YouTube.


After admin Successfully Login he/she will get this Message other wise they got Error Message, if Credential’s put Wrong

Module No – 4]


In this module Admin must add his/her shop product's for displaying to his/her user's. after click on “**ADD PRODUCT**” admin will redirect on another screen like :




View All Users




View All medicine




Insert Medicine




Insert Doctor




View All Doctor



Add User



Medicare



Admin details

--MEDICARE--

Medicare e-commerce sites let users buy medical supplies, equipment and prescription drugs from home. But caution is required to ensure product safety and legitimacy, and consulting a healthcare professional beforehand is advisable.

COMPANY

[About Us](#)

[In The Media](#)

[Contact Us](#)

[Customer Speak](#)

WORK WITH US

[Become An Distributer](#)

[Blog as guest](#)

[Become an Affiliate](#)

DISCOVER

[Knowledge Bank](#)

[Medicare Community](#)

[RSS Feed](#)

FOR BUSINESSES

[Corporate Medicine](#)

[Authorised Partner](#)

Register for free

Sign up!

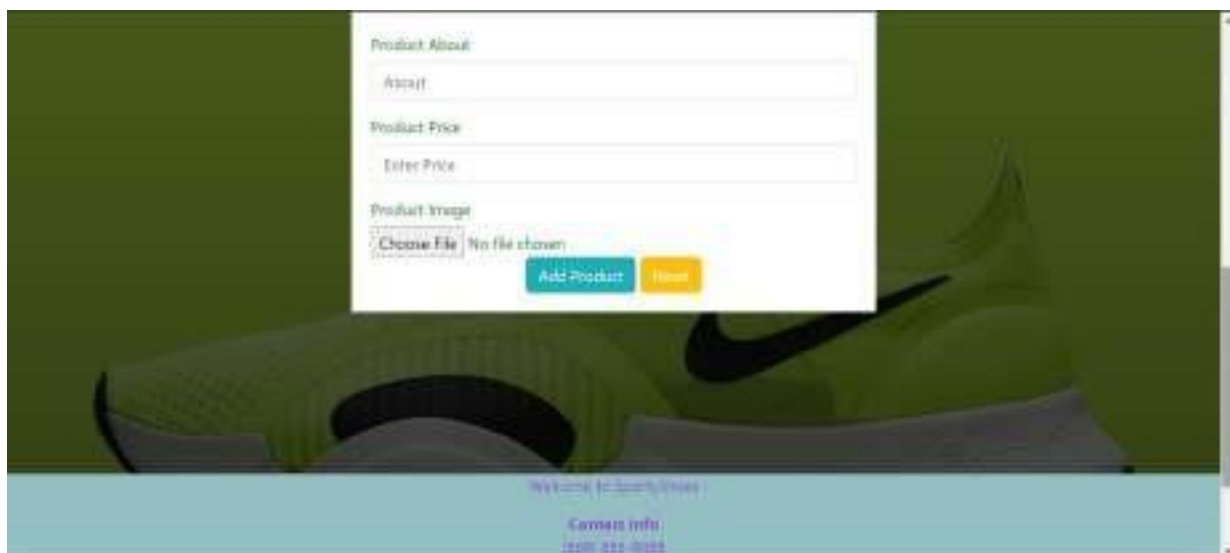
[f](#) [t](#) [G](#) [@](#) [in](#) [v](#)

© 2020 Copyright: MDBootstrap.com

After click on that button admin redirect on this screen, on this this screen admin must fill all detail's of product's and click on “ADD”.



The screenshot shows the admin interface for adding a product. The header bar is teal and contains links: 'E-Sporty-Shoes', 'Admin Login', 'Shopping', 'User Login', and 'Search'. The main content area has a dark green background. A white form titled '!!Insert Product !!' with a skull icon is centered. The form includes input fields for 'Product Code' (containing 'P118'), 'Product Name' (containing 'Berta Berta R-1'), and 'Product Brand' (containing 'LSDA').



This screenshot shows the lower portion of the '!!Insert Product !!' form. It includes the 'Product About' section with an 'About' input field, the 'Product Price' section with an 'Enter Price' input field (containing '99457'), and the 'Product Image' section with a 'Choose File' button and the text 'No file chosen'. At the bottom of the form are two buttons: 'Add Product' (teal) and 'Cancel' (yellow). The background features a large image of a green and black sneaker.

After admin add some product, then this product will shown on following user page:



The screenshot shows the user interface's product listing page. It features the same '!!Insert Product !!' form as the previous images, but with the following data entered: 'Product Code' is 'P118', 'Product Name' is 'Berta Berta R-1', 'Product Brand' is 'LSDA', 'Product About' is 'R1 Type: Regular Shoe', and 'Product Price' is '99457'.



This is another screenshot of the user interface's product listing page, showing the same product listing form with the same data as the previous screenshot: 'Product Code' is 'P118', 'Product Name' is 'Berta Berta R-1', 'Product Brand' is 'LSDA', 'Product About' is 'R1 Type: Regular Shoe', and 'Product Price' is '99457'.

Module No – 5]

After admin Login successfully Admin will redirect to another Page which is Only Accessible for Authenticated Admin.

If admin want to see how many users are sign up in his/her website, then he click on “**USER LIST**”

Medicare

Home

Doctor





Medicine

Lab Test

localhost:4200 says
Medicine Deleted
OK

Sign Up

Login

ProductID	Medicine Name	Category	Price	Image	Action
402	Antibiotics	Antibiotics	₹999.00		<div>EditDelete</div>
403	Albuterol	Antibiotics	₹1,000.00		<div>EditDelete</div>
404	Antihistamines	Allergie	₹499.00		<div>EditDelete</div>
405	Sariton	Pain	₹100.00		<div>EditDelete</div>

--MEDICARE--

COMPANY

WORK WITH US

DISCOVER

FOR BUSINESSES

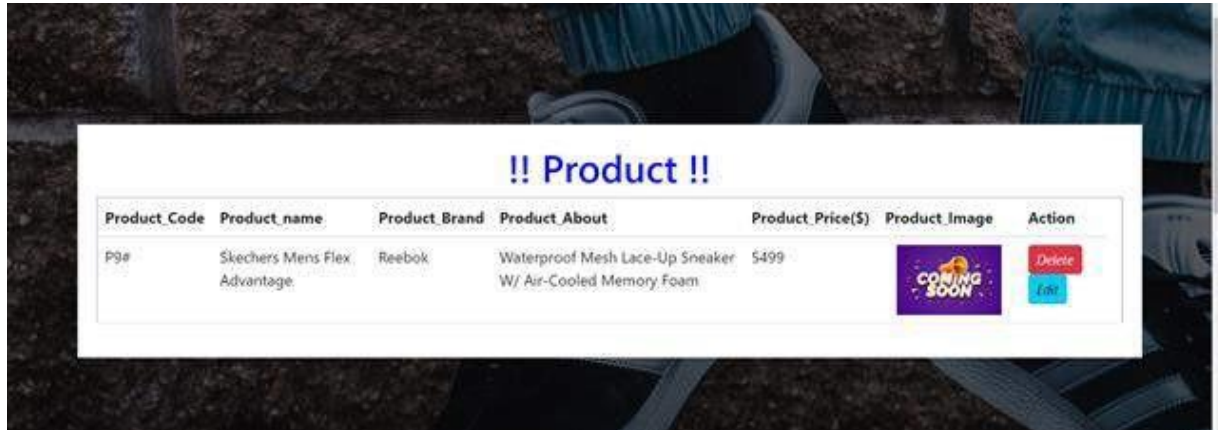
When admin Click On this option he/she will get user List's
Page like:


Module No – 6]

When admin want's search any particular name user then he/she click on "Search Product" then they redirect on Anotherpage like :

After click on that option Admin redirect on following page :

When admin Insert Product Name for search and hit Enter or “Search” Admin will get Following Result Screen :



Product Code	Product name	Product Brand	Product About	Product Price(\$)	Product Image	Action
P9#	Skechers Mens Flex Advantage	Reebok	Waterproof Mesh Lace-Up Sneaker W/ Air-Cooled Memory Foam	5499		Delete Edit