

Credit Card Weekly Dashboard

Qtr 4

Qtr 3

Qtr 2

Qtr 1

Week\_Start\_Date

All

55M

Total Revenue

7.84M

Total Interest

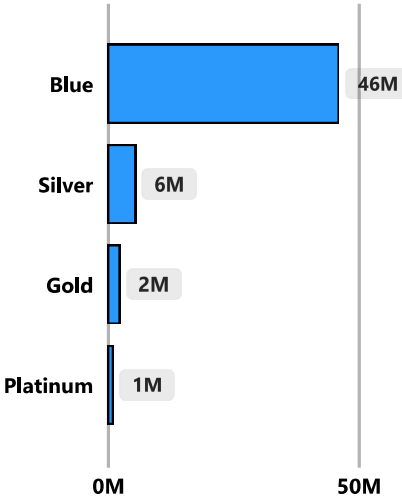
45M

Sum of Total...

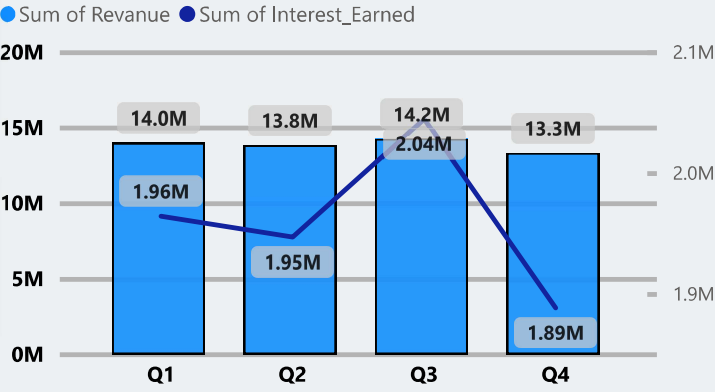
656K

Total\_Trans\_Vol

Sum of Revanue by Card\_Category



Sum of Revanue and Sum of Interest\_Earned by Qtr



Bills

14M

Entertainment

10M

Fuel

9M

Food

8M

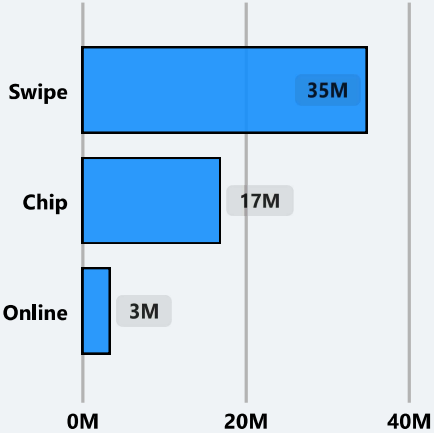
Grocery

9M

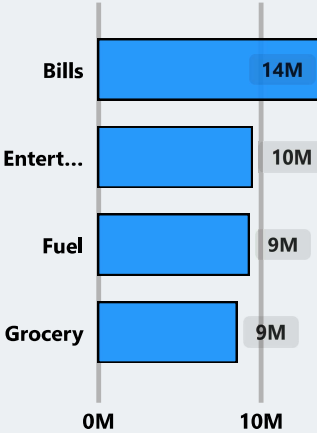
Travel

6M

Sum of Revanue by Use Chip



Sum of Revanue by Exp Type



Week_n	pre_week_re	current_we	wow_revan
um2	vanue	ek_revanue	ue
52	1070439	933134	-12.8%
51	1026549	1070439	4.3%
50	980152	1026549	4.7%
49	1008777	980152	-2.8%
48	1047120	1008777	-3.7%
47	1078915	1047120	-2.9%
46	1094927	1078915	-1.5%
45	1063063	1094927	3.0%
44	934631	1063063	13.7%