

# Credit Card Transaction Report

Average of client\_num by qtr

Q4

Q3

Q2

Q1

week\_start\_date

All

Revenue

57M

Trans\_Amount

46M

Trans\_Count

667K

Interest\_Earn

8M

Gold

Silver

Blue

Platin...

Low

Med

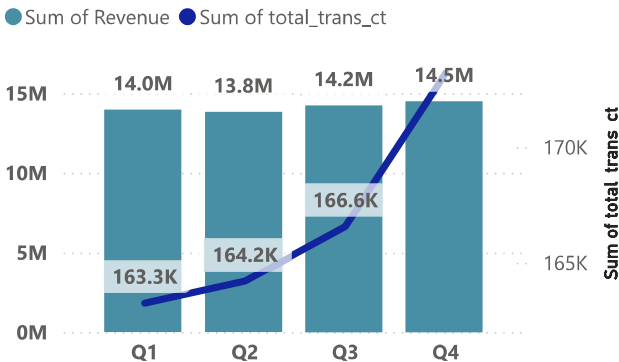
High

F

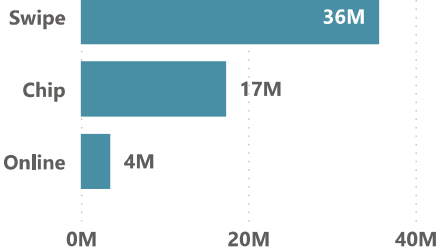
M

| card_category | Sum of Revenue | Sum of total_trans_amt | Sum of interest_earned |
|---------------|----------------|------------------------|------------------------|
| Blue          | 47188612       | 37840749               | 66,14,172.62           |
| Silver        | 5659109        | 4647596                | 8,21,922.98            |
| Gold          | 2533682        | 2091362                | 3,84,755.16            |
| Platinum      | 1135608        | 953314                 | 1,61,629.05            |
| Total         | 56517011       | 45533021               | 79,82,479.81           |

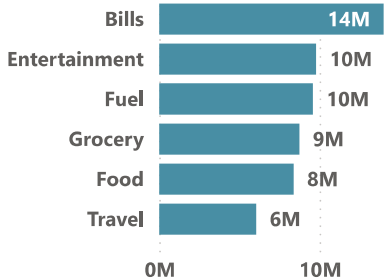
Sum of Revenue and Sum of total\_trans\_ct by qtr



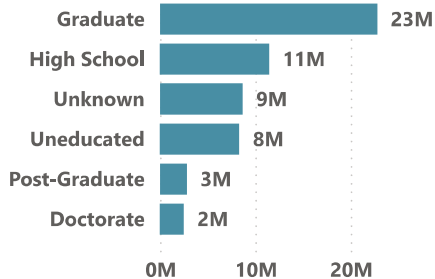
Revenue by use\_chip



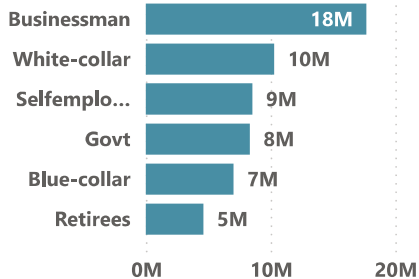
Revenue by exp\_type



Revenue by education



Revenue by customer\_job



Revenue by card\_category

