

TechnoEdge Employee Analysis Report

92%
Average Attendance

121
Total Day Absent

80
Sum of Experience ...

11
Total Department

372K
Total Salary

44
Total Employees

Employees Name

All

Country

All

2020

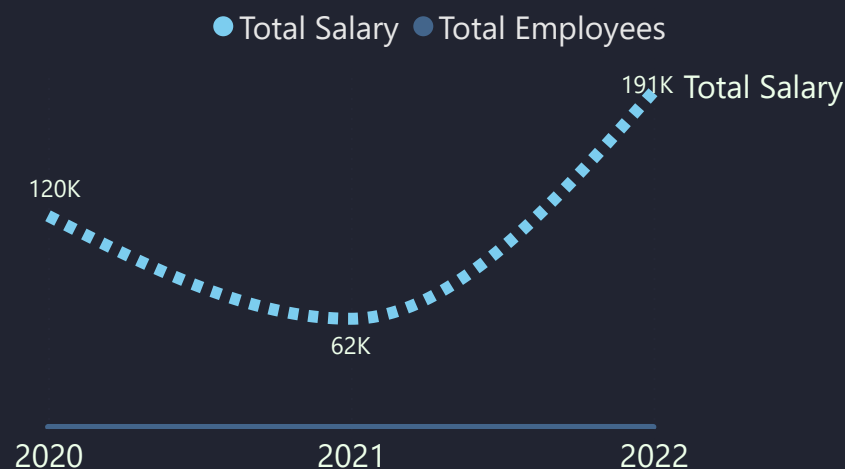
2022

2021

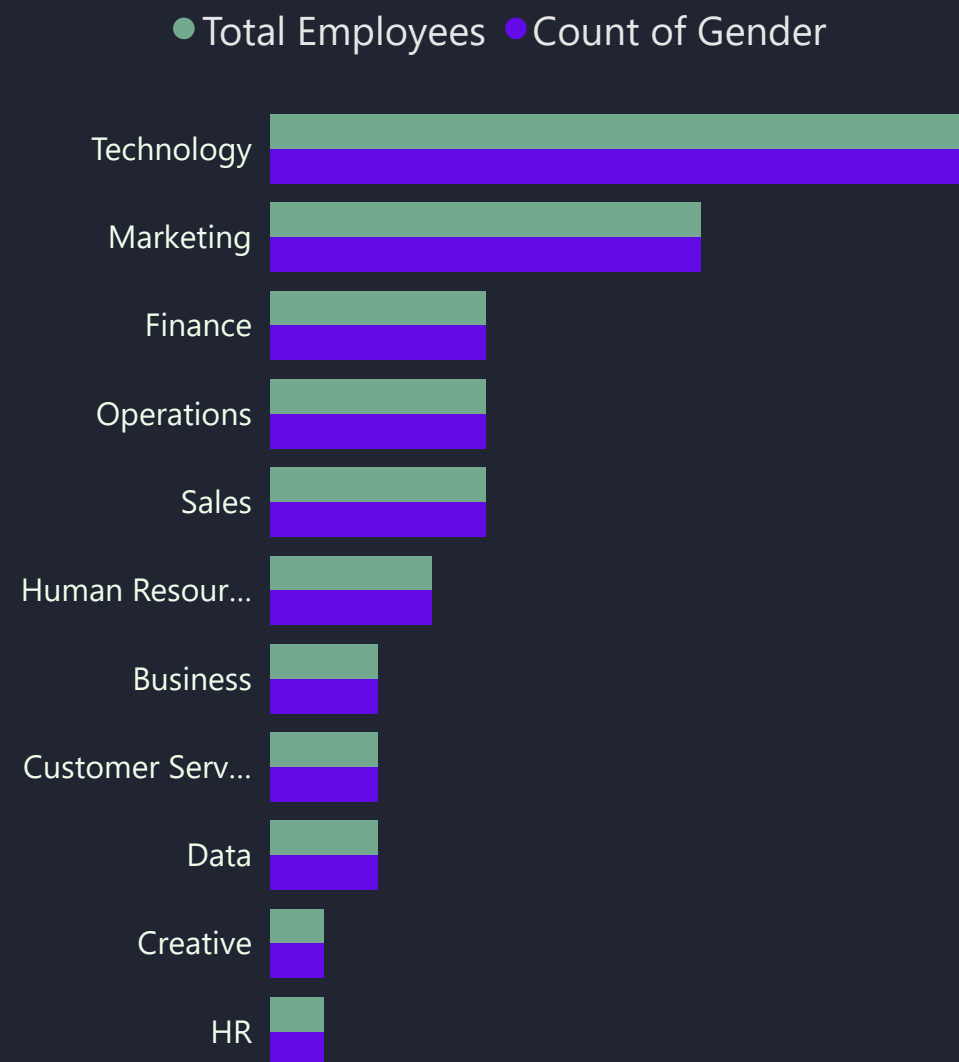
Total Attendance Male, Total Female,
Experience Years, Average Attendance, Total
Male and Total Female by Year of Join



Total Salary and Total Employees by
Year of Join



Total Employees, Count of Gender, Total Female and
Total Male by Department



Accountant First Position

Name	Department	Total Salary
Alexander Robinson	Business	8000
Elijah Martinez	Business	8000
David Johnson	Creative	7000
Evelyn Wilson	Customer Service	7500
Liam Wilson	Customer Service	6500
Abigail Johnson	Data	7500
Ava Robinson	Data	9500
Emily Davis	Finance	9000
Total		372000

TechnoEdge Employee Analysis Report

92%
Average Attendance

121
Total Day Absent

8.45K
Avg Salary

11
Total Department

372K
Total Salary

44
Total Employees

Employees Name

All



Country

All



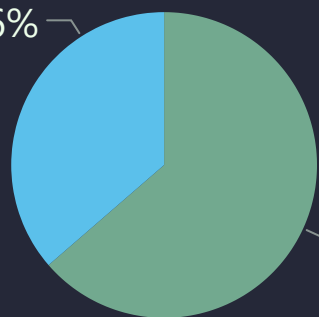
2020

2022

2021

Total Employees by Marital Status

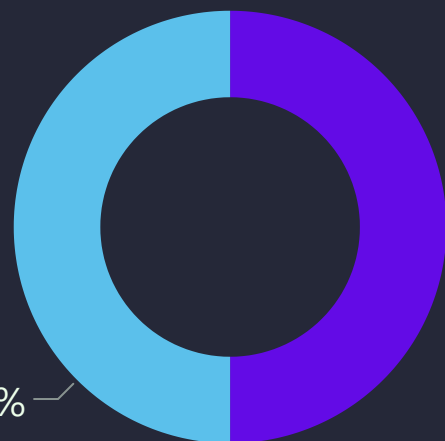
Married 36.36%



Single
63.64%

Total Percentage of Gender

Male 50%



Female
50%

Name	Education Qualifications	Position
Abigail Johnson	B.Sc in Mathematics	Data Analyst
Alexander Robinson	B.B.A in Business	Project Manager
Ava Robinson	M.Sc in Data Science	Data Scientist
Benjamin Davis	B.E in Computer Science	Project Manager
Benjamin Jackson	B.Sc in Computer Science	Web Developer
Benjamin Robinson	B.B.A in Human Resources	Human Resources Manager
Charlotte Johnson	B.B.A in Marketing	Marketing Executive
Charlotte Wilson	B.A in English	Content Writer
Daniel Robinson	B.E in Computer Science	Web Developer

Total Employees by Nationality

