

Investor Insights Report

Sample Size

72

Median Portfolio Size

30K

Average Portfolio Return (P.A)

10%

Education

Bachelor's Degree

Doctorate

High School

Master's Degree

Median Age

22

Income Investment %

15%

Average Holding Period (Yrs.)

2

Risk Appetite

Aggressive

Conservative

Moderate

Speculative

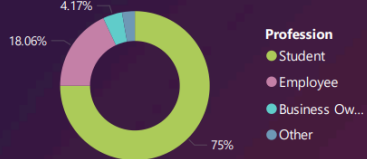
Finance Literacy

3

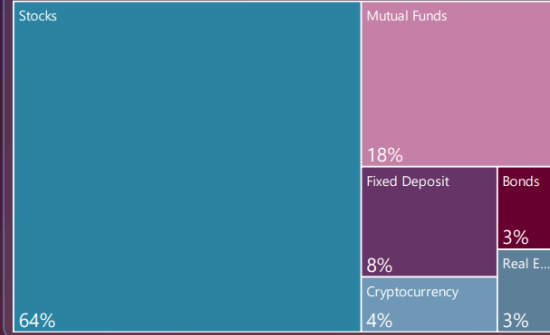
Risk Appetite

2

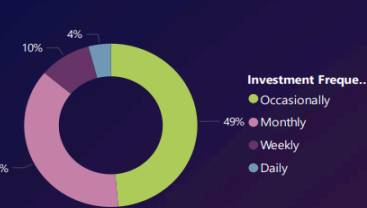
Profession-wise % Distribution



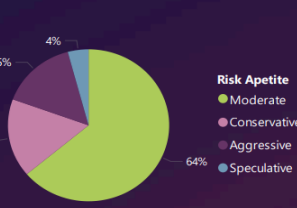
Investor Distribution %



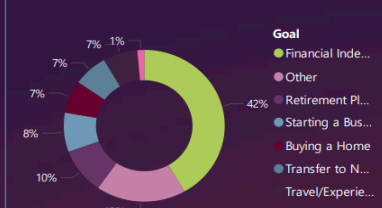
Investment Frequency-wise% Distribution



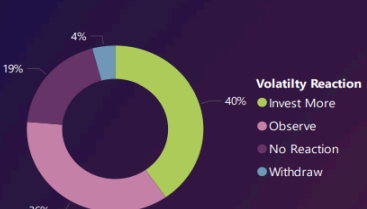
Risk Appetite-wise% Distribution



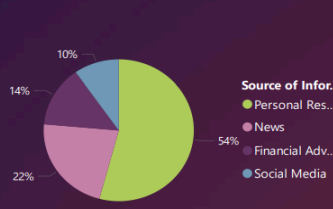
Goal-wise% Distribution



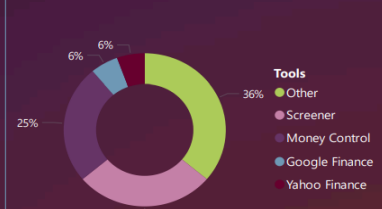
Volatility Reaction-wise% Distribution



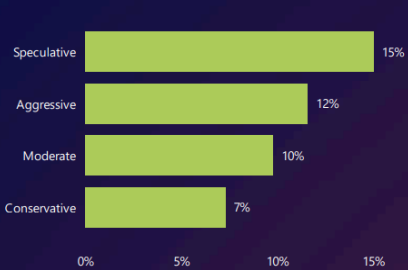
Source of Information-wise% Distribution



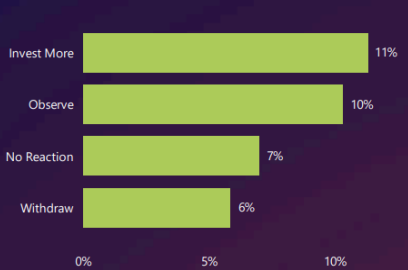
Tool-wise% Distribution



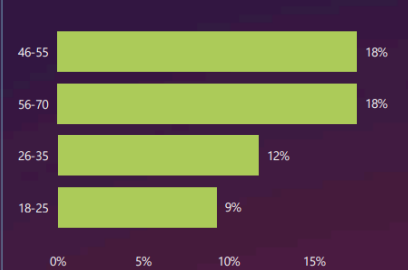
Average Return by Risk Appetite




Average Return by Volatility Reaction



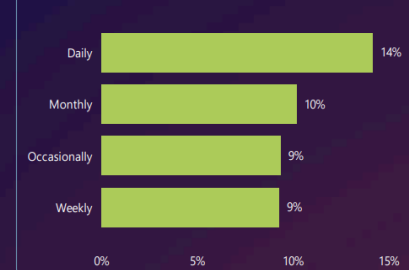
Average Return by Age



Average Return by Type of Investor



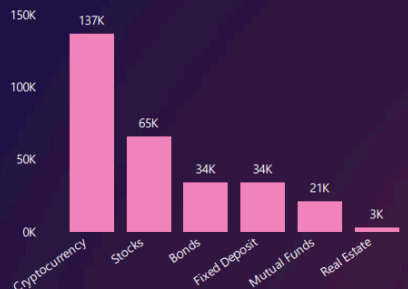
Average Return by Investment Frequency



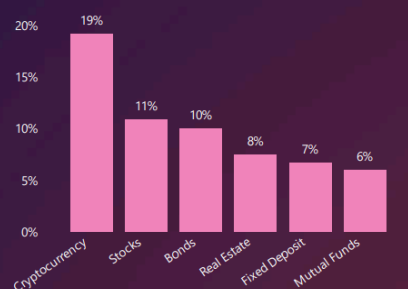
Average Return by Finance Literacy



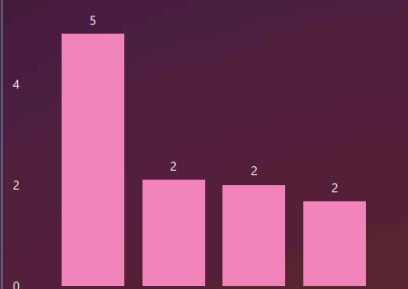
Average Portfolio Size by Asset



Average Return by Asset



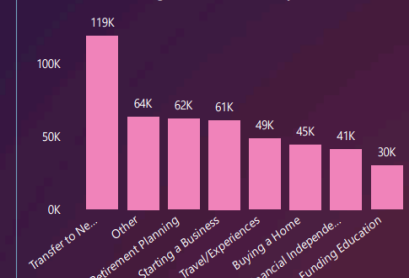
Average Holding (Yrs) by Age



Average Holding (Yrs) by Type of Investors



Average Portfolio Size by Goal



Average Return by Analysis

