



# PIZZA SALES REPORT

Jan/15 - Dec/15

Pizza Category

All

01-01-2015

31-12-2015



Home



Best/Worst Sellers

## BUSIEST DAYS AND TIME

### DAYS

Order are **higher** on weekends,  
Friday/Saturday evenings.

### MONTHLY

There are **maximum** orders from  
July and May

## Sales Performance

### CATEGORY

Classic Category contributes  
**maximum** to sales and total orders.

### SIZE

Large size pizza contributes to  
**maximum** sales.



817.86K

Total Revenue



38.31

Avg Order Value



49574

Total Pizza Sold



21350

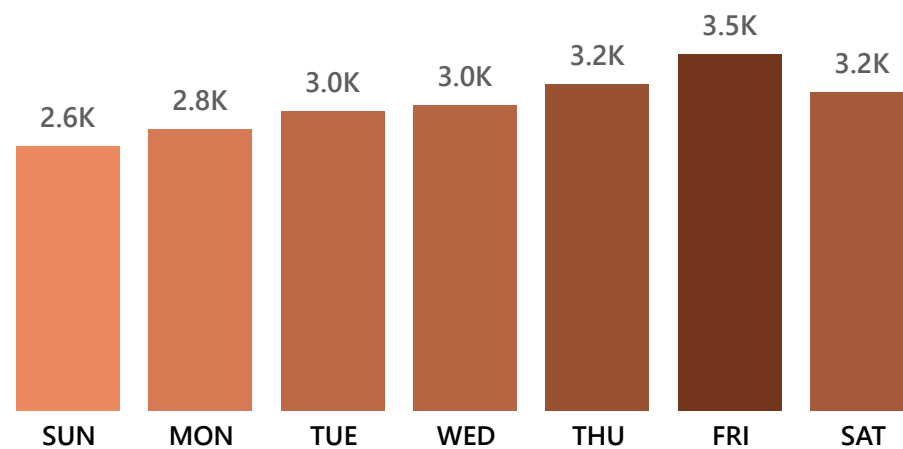
Total Orders



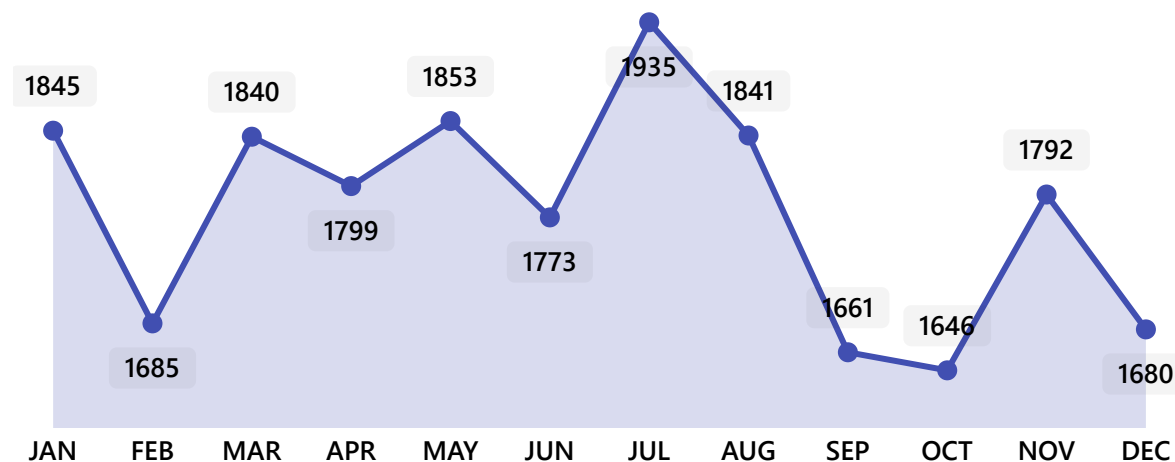
2.32

Avg pizza per order

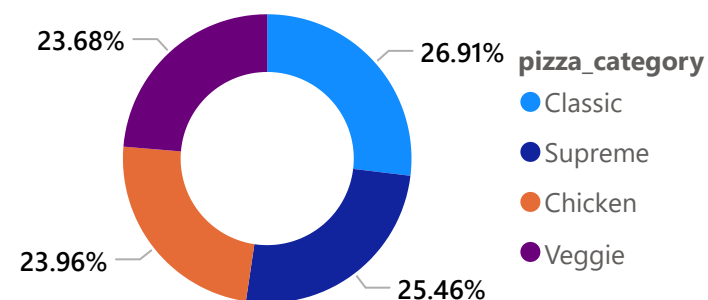
## Daily Trend for Total Orders



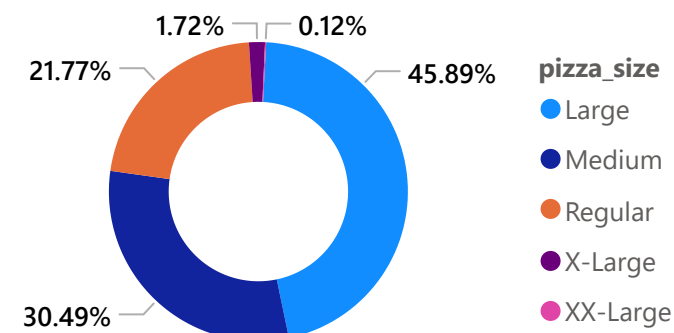
## Monthly Trend for Total Orders



## % of Sales by Pizza Category



## % of Sales by Pizza Size



## Total Pizza Sold by Pizza Category

