

session

Untitled query

Run

Save

Download

Share

Schedule

Open in

More

Query completed

```
1 WITH email_metrics AS ( --розрахунок основних метрик по емейлах, додала в AS account_cnt, щоб потім легше було зробити UNION
2
3 SELECT
4     DATE_ADD(s.date, INTERVAL es.sent_date DAY) AS date,
5     sp.country,
6     acc.send_interval,
7     acc.is_verified,
8     acc.is_unsubscribed,
```

Press Alt+F1 for Accessibility Options.

Query results

Save results

Open in

Job information

Results

Chart

JSON

Execution details

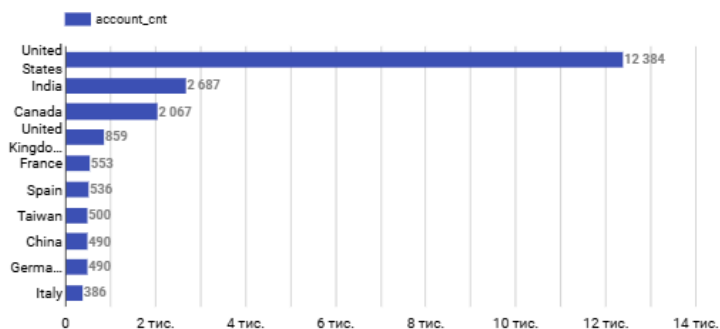
Execution graph

Row	date	country	send_interval	is_verified	is_unsubscribed	account_cnt	sent_msg	open_msg	visit_msg	total_country_accou	total_country_sent_c	rank_total_country_a	rank_total_country_s
1	2020-11-01	United States	1	0	0	29	20	3	0	12384	233503	2	1
2	2020-11-01	United States	1	1	0	65	36	14	1	12384	233503	2	1
3	2020-11-01	United States	1	0	1	4	0	0	0	12384	233503	2	1
4	2020-11-01	United States	1	1	1	13	5	5	1	12384	233503	2	1
5	2020-11-01	India	1	0	0	7	2	0	0	2687	51189	3	2
6	2020-11-01	India	1	1	0	9	4	2	1	2687	51189	3	2
7	2020-11-01	India	7	1	0	1	8	4	0	2687	51189	3	2
8	2020-11-01	India	1	1	1	5	0	0	0	2687	51189	3	2
9	2020-11-01	Canada	1	0	0	5	0	0	0	2067	37914	4	3
10	2020-11-01	Canada	1	1	0	8	6	3	0	2067	37914	4	3
11	2020-11-01	Canada	1	1	1	3	2	2	0	2067	37914	4	3

Results per page: 50 1 - 50 of 4553

# Email and Account Metrics

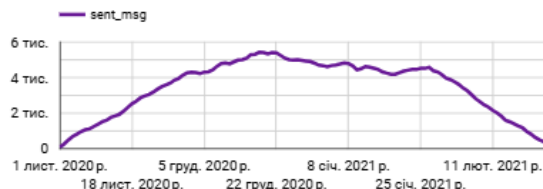
Number of accounts by country



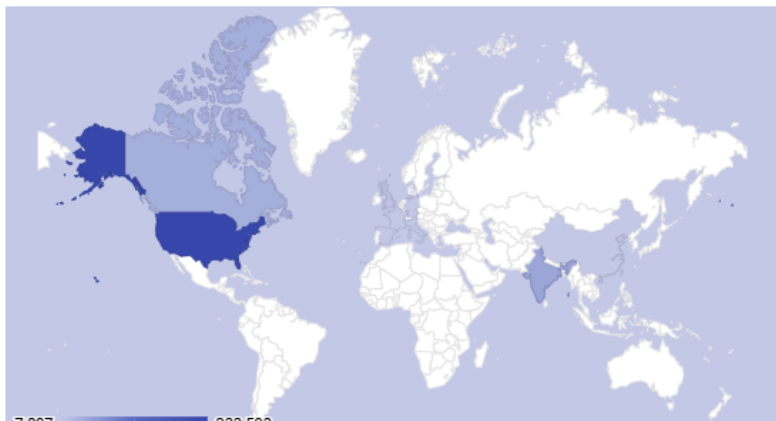
account\_cnt  
21 327

sent\_msg  
403 014

Dynamics of sent emails quantity



Total sent emails by country



country	Rank_sent...	Rank_account_cnt
1. United States	1	2
2. India	2	3
3. Canada	3	4
4. United Kingdom	4	5
5. China	5	9
6. France	6	6
7. Spain	7	7
8. Germany	8	9
9. Taiwan	9	8
10. Singapore	10	11

1 - 11 / 11

<https://lookerstudio.google.com/reporting/bf1f2fa1-f484-48a2-a922-4e7b600f736b>