



Total Notes

610,455



Annual Hours Saved

37.39K



Current Note Edit Time

2.07



Avg Recording Duration (min)

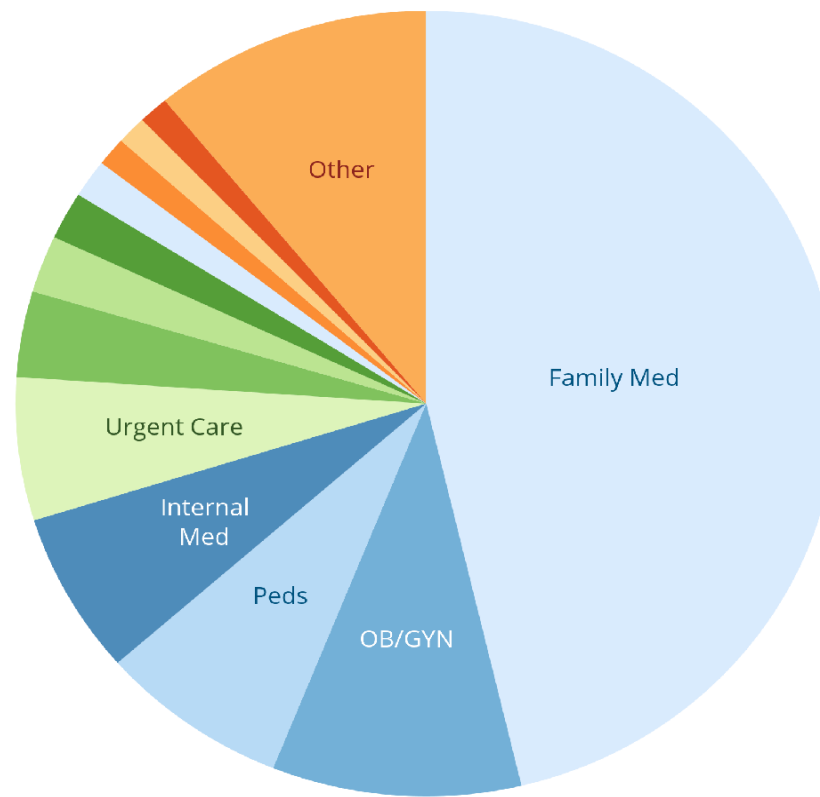
12.49



Time Savings/Note

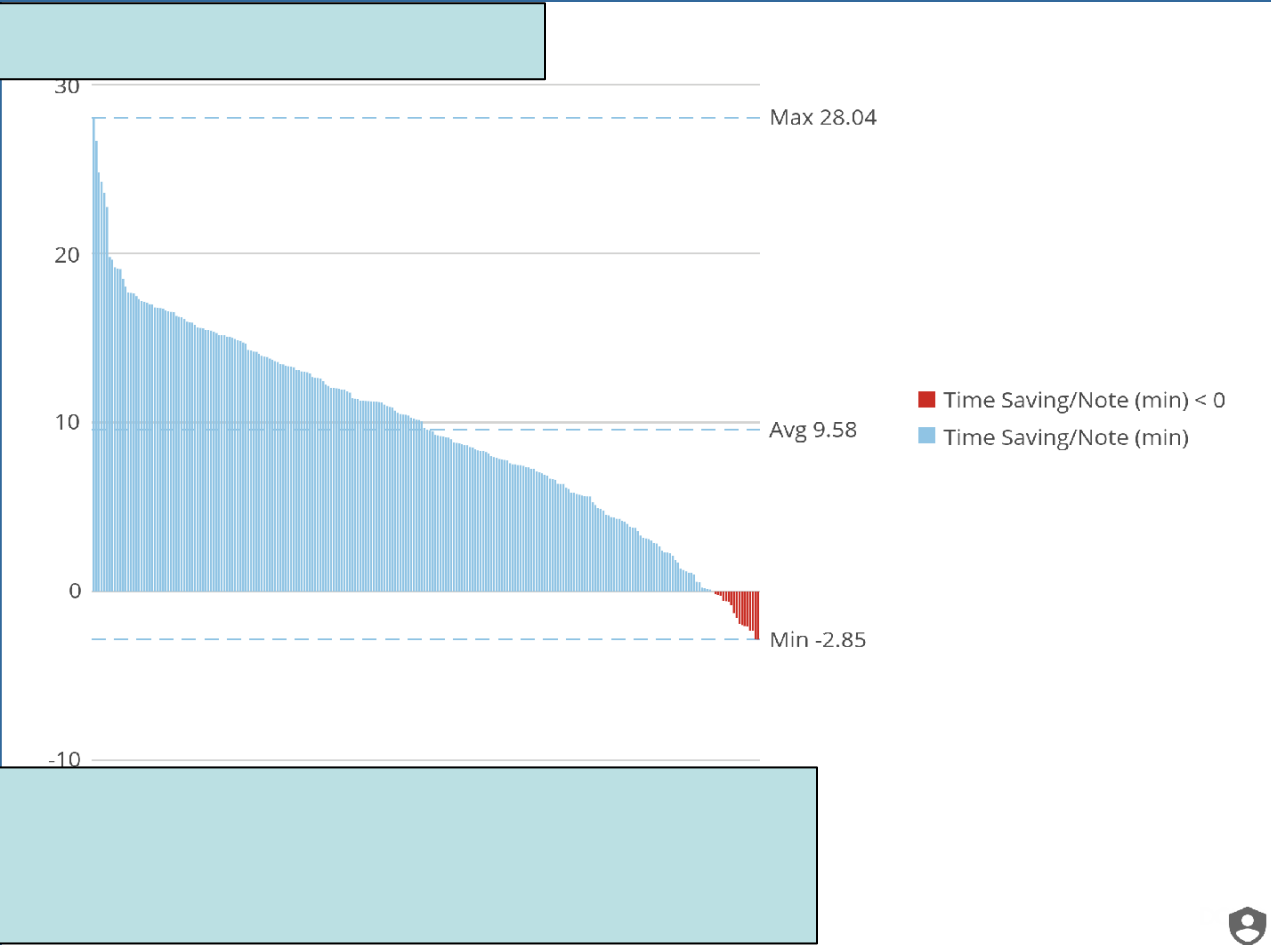
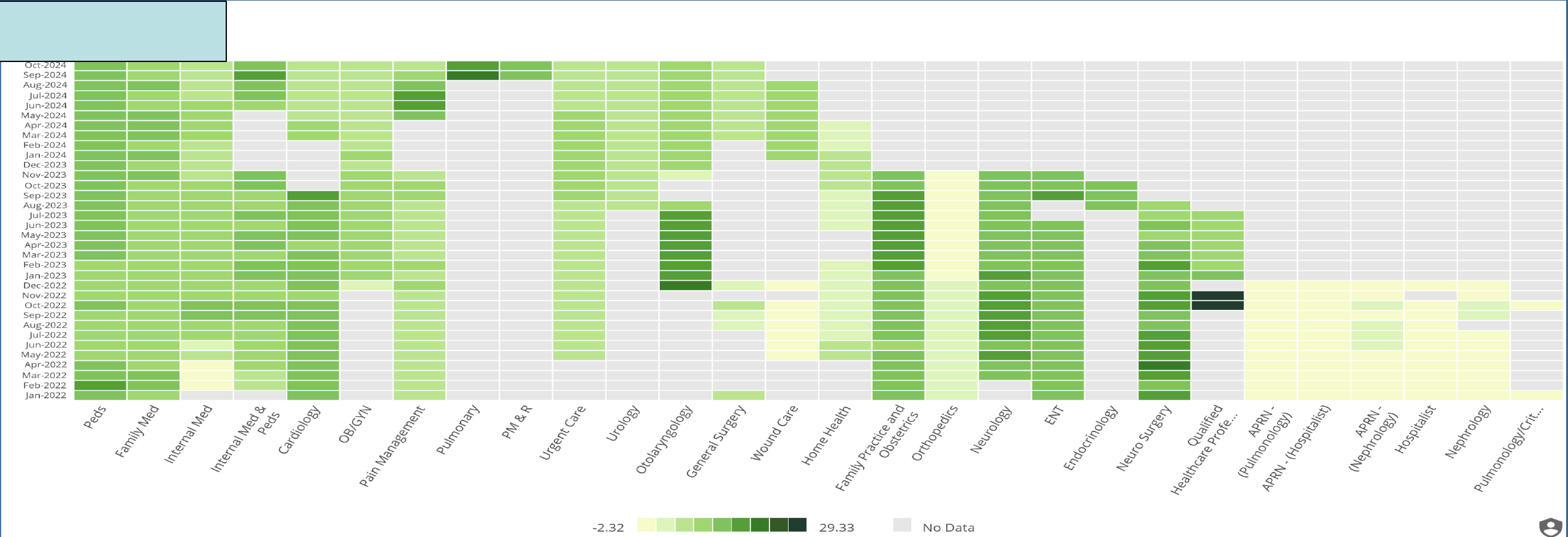
10.41



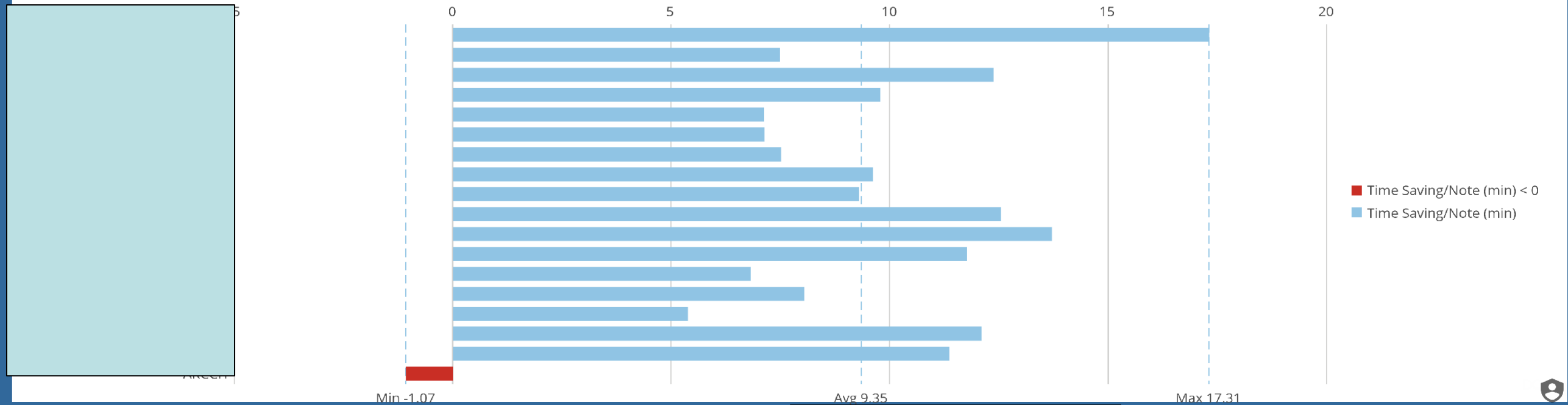


Family Med	46.27%
OB/GYN	9.8%
Peds	7.45%
Internal Med	6.67%
Urgent Care	5.88%
Pain Management	3.53%
Cardiology	2.35%
Neurology	1.96%
APRN - (Nephrology)	1.57%
Nephrology	1.18%
Orthopedics	1.18%
Wound Care	1.18%
Other	10.98%

Specialty Grouped							
APRN - (Hospitalist)	2.16	-0.84	651.92	-545.80	-9.10	-109.16	
APRN - (Nephrology)	3.93	0.93	36.58	33.85	0.56	6.77	
APRN - (Pulmonology)	0.99	-2.01	296.00	-594.77	-9.91	-118.95	
Cardiology	12.87	11.28	200.69	2,264.35	37.74	452.87	
Endocrinology	18.17	13.17	129.00	1,699.08	28.32	339.82	
ENT	14.90	13.90	243.81	3,388.60	56.48	677.72	
Family Med	13.35	11.36	9,446.15	107,308.17	1,788.47	21,461.63	
Family Practice and Obstetrics	15.77	14.45	225.61	3,258.95	54.32	651.79	
General Surgery	10.14	7.14	57.46	410.40	6.84	82.08	
Home Health	6.75	3.75	187.57	702.72	11.71	140.54	
Hospitalist	1.63	-1.37	117.45	-161.06	-2.68	-32.21	
Internal Med	11.08	8.64	923.03	7,971.59	132.86	1,594.32	
Internal Med & Peds	13.59	11.58	442.22	5,122.26	85.37	1,024.45	
Nephrology	3.78	0.78	18.00	14.08	0.23	2.89	



Time Savings Per Client



Provider Satisfaction

Provider	Client	Score	Count	Percentage
		4.00	51.00	82.32
		4.09	44.00	98.89
		3.00	34.50	18.60
		3.75	31.00	96.00
		4.36	23.50	64.38
		4.33	22.00	98.22
		4.00	18.00	93.30
		4.43	13.00	98.29
		4.33	10.25	99.30
		4.00	8.50	98.58

