



## Sales Report

Selecione a data

01/09/2013

01/12/2014



118,73M

Total de Vendas

1,13M

Unidades Vendidas

9,21M

Sum of Discounts


9,21M

Sum of Discounts

101,83M

Sum of COGS

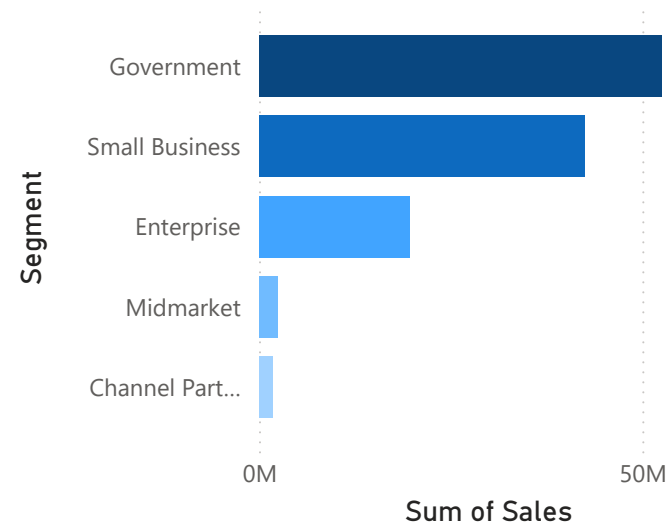
Sum of Sales by Mês



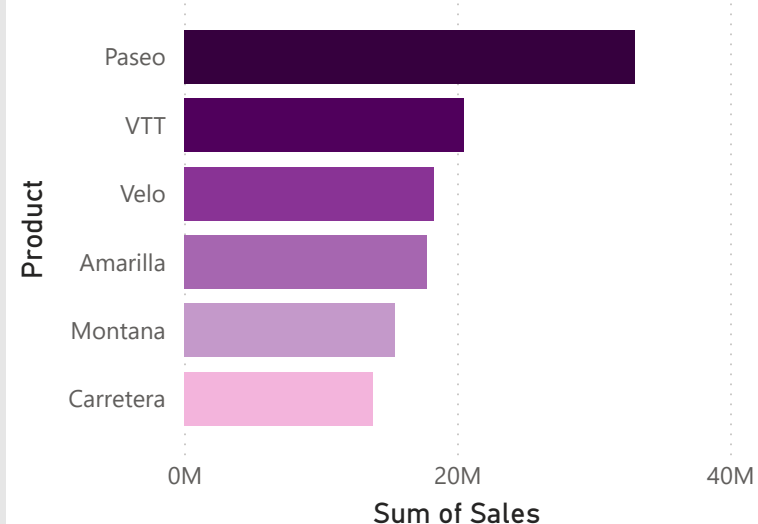
Sales x Segment

Bar

Donuts



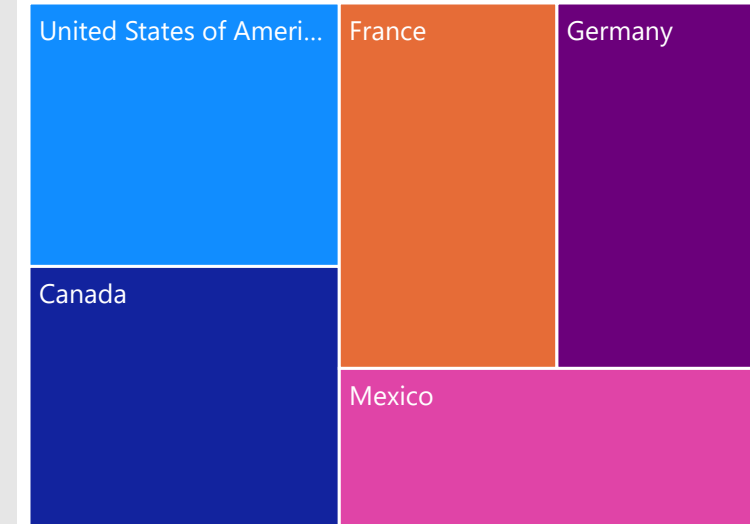
Sales x Product



Sales x Country

Treemap

Maps





## Report de Lucro Detalhado

2013

2014

Ano

Country

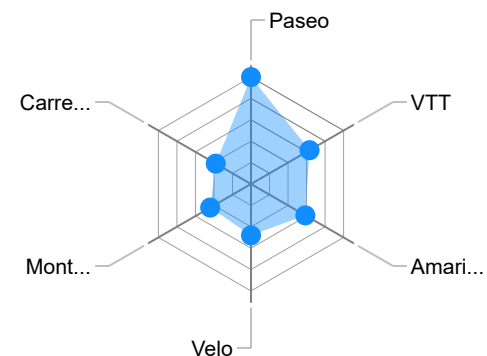
**Sum of Profit**  
16.893.702,26

2013  
3.878.464,51


2014  
13.015.237,75

### Sum of Profit by Product

Axis ● Sum of Profit



### Sum of Profit by Segment



### Sum of Profit by Trimestre

● Increase ● Decrease ● Total

