















BACK

# System settings

Common		
	No. of units	3
	Air flow config	1
	dP config	2
	Remote start	1
	Remote cleaning	1

Central Dust Collector - Separator		
	CDC Separator	1

Dedusting units		
	Outlet valve config	2
	IR detector	2
	DDU dust monitor	3
	Dust extract config	2
Central Dust Collector		
	Dust collect mode	2
	CDC dust monitor	2
	Dust extract config	3

