



# LazyOS



By:  
Romil Parhwal



# What is a Custom ROM and it's features?

---

- Custom Android OS for a phone based on Open Source Android by Google
- Enhances Performance
- Increases Battery Life
- Customization
- Root Access (Maybe)
- Latest Android and Security Patches for Android from Google
- Device optimizations (if any by maintainer)

# Complexity



# Why this project?



# Why did I end up doing it alone?



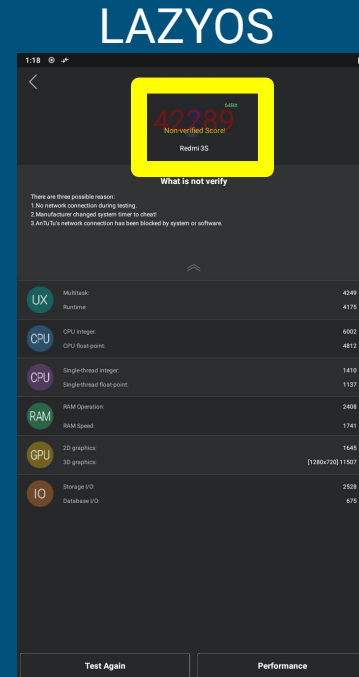
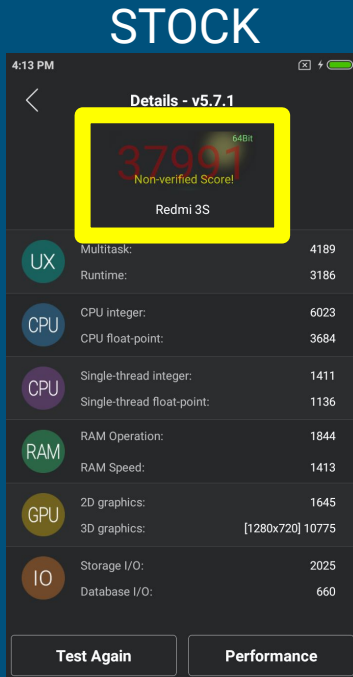
# Original Features of LazyOS

---

1. Performance improvement
2. Beautiful OOS Network Icons
3. Expandable Volume Bars (Not there in Stock Android - deprecated in Android 9 Pie)
4. Highly De-bloated
5. Included Google Applications within a single file and the ROM Source
6. Minimal Google Applications, no annoying google apps anymore like play music and stuff
7. Reduced System apps and included the minimum

# Performance Improvement - Mi 3S

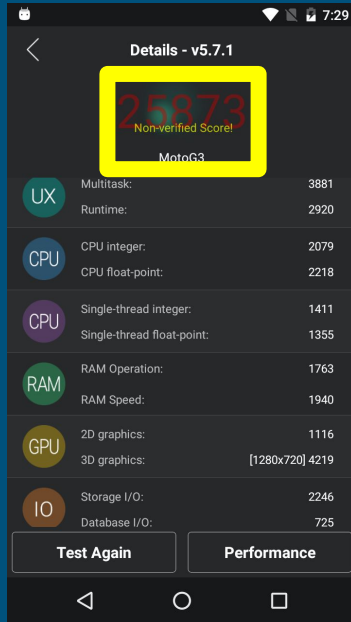
The more the score, the better the software (for the phone's hardware)



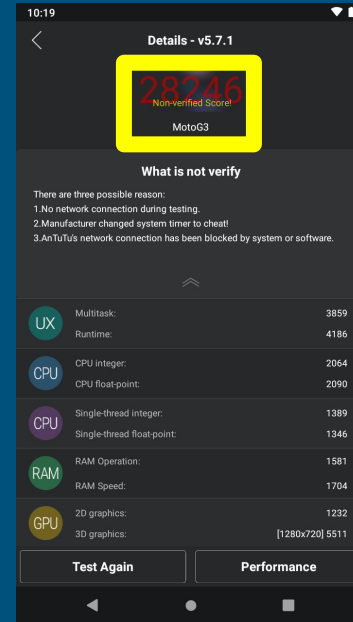
# Performance Improvement- Moto G3

The more the score, the better the software (for the phone's hardware)

## STOCK



## LAZYOS



# UI Enhancements #1 - Beautiful OOS

## Network Icon

STOCK NETWORK ICON



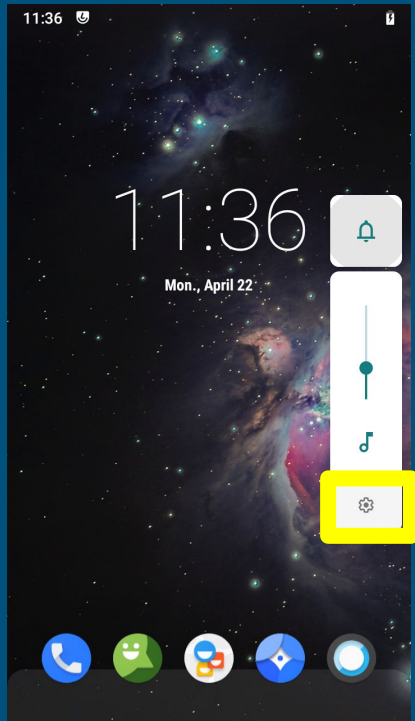
LAZY NETWORK ICONS (BOTH)



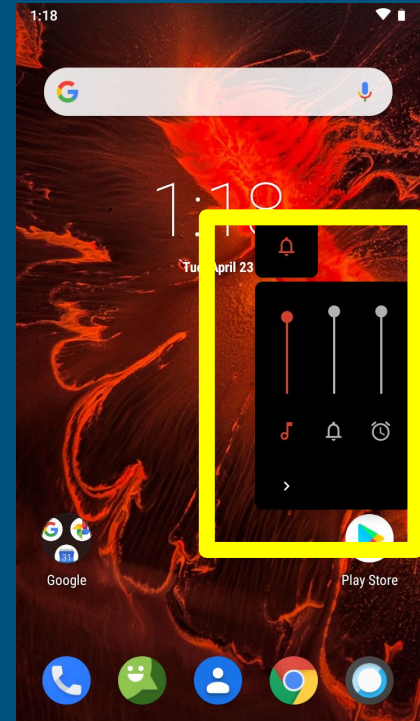
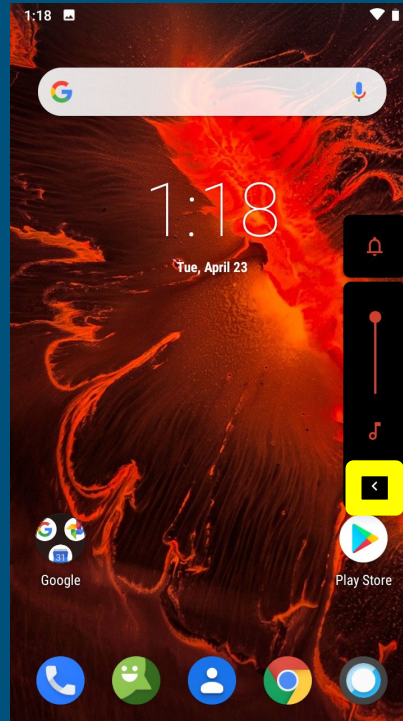


# UI Enhancements #2 - Expandable Volume Bar

Stock Android Pie



LAZY OS (Expandable)



# Minimal Size - Moto G3

---

Stock

Lazy

Stock	>1GB
Lineage	Not Available
Lazy	~600MB

# Minimal Size - Xiaomi 3S

---

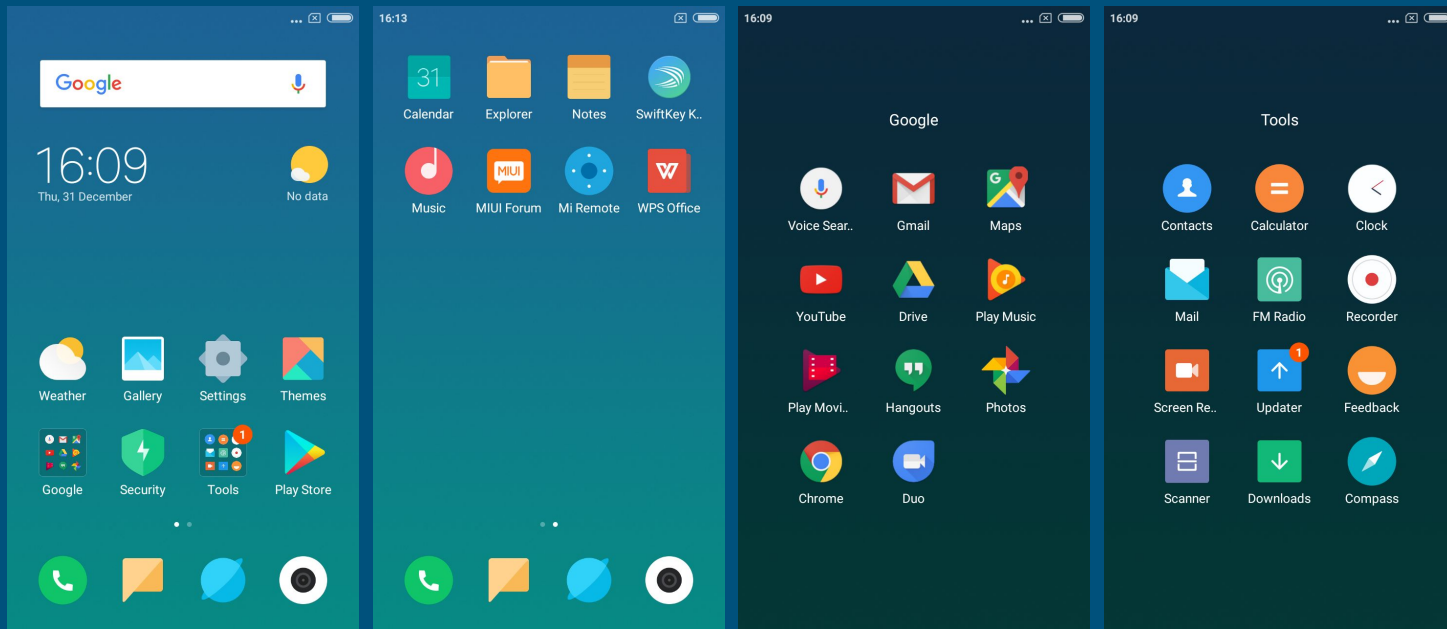
Stock

Lazy

Stock	~1.4GB
Lineage	Not Available
Lazy	~800 MB

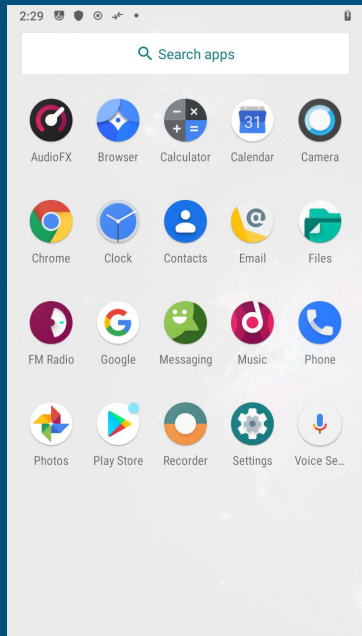
# Reduced Apps - Mi 3S

## Stock



# Reduced Apps - Mi 3S (continued)

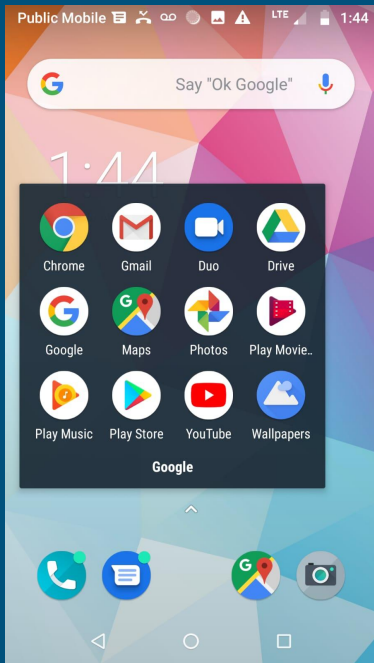
## LazyOS



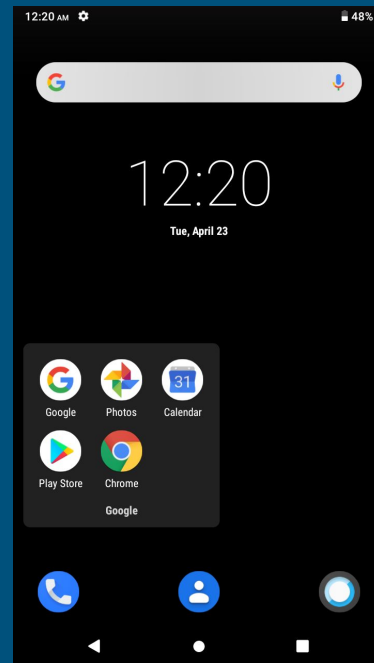
# Reduced Apps - Moto G3 (GAPPS ONLY)

---

## Stock



## LazyOS



# Android Version

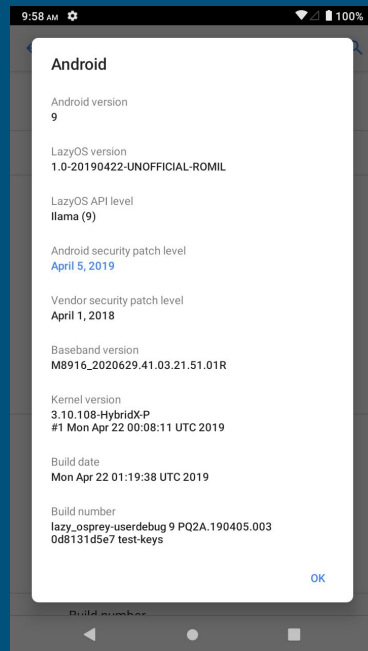
---

Stock :

Moto G3 - 6.0 Marshmallow

Xiaomi Mi 3S- 6.0 MarshMallow

LazyOS

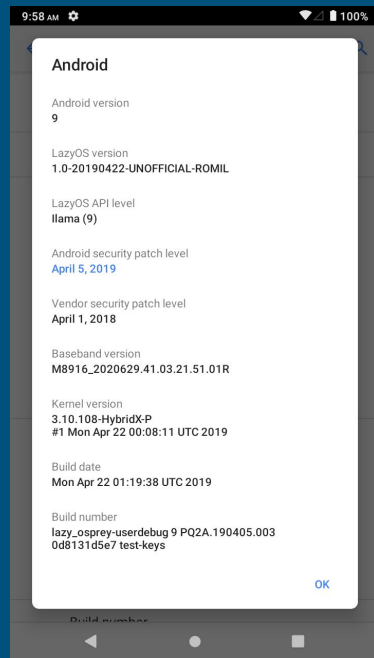


# More Frequent Software Updates

STOCK

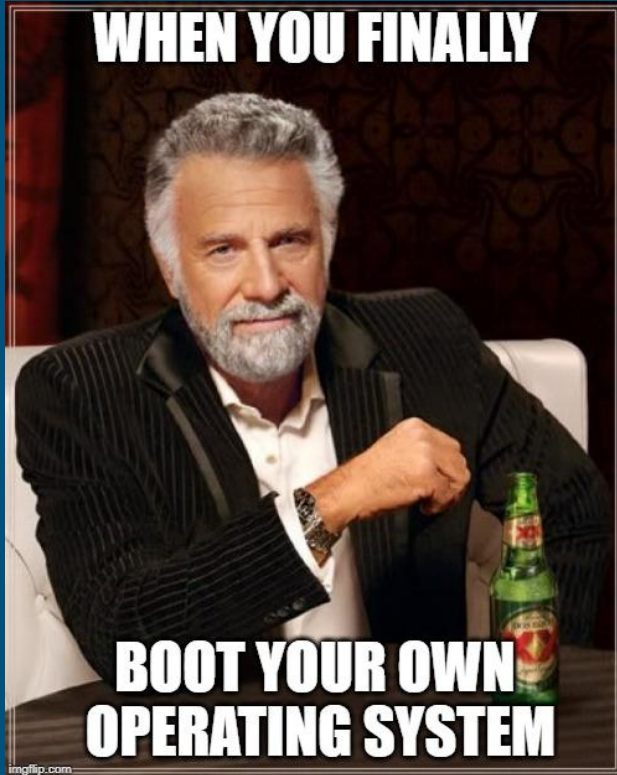
Somewhere in 2017 for both devices

LAZYOS





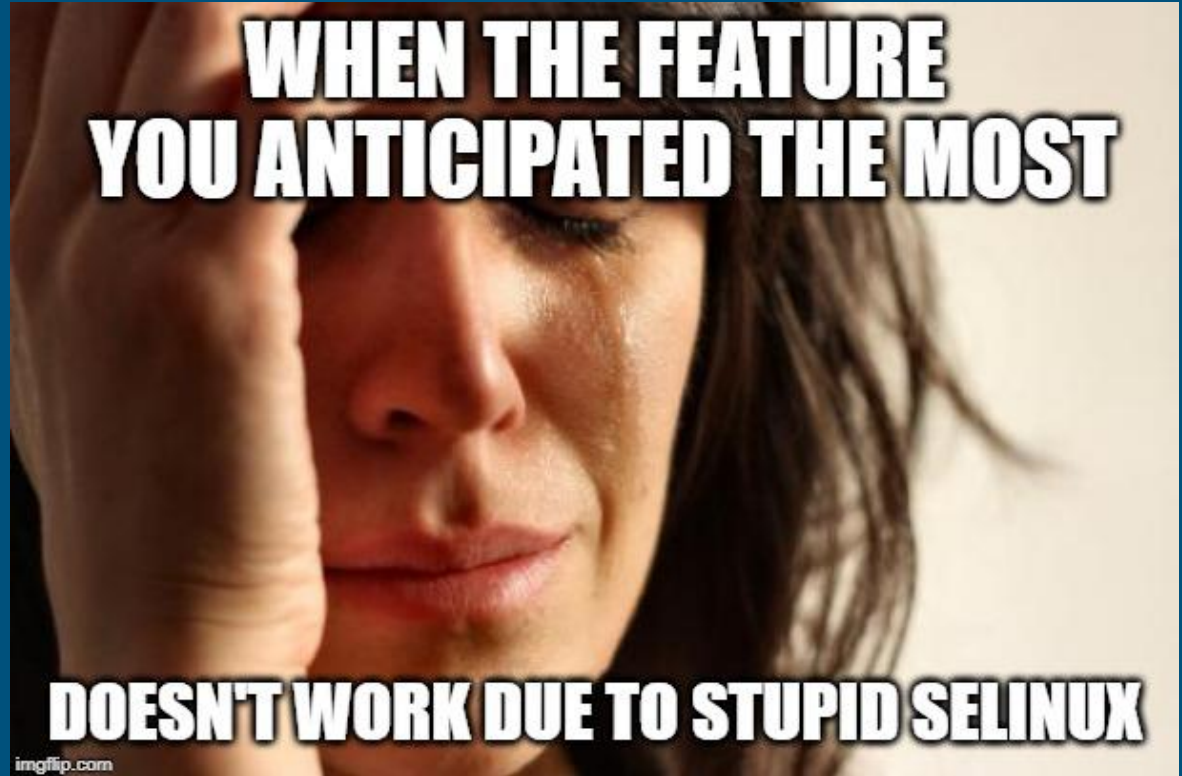
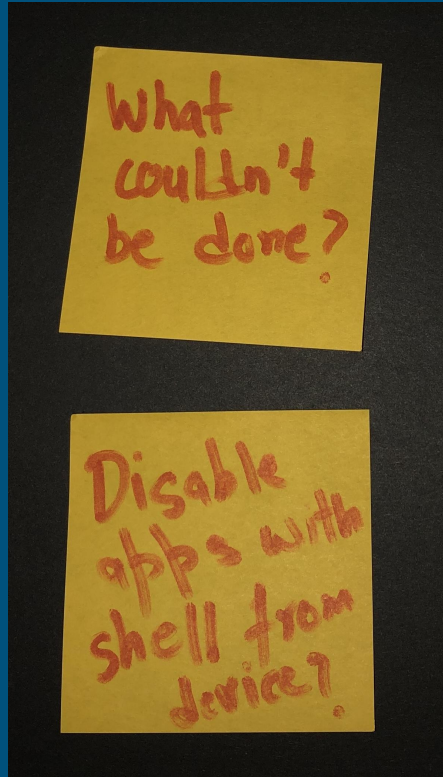
# How did it feel to have first iteration completed?



# Sprints

Sprint 1	Sprint 2	Sprint 3	Sprint 4	Sprint 5	Sprint 6	Sprint 7
Architect R&D: AndroidPorchtech	Rebrand LinagOS to Lazy OS CTRL + F CTRL + H	Rebrand Soong-Lazy (Build Tool)	Lazy OS Builds (Mi 3s) (v9 Pie)	Debloating of ROM	UI Component #1 Expandable Volume Bar	Lazy OS Builds (Moto G3)
R&D: Bash Scripting -v9 :QZ	Fix build error & find missing files	Fix Build Errors	Device Side Issues → Not applicable	Performance Increased → Tests included	UI Component #2 - OS style Network Icons	Test on Moto G3 - Performance
			Settings APP → Builds & works		Lazy OS Settings change Language → Lazy	Device Side Issues - Not my problem
						Presentation

# What was postponed/couldn't be done now?



Please begin with the questions

