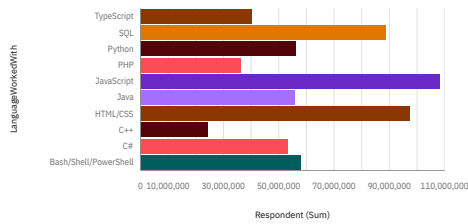
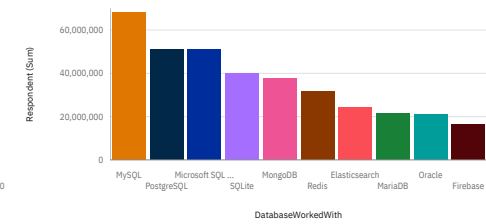


Current Technology Usage

Top 10 Language WorkedWith

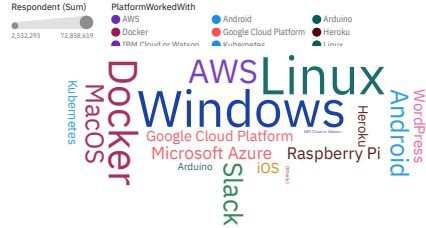


1 Top 10 DataBase Worked With

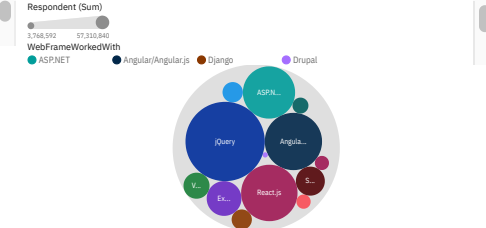


2

Platform Worked With

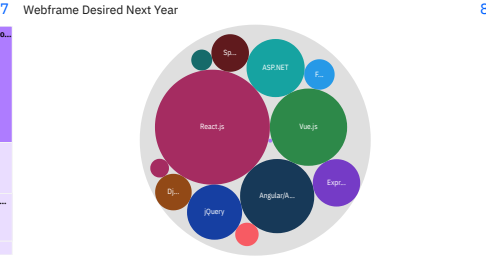
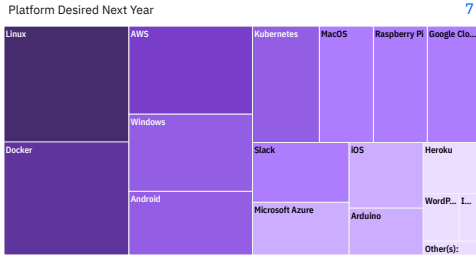
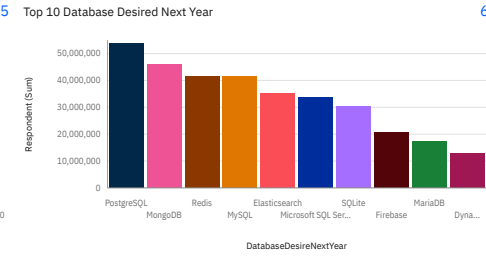
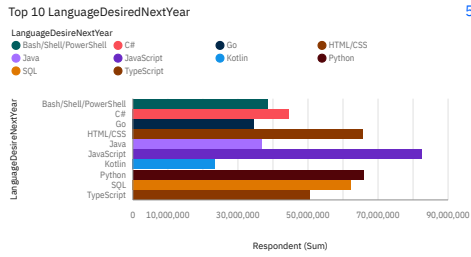


3 Web Frame Worked With



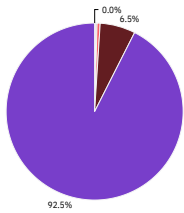
4

Future Technology Trend




Demographics

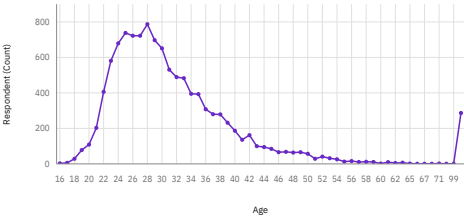
Respondent by Gender



9

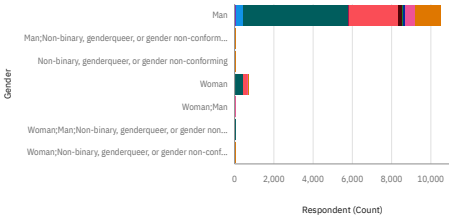


Respondent by Age



Respondent by Gender Classified by EdLevel

10



Filter(s) applied to the visualization(s):

Widget 1

LanguageWorkedWith Excludes: (no value)
Respondent Top 10

Widget 2

DatabaseWorkedWith Excludes: (no value)
Respondent Top 10

Widget 3

PlatformWorkedWith Excludes: (no value)

Widget 4

WebFrameWorkedWith Excludes: (no value)

Widget 5

LanguageDesireNextYear Excludes: (no value)
Respondent Top 10

Widget 6

DatabaseDesireNextYear Excludes: (no value)
Respondent Top 10

Widget 7

PlatformDesireNextYear Excludes: (no value)

Widget 8

WebFrameDesireNextYear Excludes: (no value)

Widget 9

Gender Excludes: (no value)

Widget 10

Gender Excludes: (no value)